

State of Missouri, enumerated by me on the Seventh day of July, 1870.

W. S. Huntington, Ass't Marshal.

YEAR ENDING JUNE 1, 1870.

Cotton. Bales (50 lbs.)	Wool. Lbs.	Peas and Beans. Bush.	POTATOES.		Orchard products. Dolls.	Wine. Gallons.	Produce of Market Gardens. Dolls.	DAIRY PRODUCTS.			SEED.			SUGAR.			BEES.		Forest products. Dolls.	Value of Home Manufactures. Dolls.	Value of animals slaughtered or sold for slaughter. Dolls.	TOTAL VALUE. Dolls.							
			Irish. Bush.	Sweet. Bush.				Butter. Lbs.	Cheese. Lbs.	Milk sold. Gallons.	Hay. Tons.	Clover. Bush.	Grass. Bush.	Hops. Lbs.	Henry. Tons.	Flax. Lbs.	Flax-seed. Bush.	Silk cocoons. Lbs.					Maple. Lbs.	Cane. Hhds. (1,000 lbs.)	Molasses. Gallons.	Wax. Lbs.	Honey. Lbs.		
25	26	27	28	29	30	31	32	33	34	35	36	37	38	39	40	41	42	43	44	45	46	47	48	49	50	51	52		
	40	✓	80		10			300			2														350	900	1		
2			50					150			1															140	1000	2	
3			40		200						5															200	700	3	
4	40	5	40					300																		300	800	4	
5	90	5	20		20			300			10															200	1000	5	
6	55	1	10		100			200			12														20	338	1000	6	
7	35		50		100			200			3															200	2000	7	
8	60				75			300			4															1000 1200	2000	8	
9			50		20			100 100			4															300	1200	9	
10	100		30		100			500			10														200	250	1500	10	
11			30		25 45			300			1															200	1200	11	
12	100		40		200			500			22															400	2000	12	
13	100		20		150			100			5															200	1000	13	
14			25		50			300																		150	800	14	
15			40		30			150																		100	700	15	
16	30		25					200			5				1 1/2											200	1000	16	
17	40		20					100			5				2 1/2											200	1400	17	
18	75		25					200			1				4											200	1000	18	
19	60		20					150							1											150	900	19	
20			40					100																		60	500	20	
21	70		20					300			5														25	300	900	21	
22	60		50		80			200			2				1 1/2											300	1000	22	
23	60		15		40			100			1															250	900	23	
24	60		20					300			5														25	300	1200	24	
25	30		25					200			1															200	1000	25	
26			20	10			100	100																		100	500	26	
27	200		100		10			400			4													500		300	1500	27	
28	100		100					200			7														40	300	1700	28	
29	30		20					100																		100	600	29	
30	30		20					200			1															200	800	30	
31	30		30					100			4															200	900	31	
32	12		25					200			2				1											50	150	800	32
33	15		60		60			200			1				1										40	50	200	1000	33
34			40					100																		100	800	34	
35	89		20		20			200			12														40	25	300	1800	35
36			40																								200	800	36
37			45 45		20			100																			100	700	37
38	150		100					500			30																1000	2500	38
39			100 100		40			100			10																400	1200	39
40	75		25					200																			300	1800	40
	1480	11	1535	10	1396		100	5300			195				12 1/2										170	400	125	10455	44900

* This will include only such cheese as is made upon the farm. Milk sent to cheese factories will be regarded as milk sold off the farm.



SCHEDULE 3.—Productions of Agriculture in Fishery River Township in the County of Delaware, in the

Post Office: Liberty Wis

Name of Agent, Owner, or Manager.	ACRES OF LAND.			PRESENT CASH VALUE.		Total amount of wages paid during the year, including value of board.	LIVE STOCK, JUNE 1, 1870.								PRODUCE DURING THE YEAR.									
	Improved.	UNIMPROVED.		Of farm.	Of farming implements and machinery.		Horses.	Mules and Asses.	Milch Cows.	Working Oxen.	Other Cattle.	Sheep.	Swine.	Value of all live stock.	WHEAT.		Rye.	Indian Corn.	Oats.	Barley.	Buckwheat.	Rice.	Tobacco.	
		No.	Wood-land.												Other unimproved.	Dolls.								Dolls.
1	2	3	4	5	6	7	8	9	10	11	12	13	14	15	16	17	18	19	20	21	22	23	24	
1 <u>Finley Anthony</u>	40			2000	1000		3	5	2			20	800		30		1000	1000						
2 <u>Warren James</u>	48			2000	1000		2	3	2				600		60		1800						500	
3 <u>McCluckie John</u>	200			1000	1000		6	3	5	40	40	1600		100			1000	1000						
4 <u>McLain Pastor</u>	80			1500	1000			1	2	10	12	12	500		40		700	400						
5 <u>Nutall Perry</u>	40			2000	1000		2	1	2		2	100	20	800		100		1000	1000					
6 <u>Wright Franklin</u>	40			2000	1000		2		2		2	8	12	700		50		900	800				500	
7 <u>Conroy Daniel</u>	40			2000	1000		2		2		4	12	15	800		100		800	1000					
8 <u>Woods Franklin</u>	80			4000	1000		5		3		6	20	15	1200		40		900					500	
9 <u>Willing Abraham</u>	80			4000	1000		3		2		6	25	10	900		100		1000						
10 <u>Hutton Jacob</u>	165			8000	1000		7		4		4	35	30	1500		100		1400	2500					
11 <u>Stony Wm</u>	80			4000	1000		2		5		5	7	15	700		100		1000	1000					
12 <u>Baldwin Rufus</u>	43			2000	1000		2		2		5		20	500				1200						
13 <u>Elston Wm</u>	80			4000	1000		2	2	1		2		10	600		125		1200						
14 <u>Poo Anderson</u>	40			2000	1000		2	1	2		2		6	400				800	1000					
15 <u>Northrup Wm</u>	75			3000	1000		6	4	2	2	2		25	1400		100		1500	1000					
16 <u>Northrup Christina</u>	15			300	50		1							50				600						
17 <u>Northrup Frank W</u>	20			1000	250		1	1	2				8	200				800						
18 <u>Larkin Wm</u>	40			2000	250		1		1		1		2	200				800						
19 <u>Stutt Wm</u>	120			4000	50		2		2				5	400		100		1000	1000					
20 <u>Wenters Rowen</u>	24			1000	50		1	1	1	2	1		18	400				800						
21 <u>Wright Haywood</u>	40			2000	50		4		1		1	8	8	600		100		1000	1000					
22 <u>Huston Francis W</u>	40			2000	1000		2		2		1	11	8	600		44		1000						
23 <u>Smith David</u>	40			2000	1000		3	2	5		7	14	10	1000		400		500						
24 <u>Wenters Willbur</u>	80			3200	50		1		1		1		5	200		50		800	900					
25 <u>Wenters Saml W</u>	20			600	50		2		1				5	500		50		700	50					
26 <u>Best Edward D</u>	509			35000	200		14	10	8		25	50	80	2800		145		700						
27 <u>Adams Ulysses</u>	50			2000	800		2		2		4		20	500		230		1100	750					
28 <u>Hancock Lewis</u>	35			1000	50		1	1	1		2	8	17	700		80		1000	700					
29 <u>Wenters Solomon</u>	60			2400	50		3		1		4	5	37	800		80		2000	2000					
30 <u>Johnson Edwin R</u>	20			800	1000				2					200		40		700	1000				50	
31 <u>Smithing Samuel</u>	30			1200	1000		2		1		2	5	45	800		100		1000	500					
32 <u>Wenters Jas F</u>	80			3200	1000		1	1	1		2	10	18	500		40		600						
33 <u>Frampton David</u>	100			4000	1000		4		2		2		18	700				700	500					
34 <u>George Thomas</u>	40			1600	1000		2		2		2		10	600		20		600	800					
35 <u>Adams George</u>	26			850	50		2		1		1		7	300		100		1000	600					
36 <u>Berry Wm T</u>	100			5000	1000		4		5	2	4	24	16	1200				1500						
37 <u>Wenters Wm B</u>	155			7000	1000		7		5		5	40	25	1200		100		1200	1000					
38 <u>Johnson Lewis</u>	40			1600	50		2		1	2			4	400				1000						
39 <u>Languefette Geo B</u>	40			1600	750		1	1	1	2	1		25	500				700						
40 <u>Francis Henry</u>	40			1600	50		1		1		1		12	400		100		1000						
	2535			129450	33215		112	19	45	10	124	452	640	28550		2524		36400	2135					1550

State of Missouri, enumerated by me on the 30th day of August, 1870.

J. S. Huntington, Ass't Marshal.

YEAR ENDING JUNE 1, 1870.

1	2	3	POTATOES.		Orchard products.	Wine.	Produce of Market Gardens.	DAIRY PRODUCTS.			SEED.			SUGAR.					BEES.		Forest products.	Value of Home Manufactures.	Value of animals slaughtered or sold for slaughter.	TOTAL VALUE.				
			Butter.	Cheese.*				Milk sold.	Hay.	Clover.	Grass.	Hops.	Hemp.	Flax.	Flax-seed.	Silk cocoons.	Maple.	Cane.	Molasses.	Wax.					Honey.			
																										Bales (50 lbs.)	Lbs.	Bush.
25	26	27	28	29	30	31	32	33	34	35	36	37	38	39	40	41	42	43	44	45	46	47	48	49	50	51	52	
		5	20					200																		200	800	
			20					300																			200	1500
	100		50		100			300																			300	1400
	50		10					200																			150	700
	400		20					200																			400	1200
	30		20					200																			200	1000
	45		20					200																			200	800
	75		25		50			300																			300	1200
	100		30		50			200																			200	900
	100		40		100			400																			400	1800
	27		20		20			500																			300	1200
			10		20			200																			200	800
								100																			200	700
			10					200																			100	600
			20					200																			100	700
			15																								50	500
			10					200																			50	500
			10					100																			50	500
			30					200																			200	900
			40					100																			100	700
	30		20					100																			200	900
	40		80					200																			200	800
	50		50					300																			200	900
			10		20			100																			200	900
			30					100																			100	600
	300		15		200			300																			1200	1800
			20		50			200																			200	700
	30		10		30			100																			200	900
	20		15		20			100																			200	1000
			20					100																			100	700
	12		20					100																			150	800
	40		30					100																			200	900
			10		50			200																			300	1200
			40					200																			100	700
			20					100																			200	1000
	100		25		50			300		5				2													200	1200
	100		30		100			300																			300	1800
			20					100																			200	900
			15					100						5/12													200	900
			10					100																			100	700
	1469	5	910		860			4400		5				5/12													860	31100

* This will include only such cheese as is made upon the farm. Milk sent to cheese factories will be regarded as milk sold off the farm.

State of Missouri, enumerated by me on the 31st day of August, 1870.

Jas. Huntington, Ass't Marshal.

YEAR ENDING JUNE 1, 1870.

Cotton.	Wool.	Peas and Beans.	POTATOES.		Orchard products.	Wine.	Produce of Market Gardens.	DAIRY PRODUCTS.			SEED.			Hops.	Hemp.	Flax.	Flax-seed.	Silk cocoons.	SUGAR.		Molasses.	BEES.		Forest products.	Value of Home Manufactures.	Value of animals slaughtered or sold for slaughter.	Estimated value of all farm produce, all farm manufactures, and all other terms and additions to stock.	
			Irish.	Sweet.				Butter.	Cheese.*	Milk sold.	Hay.	Clover.	Grass.						Maple.	Cane.		Wax.	Honey.					
																												Bales (150 lbs.)
25	26	27	28	29	30	31	32	33	34	35	36	37	38	39	40	41	42	43	44	45	46	47	48	49	50	51	52	
	10		100		100			400																		300	1200	
	20		50		20			300							100												200	1300
			20		40			100																			200	1100
			10					200																			100	700
			30					100																			200	1200
			15					100							50												100	1400
			20					200																			200	1000
			20					100																			100	700
			40					100																			100	800
	35		10					100																			100	900
			20		100			200																			300	1200
	60		20					200																			200	1200
	40		5		50			200																			300	1500
	40		10					200																			100	900
			15					100																			100	700
			10					200																			300	1800
	40		20					100																			200	1000
			20					100																			100	700
	100		8					300																			300	1500
			15					100																			100	600
	50		25					300			20				1												200	1200
	60		20					400																			300	1000
			30					100																			100	900
			40					100																			100	700
			40					100																			200	1000
			10					100																			100	600
	50		20					100																			200	800
	30		15					100																			100	700
	8		5					200																			300	1200
			10					100																			100	700
			30					100																			100	900
			60					100																			200	900
	30		20					100							7												200	1800
			10		100			300																			400	1500
			10		50										4												300	1300
			20		100			400			5																500	2000
			15					100			5																100	800
			10					300																			500	1200
	40		20					100																			200	1000
	25		40		100			300																			600	1900
	630		915		660			6600			12				18 1/2												5200	44000

* This will include only such cheese as is made upon the farm. Milk sent to cheese factories will be regarded as milk sold off the farm.



SCHEDULE 3.—Productions of Agriculture in Liberty River Township, in the County of Delaware, in the
 Post Office: Liberty Wis

Name of Agent, Owner, or Manager.	ACRES OF LAND.			PRESENT CASH VALUE.		Total amount of wages paid during the year, including value of board.	LIVE STOCK, JUNE 1, 1870.								PRODUCE DURING THE YEAR.											
	Improved.	UNIMPROVED.		Of farm.	Of farming implements and machinery.		Horses.	Mules and Asses.	Milk Cows.	Working Oxen.	Other Cattle.	Sheep.	Swine.	Value of ALL live stock.	WHEAT.				Barley.	Buckwheat.	Rice.	Tobacco.				
		Wood-land.	Other unimproved.												Dolls.	Dolls.	Spring.	Winter.					Rye.	Indian Corn.	Oats.	
		No.	No.												Dolls.	Dolls.	Bush.	Bush.					Bush.	Bush.	Bush.	Bush.
1	2	3	4	5	6	7	8	9	10	11	12	13	14	15	16	17	18	19	20	21	22	23	24			
Letourneau Jacob	130			5000	100		8	1	1	3		40	1200		170		700	100								
Letourneau Wm R	36			1500	100		4		1	2	11	10	700		67		1100									
Hatchers Wm	80			3500	100		7		2	7	20	30	1300		100		1200									
Letourneau Geo B	150			6000	100		9		4	7		80	2000		350		1500	60								
Letourneau Peter	30			1500	50		1		1	2		8	300		100		300	50								
Barnes Garhamah	40			1600	100		2		2	2		10	500		100		600									
Osgu Elizabeth	50			2000	100		1		2	4		12	300		100		600									
Harris Marion	50			2000	50		1	2	2	2		10	500		100		600									
Osgu Philip	40			1600	100		2		2	5		30	700		150		500	100								
Walker John M	160			7000	100		2		2	7	8	20	700		37		600	200								
Elitzes Leodilia	190			8000	100		8		2	8	12	30	2000		150		1000	200								
Moore John	50			2000	100		3		1			6	700		75		700									
Spears John	24			1000	100		1	1	4			20	400		100		700	100								
Moore Mor ton	320			15000	200		8	6	2	8	50	80	3000		140		2000									
Willow Anderson	60			2400	100		1		4			10	1	200			400	30								
Scott Charles	220			10000	200		10		1	4	7	50	30	2000		400		1000	100							
Ball Robert	40			1600	100		2		1	1		8	300		90		900									
Ball Matilda	160			6000	50		2		2			6	250				1100	100								
Fidd Melvin	120			6000	100		8		1	2	12	12	1000		70		1800	200								
King Mary A	120			6000	100		3		1	2		20	350				1500	100								
Earley Pascal	80			4000	100			2	3	1		14	350		37		1500	50								
Letourneau William	80			4000	100		3		2	6	20	20	900		100		700	100								
Soble Lois	240			10000	100		3	5	1	11	7	35	1200		30		2000	100								
Mahony Samuel	40			1600	500		2		2	1		15	400		100		1000	100								
Kill Thos J	80			4000	100		8		2	5	20	70	2200		150		1500	150								
Jackson Eli	20			1000	100		2		2	2		5	500			100	500	100								
Osborn Henry	40			2000	100		3		2	1	10	14	700		100		700	100								
Shelton J W	30			1500	100		4	1	3	1		14	900		80		700									
Letourneau Elizabeth	250			12000	200		10	6	4	50	6	50	4000		600		2500	500								
Letourneau Andrew	250			12000	200		10	6	4	50	6	50	4000		600		2500	500								
King John S	200			10000	200		9		3	8	9	60	3000		500		2500	600								
Letourneau John	160			8000	150		2	1	4	3		30	1200		300		1500	500								
Trick Richard	211			10000	200		9		5	2	16	50	1900		340		2000	200								
Ball Geo W	172			9000	100		9	5	1	10	32	50	2000		300		1500	50								
Muellers William	160			8000	150		1		2	2	1	10	400		100		700									
Letourneau Joseph	12			7000	150		2	1	5	5	3	12	1400		60		500	100								
Letourneau James	160			8000	200		8		1	10	2	100	3000		100		1500	50								
Holt John W	40			3000	100		3		3	3		20	700		100		1500	100								
George W W	40			4000	200		2		2	6		20	1200		100		600	50								
Keller George	74			3500	100		2		2	2		2	600		50		500	50								
				21500	5200		72	35	89	6	24	331	1116	4800		6057	100	46900	4830							

State of Missouri, enumerated by me on the 6th day of Sept, 1870.

Jas Huntington, Ass't Marshal.

YEAR ENDING JUNE 1, 1870.

1	2	3	POTATOES.		Orchard products.	Wine.	Produce of Market Gardens.	DAIRY PRODUCTS.			Hay.	SEED.		Hops.	Hemp.	Flax.	Flax-seed.	Silk cocoons.	SUGAR.			BEES.		Forest products.	Value of Home Manufactures.	Value of animals slaughtered or sold for slaughter.	TOTAL VALUE.			
			Irish.	Sweet.				Butter.	Cheese.*	Milk sold.		Clover.	Grass.						Maple.	Cane.	Molasses.	Wax.	Honey.					Dolls.	Dolls.	
25	26	27	28	29	30	31	32	33	34	35	36	37	38	39	40	41	42	43	44	45	46	47	48	49	50	51	52			
			20		100			100			6															500	1500	1		
	40		20		20			100																			200	700	2	
	75		200		20			200																			200	700	3	
			30		100			300			5																300	800	4	
			40		40			100			2																200	700	5	
			50		25			200			3																300	1200	6	
			40					100																			200	1000	7	
			30		25			200			4																300	900	8	
			20		60			200			2																400	1200	9	
	30		10		70			200			3																200	800	10	
	40		10		100			200			6																300	900	11	
	20		10		20			100			5																300	1200	12	
	200		15		60			300			2																200	600	13	
	400		15		100			200			8																500	1200	14	
	200		25		100			400			7																300	1200	15	
			30		140			100			3																700	1200	16	
			35		160			100			5																100	600	17	
			40		200			200			10																300	900	18	
	40		45		100			100			9			3													500	1000	19	
			45		75			100			4			4													300	800	20	
			50		200			300																			200	700	21	
	100		50		20			200																			100	700	22	
	15		50		200			100			10																600	1200	23	
			40		20			200			2																200	600	24	
	80		30		60			200			7																400	1000	25	
			35		20			200			2																200	800	26	
	40		25		30			200																			400	1200	27	
			15		20			300																			300	900	28	
	35		20		150			300			20																1200	2000	29	
	25		10		150			300			20																1200	2000	30	
	35		15		200			300			20																1000	2000	31	
			10		60			400			20																900	1500	32	
	50		25		20			300			20																1000	2000	33	
	100		40		70			100			10				3/4												900	1800	34	
			60		60			200			8																1000	2000	35	
	10		30		40			500			6																100	700	36	
	100		20		200			100			5				7												1200	1800	37	
			20		20			200			3																300	1000	38	
			10		40			200			2																300	1100	39	
			60		60			200			4																200	900	40	
	1625		1165		3115			8500			243																		18000	45000

* This will include only such cheese as is made upon the farm. Milk sent to cheese factories will be regarded as milk sold off the farm.

State of Missouri, enumerated by me on the 6th day of Sept, 1870.

Jas. Huntington, Ass't Marshal.

YEAR ENDING JUNE 1, 1870.

	Cotton. Bales (50 lbs.)	Wool. Lbs.	Peas and Beans. Bush.	POTATOES.		Orchard products. Dolls.	Wine. Gallons.	Produce of Market Gardens. Dolls.	DAIRY PRODUCTS.			SEED.			SUGAR.					BEES.			Value of animals slaughtered or sold for slaughter.	TOTAL VALUE. Dolls.							
				Irish. Bush.	Sweet. Bush.				Butter. Lbs.	Cheese.* Lbs.	Milk sold. Gallons.	Hay. Tons.	Clover. Bush.	Grass. Bush.	Hops. Lbs.	Hemp. Tons.	Flax. Lbs.	Flax-seed. Bush.	Silk cocoons. Lbs.	Maple. Lbs.	Cane. Hhds. (1,000 lbs.)	Molasses. Gallons.			Wax. Lbs.	Honey. Lbs.	Forest products. Dolls.	Value of Home Manufactures. Dolls.			
	25	26	27	28	29	30	31	32	33	34	35	36	37	38	39	40	41	42	43	44	45	46	47	48	49	50	51	52			
1				20	20				100						4													200	1200	1	
2				30	60							2																150	600	2	
3		40		15	100				300			2			2													200	1000	3	
4				25	20				100			1												20				400	800	4	
5				10					100			1																600	1000	5	
6				15					100						1													300	500	6	
7				40					200																			500	700	7	
8				30	100				100			6																400	900	8	
9				10	20				100																			800	1200	9	
10				20					100																			700	1000	10	
11				10	20				300			5																800	1200	11	
12				40	25				400																			200	700	12	
13				60	40				200																			150	600	13	
14				20	100				300			3												300				300	1300	14	
15				20					300																			200	600	15	
16				30					600																			300	700	16	
17				30	100				400			10																800	1400	17	
18				10					100																			150	700	18	
19				10					200																			200	900	19	
20		60		15	200				400			10												300				900	1500	20	
21		60		15	100				200			7																700	1500	21	
22		200		10					400			9																800	1400	22	
23				10	100				100			5																300	1000	23	
24				20	100				100			8																200	700	24	
25				20	60				100			6																150	700	25	
26		5		20	20				100			8																200	600	26	
27		40		20	40				100																			400	700	27	
28		300		20	200				300			5																1000	2500	28	
29		100		25	100				400																			1000	2000	29	
30		150		40	300				500																			1200	1800	30	
31		30		40	10				200																			200	700	31	
32		30		50	50				100			7																700	1000	32	
33		40		30	70				200																			200	800	33	
34				20	100				100																			100	500	34	
35		50		15	600				100																			500	1000	35	
36				10	60				100			6																200	800	36	
37				12	30				100			2																300	800	37	
38				8	20				200																			700	1000	38	
39				15	200				300			20																1500	2500	39	
40				20	50				200																			600	900	40	
	1005			880		3015			8500			118			7												620			14,200	41,900

* This will include only such cheese as is made upon the farm. Milk sent to cheese factories will be regarded as milk sold off the farm.



SCHEDULE 3.—Productions of Agriculture in Fishing Row Township in the County of Allegheny, in the

Post Office: Liberty No

1	Name of Agent, Owner, or Manager.	ACRES OF LAND.			PRESENT CASH VALUE.		Total amount of wages paid during the year, including value of board.	LIVE STOCK, JUNE 1, 1870.								PRODUCE DURING THE YEAR.								
		Improved.	UNIMPROVED.		Of farm.	Of farming implements and machinery.		Horses.	Mules and Asses.	Milch Cows.	Working Oxen.	Other Cattle.	Sheep.	Swine.	Value of All live stock.	WHEAT.		Rye.	Indian Corn.	Oats.	Barley.	Buckwheat.	Rice.	Tobacco.
			Wood-land.	Other unimproved.												Dolls.	Dolls.							
		No.	No.	No.	Dolls.	Dolls.		Dolls.	No.	No.	No.	No.	No.	No.	No.	Dolls.	Bush.	Bush.	Bush.	Bush.	Bush.	Bush.	Bush.	Lbs.
2	3	4	5	6	7	8	9	10	11	12	13	14	15	16	17	18	19	20	21	22	23	24		
1	Morris Walter B	150			7500	200		0	3	2		35	700		40		400	60						
2	Murdell Thomas Wm	860			2000	200		12	3	12		30	25	2500	25	200	2000							
3	William Murkes	20			1000	50		2					7	200	15		1000							
4	Morris Mclay	150			6000	100		10	13	2	25	25	2000	250		1500	100							
5	Curley Puleo C	315			15000	100		4	1	15	40	300	4000	200		1500		200						
6	Dawley Benj	15			5000	500		2		1	2	30	15	1200	35		200							
7	Vaughan Mary	70			3500	60		3	2	5		14	8	600	100		700							
8	Wright Frank	40			2000	50		2		2			10	400			500	100						
9	Adams Jerry	40			2000	100		1	1	1			10	300			1000	100						
10	McLully James	40			2000	100		7		3		5	10	1000			1000	60						
11	Murphy George	40			2000	100		2		2		8	18	9	600		1000	70						
12	Murphy Jackson B	40			1500	100		2		3		2	10	200			1000	80						
13	Murphy Mary	40			1500	100		2		2		4	20	1000			1000	100						
14	Morris Saul S	40			2000	100		2		2		4	20	1000			1000	40						
15	Mellon Elizabeth	50			4000	100		3		2		3	19	900			1000	80						
16	Mosby Jas W	310			15000	200		5	1	4		60	40	1500	100		1000	100						
17	Morris Joseph	40			2000	100		2		1		3	10	400	60		1200							
18	Mellon Thomas	200			10000	200		3		2		10	20	300	200		2000							
19	Lucas Elizabeth	200			10000	300		3		2		5	30	600	100		1000							
20	Lucas John	240			10000	200		4		2		20	40	800	100		1000							
21	Lucas John H	240			10000	400		4		2		5	30	700	100		2000							
22	Mellon John	180			8000	100		2		2		2	20	500	60		2000							
23	Braunman Franklin	40			2000	100		2		2		2	20	500	40		1000							
24	Mellon Solomon	80			4000	100		2		1		2	40	500	40		1500							
25	Mellon Joz	80			4000	100		2		3		6	40	600	100		1400							
26	Harrell Maria	40			2000	100		2		2		2	20	500	60		1000							
27	Morris Berry	40			2000	100		2		1		2	20	500	60		1200							
28	Lucas John R	80			4000	100		2		3		10	40	700	60		1000							
29	Faust Ralph	40			2000	100		2		2		3	10	500	74		900							
30	McLugan David	80			4000	100		2		0		3	100	1200			2000							
31	Lucas Henry	200			10000	100		2		0		2	100	1200	100		2500							
32	Bowles Stephen D	80			4000	100		2		3		6	20	700	100		400							
33	Lucas John	40			2000	100		3		4		3	20	900			800							
34	Lucas Albert	40			2000	100		4		2		3	30	600			1000							
35	Lucas Mount	80			4000	100		2		2		6	20	800			1200							
36	Wilson Robert	120			6000	100		4		2		7	60	900	200		2000							
37	Dawley James	120			6000	100		3		6		8	70	1000	100		2000							
38	McLugan Strother	200			10000	100		2		4		5	50	1200	100		2000							
39	Lucas John	80			4000	100		3		4		5	20	1200			1200							
40	Lucas John	40			2000	100		2		2		2	20	100			1000	100						
					222600	5250		128	7	106		238	226	1495	35100	2444	200	51900	990	200				

State of Mo, enumerated by me on the 8 day of Sept, 1870.
Gas Highway, Ass't Marshal.

YEAR ENDING JUNE 1, 1870.

Cotton.	Wool.	Peas and Beans.	POTATOES.		Orchard products.	Wine.	Produce of Market Gardens.	DAIRY PRODUCTS.			SEED.			Hops.	Hemp.	Flax.	Flax-seed.	Silk cocoons.	SUGAR.			BEES.		Forest products.	Value of Home Manufactures.	Value of animals slaughtered or sold for slaughter.	TOTAL VALUE.		
			Irish.	Sweet.				Butter.	Cheese.*	Milk sold.	Hay.	Clover.	Grass.						Maple.	Cane.	Molasses.	Wax.	Honey.				Dolls.	Dolls.	Dolls.
Bales (450 lbs.)	Lbs.	Bush.	Bush.	Bush.	Dolls.	Gallons.	Dolls.	Lbs.	Lbs.	Gallons.	Tons.	Bush.	Bush.	Lbs.	Tons.	Lbs.	Bush.	Lbs.	Lbs.	Hbds. (1,000 lbs.)	Gallons.	Lbs.	Lbs.	Dolls.	Dolls.	Dolls.	Dolls.		
25	26	27	28	29	30	31	32	33	34	35	36	37	38	39	40	41	42	43	44	45	46	47	48	49	50	51	52		
								200																			1200	1	
								700																				2000	2
								700																				1000	3
								500																				1800	4
	75							100																				1400	5
	90							100																				800	6
	90							500																				900	7
	50							200																				800	8
								100																				800	9
								500																				800	10
								200																				800	11
	70							500																				800	12
								200																				800	13
	60							200																				800	14
	60							200																				800	15
	60							400																				1000	16
	100							100																				900	17
								200																				2000	18
								200																				2000	19
								200																				1400	20
								200																				1400	21
								200																				2000	22
								200																				2000	23
								100																				1500	24
								500																				1500	25
								200																				1000	26
								100																				1200	27
								500																				1500	28
								200																				400	29
								500																				1800	30
								500																				2000	31
								500																				600	32
								400																				800	33
								200																				900	34
								200																				1000	35
								200																				2000	36
								500																				2800	37
								400																				2800	38
								400																				1200	39
								200																				1000	40
								9900																				32200	

* This will include only such cheese as is made upon the farm. Milk sent to cheese factories will be regarded as milk sold off the farm.



SCHEDULE 3.—Productions of Agriculture in Fishkill River Township, in the County of Ulster, in the Post Office: Liberty N.Y.

Table with columns: Name of Agent, Owner, or Manager; ACRES OF LAND (Improved, Wood-land, Other unimproved); PRESENT CASH VALUE (Of farm, Of farming implements and machinery); LIVE STOCK, JUNE 1, 1870 (Horses, Mules and Asses, Milch Cows, Working Oxen, Other Cattle, Sheep, Swine, Value of All live stock); PRODUCE DURING THE YEAR (Wheat: Spring, Winter, Rye, Indian Corn, Oats, Barley, Buckwheat, Rice, Tobacco).

Handwritten totals at the bottom of the table: 5024, 160, 25300, 3400, 152, 24, 105, 2, 200, 1104, 42200, 5460, 54450, 2450.

State of Nw, enumerated by me on the 8 day of Sept, 1870.

Jas J. Huntington, Ass't Marshal.

YEAR ENDING JUNE 1, 1870.

	Cotton. Bales (50 lbs.)	Wool. Lbs.	Peas and Beans. Bush.	POTATOES.		Orchard products. Dolls.	Wine. Gallons.	Produce of Market Gardens. Dolls.	DAIRY PRODUCTS.			Hay. Tons.	SEED.			Hops. Lbs.	Hemp. Tons.	Flax. Lbs.	Flax-seed. Bush.	Silk cocoons. Lbs.	SUGAR.		Molasses. Gallons.	BEES.		Forest products. Dolls.	Value of Home Manufactures. Dolls.	Value of animals slaughtered or sold for slaughter. Dolls.	TOTAL VALUE.	
				Irish. Bush.	Sweet. Bush.				Butter. Lbs.	Cheese.* Lbs.	Milk sold. Gallons.		Clover. Bush.	Grass. Bush.	Maple. Lbs.						Cane. Hhds. (1,000 lbs.)	Wax. Lbs.		Honey. Lbs.	Dolls.				Dolls.	
	25	26	27	28	29	30	31	32	33	34	35	36	37	38	39	40	41	42	43	44	45	46	47	48	49	50	51	52		
1		30							200																			600	1	
2									100																				600	2
3									200																				700	3
4									200																				700	4
5									200																				700	5
6									300																				700	6
7									400																				700	7
8									200																				700	8
9									300																				700	9
10									400																				700	10
11									400																				1200	11
12									300																				1200	12
13									300																				1200	13
14		60							200																				1400	14
15									200																				1400	15
16									300																				2000	16
17									200																				2000	17
18									200																				600	18
19									200																				2000	19
20									300																				1800	20
21									200																				600	21
22		50							300																				2000	22
23		20							200																				1400	23
24		90							450																				2000	24
25		45							100																				1500	25
26									300																				1800	26
27									300																				1800	27
28		60							300																				1500	28
29									200																				1700	29
30		120							300																				2000	30
31									400																				2500	31
32									500																				2500	32
33									200																				600	33
34									100																				500	34
35									300																				2500	35
36		20							200																				2200	36
37		10							200																				1800	37
38		50							200																				2000	38
39		60							300																				2000	39
40		65							10150																				54400	40

* This will include only such cheese as is made upon the farm. Milk sent to cheese factories will be regarded as milk sold off the farm.

JAN 9 1871

SCHEDULE 3.—Productions of Agriculture in Gallatin Township, in the County of Blair, in the
 Post Office: Liberty Missouri

Name of Agent, Owner, or Manager.	ACRES OF LAND.			PRESENT CASH VALUE.		Total amount of wages paid during the year, including value of board.	LIVE STOCK, JUNE 1, 1870.								PRODUCE DURING THE YEAR.									
	Improved.	UNIMPROVED.		Of farm.	Of farming implements and machinery.		Horses.	Mules and Asses.	Milk Cows.	Working Oxen.	Other Cattle.	Sheep.	Swine.	Value of ALL live stock.	WHEAT.		Rye.	Indian Corn.	Oats.	Barley.	Buckwheat.	Rice.	Tobacco.	
		Wood-land.	Other unimproved.												Spring.	Winter.								
No.	No.	No.	Dolls.	Dolls.	Dolls.	No.	No.	No.	No.	No.	No.	No.	Dolls.	Bush.	Bush.	Bush.	Bush.	Dush.	Bush.	Bush.	Lbs.	Lbs.		
1	2	3	4	5	6	7	8	9	10	11	12	13	14	15	16	17	18	19	20	21	22	23	24	
1 Pease William	150	137		4000	400	800	7	1	5	4	14	30	35	1200		400		1750	600					
2 Henry	180	100		5000	450	700	20	5	6	2	12	16	40	1500		500		2500	500					
3 Blackfoot John	80	40		3600	150		2		2		6	6	25	500				600						
4 McCune Allen	210	30		500	200		2		1				11	200		60		300						
5 Paradise Sarah	140	300		6500	250	500	5	2	2		5	25	30	800		800		1600	400					
6 Roberts Thomas	38	40		1200	125	300	1		2		8	7	30	500		120		500	75					
7 Roberts John	140	140		5000	200	700	4	2	3	4	9		40	1000		300		1500	200					
8 Aker Elizabeth	25	55		1200	100		2		2		4		8	280		75		450						
9 Davis Henry	70	90		2000	200	250	3		2	2	6		20	400		200		900	180					
10 Anna Maria S	200	246		8000	350	650	3	5	24	4	8	15	16	1000		650		2000	700					
11 Wood William	60	60		2000	400	300	5		3		8	25	35	800		150		600	250					
12 Kocher Joshua	80	120		3000	250	400	6	3	4		9	12	30	800		300		900	450					
13 Boyd David	80	80		2500	150	550	3		2		6	20	30	600		240		1100	300					
14 Hendrick Edward	120	120		3000	250	475	4	3	2	2	8	11	20	400		350		1700	400					
15 Boyd Thomas	40	46		1200	200	200	3		2		4	10	25	500		80		600	165					
16 Roberts Venner	40	40		2400	125		2		2		4	7	14	400		120		650	200					
17 " Margaret	70	80		3000	200	400	5	1	1		9	20	40	600		100		1000	500					
18 Kocher Thomas	50	70		2000	325	300	2	4	2		5	8	75	1100		75		850	300					
19 Leach Thomas	210			500	100		1		1		1		5	150				350	75					
20 Leary Henry	39			800	200		1		2		2		10	200		100		450						
21 Wood Franklin	30	50		1200	250	200	2	1	1		2		15	600		60		600	100					
22 Roberts Edward	90	80		4000	200	300	3		3		6		19	1500		200		1100	300					
23 Craighan James	45			1000	150	250	2	3	1				10	500		120		700	300					
24 Shaker William	180	320		7500	350	500	2		1				10	200		700		3000	900					
25 Richards Clint	25	25		1500	125		2	1	2		4		15	500				600	260					
26 Peter	35	15		2500	175		1		1		1		18	250				700	300					
27 Taylor John	60			1500	100		2		1		2		20	350				300	300					
28 Arnold Robt Co	100	60		4000	250	400	4		3		6	26	30	1000		250		1200	400					
29 Waller Greenup	120	120		6000	200	600	6		4		7	20	30	800		380		1800	500					
30 Weston John	30			400	35				1				5	50		75		600	150					
31 Duncan Abijah	33	30		700	50		2		1		1		10	150		80		600	200					
32 Wood Lewis	40			800	100		2		1		2		15	300		120		500	275					
33 Wade John	20	20		1000	75		1		1		3	10	20	250				700						
34 James Hildenburg	70			1800	50		2		1		4		25	500				300	120					
35 McMiller Robert	30	40	19	1500	150		5		3		7		20	700		140		800	200					
36 Johnson Henry	40	40		1000	100		5		1		1	8	5	300		120		500						
37 Ford Peter	60	20		2000	250		3		2		6	25	34	800		140		800	300					
38 Rice Benjamin	110	200		4000	300	400	3	2	2		3		15	500		275		1500	350					
39 Rice Samuel	20			500	100		1		1					75		75		250						
40 Hamilton Robert	20	30		1000	40		2		1		1		14	500				300	150					

2830
 2834
 19
 101500
 7665
 9225
 1333382
 18
 184
 311
 877
 22155
 6865
 37100
 10200

State of Missouri, enumerated by me on the _____ day of _____, 1870.

Ch. J. Sigwald, Ass't Marshal.

YEAR ENDING JUNE 1, 1870.

Cotton.	Wool.	Peas and Beans.		POTATOES.		Orchard products.	Wine.	Produce of Market Gardens.	DAIRY PRODUCTS.			SEED.			SUGAR.			BEES.		Forest products.	Value of Home Manufactures.	Value of animals slaughtered or sold for slaughter.	TOTAL VALUE.											
		Bales (50 lbs.)	Lbs.	Dush.	Dush.				Dush.	Dolls.	Gallons.	Dolls.	Lbs.	Lbs.	Gallons.	Tons.	Dush.	Dush.	Lbs.				Tons.	Lbs.	Dush.	Lbs.	Dolls.	Dolls.	Dolls.					
25	26	27	28	29	30	31	32	33	34	35	36	37	38	39	40	41	42	43	44	45	46	47	48	49	50	51	52							
	100		175	25	300			500			6															700	2800	1						
2	50		120	40	400			600			4																800	3650	2					
3	20		100	20	200			700			5																300	1100	3					
4			125	10	300			100			8																200	900	4					
5	80		150	20	225			2000			1																500	2500	5					
6	25		300	25				300			8																	600	1200	6				
7			175	30				300			2																	700	2000	7				
8			160	20				200																				160	600	8				
9			140	15				200																				320	1200	9				
10	50		170	25	175			400			7																200	2750	10					
11	80		180	30				300			4																	400	1300	11				
12	40		150		300			400			3																	300	2100	12				
13	65		200		200			200			1																	400	2500	13				
14	35		250	15	250			200			9																	250	2400	14				
15	30		275					200			6																	350	1200	15				
16	25		300	10				200			3																	200	900	16				
17	65		190		175			100			10																	600	1900	17				
18	30		140					200																					900	1700	18			
19			150	15	150			100																					75	500	19			
20			130		100			200																					125	800	20			
21			200	25	75			100																					200	900	21			
22			175	15				300			4																		275	1500	22			
23			325	40				100			15																		100	900	23			
24	35		100	50	400			100																					250	3500	24			
25			160					200																					175	700	25			
26			220					100																					205	800	26			
27			180					100																					300	650	27			
28	80		310	30	200			300			8																		450	2000	28			
29	65		290	25	300			400			13																		500	2800	29			
30			175	40	100			100																					75	850	30			
31			120	20	250			100																					125	900	31			
32			240					100																						180	1000	32		
33	30		160					100																						250	700	33		
34			80					100																						300	600	34		
35			250					300			5																			275	1200	35		
36	25		125					100																						65	600	36		
37	80		400					200			6																			450	1500	37		
38			310	30	400			200			10																			200	2200	38		
39			270					100																							500	39		
40			120					100																							150	400	40	
	1010		7790	605	4550			8300			102																						12625	59200

* This will include only such cheese as is made upon the farm. Milk sent to cheese factories will be regarded as milk sold off the farm.

State of Massachusetts, enumerated by me on the _____ day of _____, 1870.

Ch. J. S. Leopold, Ass't Marshal.

YEAR ENDING JUNE 1, 1870.

Cotton.	Wool.	Peas and Beans.	POTATOES.		Orchard products.	Wine.	Produce of Market Gardens.	DAIRY PRODUCTS.			SEED.		Hops.	Hemp.	Flax.	Flax seed.	Silk cocoons.	SUGAR.		Molasses.	BEES.		Forest products.	Value of Home Manufactures.	Value of animals slaughtered or sold for slaughter.	TOTAL VALUE.					
			Bales (120 lbs.)	Lbs.				Bush.	Bush.	Bush.	Dolls.	Dolls.						Lbs.	Lbs.		Gallons.	Tons.					Bush.	Bush.	Lbs.	Tons.	Lbs.
25	26	27	28	29	30	31	32	33	34	35	36	37	38	39	40	41	42	43	44	45	46	47	48	49	50	51	52				
1	80	200	10	125				100			11															400	1200	1			
2	40		80	30	100			200			1																150	800	2		
3			100	15				100																			350	1100	3		
4			175	5				100																				200	900	4	
5	65		125	20	150			200			5																500	1000	5		
6			300	10	75			100																				275	1200	6	
7	50		150	20	125			200																				325	750	7	
8			120	25	50			200																				200	600	8	
9			50	30				200																				250	500	9	
10	45		70	15	90			200			3																	1100	1800	10	
11	80		100	25	150			300			2																	300	1500	11	
12	60		125		120			100																				200	900	12	
13			300					100																					150	400	13
14			340	15				200			3																		400	1100	14
15			280		200			100			1																		150	475	15
16			250	20				300			6																		700	1900	16
17			90					500			7																		800	2800	17
18			70		150			200																					200	1800	18
19	200		120	25	275			200			15																		600	2200	19
20			140	10				200			9																		150	400	20
21	25		180		75			200			8																		175	600	21
22	80		250		100			300			3																		300	1000	22
23			75	20				100			2																		125	650	23
24	35		90	5	120			100			1																		175	550	24
25			100					100			2																		150	500	25
26			125	15				100			1																		60	300	26
27	75		180		90			200			4																		160	1100	27
28	100		200	10	200			300			8																		500	2600	28
29	50		150	20	150			200			3																		200	900	29
30	60		150		180			200			01																		210	600	30
31	35		190	5	110			100			2																		125	800	31
32	10		75		50			100																					100	500	32
33	150		60		200			400			12																		175	1350	33
34	80		200	25	100			200			9																		700	2000	34
35			125		150			400			20																		1300	3300	35
36	50		300		100			700			40																		1500	3950	36
37			160		75			100			5																		150	500	37
38	100		220	15	100			300			10																		600	1600	38
39	60		180					200			5																		500	1300	39
40	50		175		150			200			4																		600	1500	40

4585
6360
395
2570

3300

195


14515

48925

* This will include only such cheese as is made upon the farm. Milk sent to cheese factories will be regarded as milk sold off the farm.

SCHEDULE 3.—Productions of Agriculture in Callahan Township, in the County of Clery, in the

Post Office: Liberty Missouri

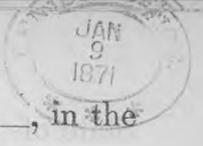


Name of Agent, Owner, or Manager.	ACRES OF LAND.			PRESENT CASH VALUE.		Total amount of wages paid during the year, including value of board.	LIVE STOCK, JUNE 1, 1870.								PRODUCE DURING THE									
	Improved	UNIMPROVED.		Of farm.	Of farming implements and machinery.		Horses.	Mules and Asses.	Milch Cows.	Working Oxen.	Other Cattle.	Sheep.	Swine.	Value of All Live Stock.	WHEAT.		Rye.	Indian Corn.	Oats.	Barley.	Buckwheat.	Rice.	Tobacco.	
		Wood-land.	Other unimproved.												Dolls.	Dolls.								No.
1	2	3	4	5	6	7	8	9	10	11	12	13	14	15	16	17	18	19	20	21	22	23	24	
1 Parrell Thomas	20	35		1200	75		2	1		3	15	10	400		100		400							1
2 Peter Preston	35	40		1400	80		2	2		5	12	15	800		80		500							2
3 Atkins Mary	70	99		4000	2000		4	3		4	20	25	800		150		900							3
4 Wallaw Ann	110			2500	150	150	4	2		4	11	25	700		200		1500							4
5 Caruthel James	20			400	75		2	2		2		15	450				500							5
6 Smith Silo	24	32		1000	50		1	2		3		50	500		100		700							6
7 Hensley Mrs	30	15		700	20		1	1				5	100		125		350							7
8 George Mary	90	70		3000	125	300	4	4		4	25	10	800		250		1200							8
9 Carter Thomas	30	20		1000	40		2	1		1		12	300		100		500							9
10 Baraburst Joseph	80	40		2500	100	200	2	2		4	12	40	700		250		1400	175						10
11 Paulson John W	80			1800	120	300	6	2		2	15	22	700		175		1200	250						11
12 Alexander Simon	160	80		4000	200	400	4	3		2	25	20	1000		300		2400	300						12
13 Hazen Brockway	270	160		8000	300	600	6	5		8	13	60	1500		250		3500	400						13
14 Ward Jeremiah	25	25		800	60		1	2		3		10	300		75		500							14
15 McKinnon Edmund	20	35		900	40		2	1		1		5	300				700							15
16 Carpenter William	80	120		3500	75	175	2	2		3		10	800		200		1200	250						16
17 Schadder Joseph	90	70		2500	125	300	1	1		2		5	450		300		1500	300						17
18 Hazen Daniel	40	30		1500	65	125	2	2		3		10	470				600	250						18
19 Miller James	30	25		1000	50	50	1	1		1		10	300		75		500	150						19
20 Hunt Thomas	10	35		1200	25		1	2		3		15	300				400							20
21 Galt Francis	25	35		1000	40		10	2				11	1000		100		500							21
22 Cole Henry	20	20		600	50		2	2		4		10	500				600							22
23 Brown David	15	35		800	20		1	1		1		12	300				300							23
24 Campbell James	25	20		1100	30		2	2		3	20	15	500		125		400							24
25 Kimble Lewis	27	33		900	60		1	2		2	15	10	300				600							25
26 Stearns C. Edmund	20	25		800	35		2	1		1		8	300		75		400							26
27 Melander Clarence	35	25		1400	40		2	2		4	25	10	450		80		600							27
28 McCoy Smith	20	30		1000	25		1	2		2		12	300		90		400							28
29 McMiller Archibald	25	20		900	40		2	2		2	20	10	400		100		550							29
30 Murray Kelly	70	80		3000	150	300	4	2		4	15	30	1400		200		1200							30
31 Cesar John	20	15		800	25		1	3		3		12	500		75		500							31
32 Saunders James	120	140		7000	150	250	2	5		18	22	1000		250		1800	300							32
33 Johnson Paul	25	15		700	50		1	1		2		5	300		60		500							33
34 Paris John	70	90		3000	200		4	3		5		15	500		200		900	250						34
35 " Marten	180	140		5000	300	400	4	2		4		39	800		360		2180	450						35
36 Owen John	40			1000	100		2	2		2		25	500		120		700	200						36
37 Paris William	70	77		2000	175	200	4	5		13	35	17	1000		150		1200	300						37
38 Muttile Abraham	25	15		700	50		1	1		2		10	300		125		600	150						38
39 Viers William	30	50		1600	30		2	1		1		5	300		75		500	150						39
40 Kellogg Samuel	20	25		900	25		1	2		2		7	300		90		400							40

2186 1821 77100 3570 2650 99 84 133 278 660 22620 5005 35900 3845

SCHEDULE 3.—Productions of Agriculture in Gallatin Township, in the County of Idaho, in the

Post Office: _____



Name of Agent, Owner, or Manager.	ACRES OF LAND.			PRESENT CASH VALUE.		Total amount of wages paid to laborers including value of board.	LIVE STOCK, JUNE 1, 1870.								PRODUCE DURING THE YEAR.									
	Improved.	UNIMPROVED.		Of farm.	Of farming implements and machinery.		Horses.	Mules and Asses.	Milch Cows.	Working Oxen.	Other Cattle.	Sheep.	Swine.	Value of all live stock.	WHEAT.		Rye.	Indian Corn.	Oats.	Barley.	Buckwheat.	Rice.	Tobacco.	
		No.	Woodland.												Other unimproved.	Dolls.								Dolls.
	No.	No.	No.	Dolls.	Dolls.		Dolls.	No.	No.	No.	No.	No.	No.	Dolls.	Bush.	Bush.	Bush.	Bush.	Bush.	Bush.	Bush.	Lbs.	Lbs.	
1	2	3	4	5	6	7	8	9	10	11	12	13	14	15	16	17	18	19	20	21	22	23	24	
1 Anderson George	40	40		1200	80	200	4	3		7	35	25	600		200		600	250						
2 Burdette Jonathan	30			600	60	100	2	1		4		20	400		125		400							
3 Kelly John Rice	25	15		800	50		2	1		1		5	300		100		450							
4 Schwaartz John	50	30		1500	100		1	1	2	3	15	10	400		250		800	200						
5 Burd John	35	25		1200	60		1	1		1		5	200		100		600	150						
6 Bergant Vincent	25			500	40		2		1	1		10	300		80		500	100						
7 Cooper Joseph	40			1000	50		1	1	2	3		15	500		220		700	250						
8 Hough Peter	30	50		1000	75		2		3	5		12	300		125		500	120						
9 Brust John	70	30		1600	120	200	4		4	12	4	40	600		175		1100	200						
10 Slap David	30	15		800	60		2		1	2		10	400				700	150						
11 Blankenship O A	30	50		1500	80		1	1	2	3		8	300		120		600	140						
12 Foster John W	70	90		3000	100		1	1	3	2	10	20	50	450		90		1200	200					
13 Pennington Mrs	30	10		500	50		2		2	4		25	500		130		600	150						
14 Tugat Benjamin	54	60		2000	40		5		1	3	18	20	400		160		900							
15 Sance Samuel	60	80		3000	120	175	2		1	1		10	300		200		1000							
16 Foster Thomas	40	20		1200	130		2	1	2	3	15	15	400				800	200						
17 Stone Leberecht	25	15		700	40		1		1	2		10	250		150		500							
18 Dand Alexander	20	20		800	30		2		2	1	15	5	350		80		400							
19 Stephen Andrew J	40	12		800	50	150	4		1	3	15	15	400		100		900	150						
20 King Charles	30	50		1200	25		2		1	1	4	25	300		125		600							
21 Wiles Henry S	25			500	60		3		2	4		21	300		75		500	200						
22 Tate Robert	35	45		1500	75		2		1	1		8	250				700	160						
23 Daniels Archibald	40	74		1500	115	125	2		2	1	12	17	300		180		900							
24 Maisterman Mrs	50	70		1500	120	150	2	4	2	1	12	10	500		190		1000	175						
25 Serreant James	30			600	40		1	1	2	3		12	300		100		650	125						
26 Williams Leisha	35			700	50		2	1	3	4		15	400		125		700	150						
27 Schrader Christopher	110	50		4000	175	350	3	1	3	8	20	19	800		175		2000	300						
28 Siggum William	70	50		2500	60	250	2		2	5	12	15	500		125		1400	250						
29 Oldham Robert	60	40		1800	90		3	1	3	6		20	500		150		1000	275						
30 Ames Samuel	35	25		1200	70		1	1	1	2		10	250				800	100						
31 Goodman Greenup	30	20		1000	30		2		1	3		8	350				600	200						
32 Tate Thomas J	200	40		4000	200	400	4	1	3	3	12	35	700		600		3600	500						
33 Telford Philip	40	20		900	35		2		1	3		10	400		75		900	200						
34 Levere John	35			700	60		3		1	4		15	400		125		800							
35 Thrapp Zachariah	50	70		2000	20	150	3	2	2	2	20	40	700		180		1100	300						
36 McKee Peter	25			600	30		1	1	1	1		6	300		120		500							
37 Bush Joseph	40			800	50	150	2		2	2		10	350		60		1000	175						
38 Siggum Daniel	25	30		800	40		2	1	3	2	30	18	500		75		600							
39 Leheris Anna	110			3000	90	300	1	2	2	6	9	20	500		225		2000	200						
40 Carpenter Paul	120	80		6000	250	350	2		2	2			300		160		2500	300						

1939
1226
60500
3020
3060
86
21 7/3 2
133
269
642
16950
5240
37100
5870

State of Missouri, enumerated by me on the _____ day of _____, 1870.

Ch. J. J. Leopold, Ass't Marshal.

YEAR ENDING JUNE 1, 1870.

1	Cotton. Bales (450 lbs.)	26	27	POTATOES.		30	31	32	DAIRY PRODUCTS.			36	SEED.			39	40	41	42	43	SUGAR.		46	BEES.		49	50	51	52	TOTAL VALUE. Dolls.	1							
				28	29				Butter.	Cheese.*	Milk sold.		Hay.	Clover.	Grass.						Flax.	Flax-seed.		Silk cocoons.	Maple.							Cane.	Molasses.	Wax.	Honey.	Forest products.	Value of Home Manufactures.	Value of animals slaughtered or sold for slaughter.
1		140		80	10				150			2										40		100			250	700	1									
2				25	20				50			3										20					200	500	2									
3				80	15				50																		50	500	3									
4		60		60	25				100			4															100	1000	4									
5				50	30				50																		50	800	5									
6				25	15				50																75		100	600	6									
7				75	20				100																		150	900	7									
8				90		100			150																		120	500	8									
9		16		40					200			6															400	1200	9									
10				50					50																		100	600	10									
11				80	30				100														80				80	700	11									
12		80		100	40				150			7															500	1000	12									
13				120	25				100			3															250	500	13									
14		75		60					50			4															200	900	14									
15				130	30	75			50			6															100	1400	15									
16		60		75	20				100			2															150	700	16									
17				60	15				50																		100	600	17									
18		65		90					100																		50	500	18									
19		60		100	35				150			4															150	800	19									
20		15		75	25				50																		250	700	20									
21				50					200														20				200	600	21									
22				60					50																		75	500	22									
23		50		90	30				50			5															175	1000	23									
24		50		150	25				50			8														50	100	1100	24									
25				60					150			8															120	600	25									
26				50	15				200			4															150	600	26									
27		80		80		150			120			12															200	2000	27									
28		50		100	40				80			6														80	150	1200	28									
29				200					120			9															200	800	29									
30				160					40			4															100	600	30									
31				75					50			3															80	500	31									
32		50		200	35				180			1											40				350	3000	32									
33				125	30				40			2															100	800	33									
34				140	40				30																		150	600	34									
35		80		160					75			6															400	900	35									
36				90	25				40			2															60	500	36									
37				75	20				75																		100	800	37									
38		120		80	15				120																		180	600	38									
39		85		150		200			80			15															200	2500	39									
40				100		100			100			20																350	400	40								
		1086		3610	630	625			2650			141														150	405	6440	34800									

* This will include only such cheese as is made upon the farm. Milk sent to cheese factories will be regarded as milk sold off the farm.

State of Missouri, enumerated by me on the _____ day of _____, 1870.

Ch. J. P. Loyald, Ass't Marshal.

YEAR ENDING JUNE 1, 1870.

1	2	3	POTATOES.		Orchard products.	Wine.	Produce of Market Gardens.	DAIRY PRODUCTS.			SEED.			SUGAR.			BEES.		Forest products.	Value of Home Manufactures.	Value of animals slaughtered or sold for slaughter.	TOTAL VALUE.						
			Irish.	Sweet.				Butter.	Cheese.*	Milk sold.	Hay.	Clover.	Grass.	Hops.	Hemp.	Flax.	Flax-seed.	Silk cocoons.				Maple.	Cane.	Molasses.	Wax.	Honey.	Dolls.	
																											Dolls.	
25	26	27	28	29	30	31	32	33	34	35	36	37	38	39	40	41	42	43	44	45	46	47	48	49	50	51	52	
			250	30				250			3										40					500	4000	
	120		160					300			2															800	1500	
	50		300	40				180			4												60			600	3000	
			40		100			60			6										20					800	700	
			100					100			2															600	1600	
			200	60				200			2															800	3500	
	130		180					320			1										30					1000	4000	
	90		90	20				80			10															400	2500	
			50	30				90			2												40			600	1300	
			75	40				180			8															800	1700	
			35	25				40			10										50					500	1100	
	100		70	50				175			16															600	1500	
			100	40	200			125			20												100			400	600	
	40		120	20				175			4															400	1000	
	70		80	25				100			2										80					320	800	
	160		40		150			225			5															1000	2500	
			60					50			7															400	900	
	70		100	30				100			3															300	1500	
			125	25				40			20															600	1200	
			75	40				90													90					500	1000	
			60					50			4															200	700	
			50	20				80			2															150	800	
			40	30	100			75			1										40					200	600	
	35		90	15				100			1															800	1500	
	42		110	10				120			1															300	900	
	20		130	25				110			2															600	1300	
			160					45			2															200	600	
			100	20				90			3															300	1200	
	50		90	15				120			1															300	1500	
	10		70	30				50			4															200	800	
			120					180			1															600	1500	
	25		130	20				40			6															300	1000	
			90	30	75			40			2										40	100				240	600	
	81		75	25				200			3															500	2300	
	36		80					40			4															240	600	
	65		135					80			5															400	2000	
	60		40					40			2															360	1200	
	60		200					250			1															400	2500	
	25		50					50			1															200	700	
			75	20	100			40			2															200	800	

1339 4145 440 725 4680 757 390 300 18110 58000

* This will include only such cheese as is made upon the farm. Milk sent to cheese factories will be regarded as milk sold off the farm.



SCHEDULE 3.—Productions of Agriculture in Gallatin Township, in the County of Idaho, in the
 Post Office: Liberty Mission

1	ACRES OF LAND.			PRESENT CASH VALUE.		7	LIVE STOCK, JUNE 1, 1870.								PRODUCE DURING THE YEAR.								
	Improved.	UNIMPROVED.		Of farm.	Of farming imple-ments and ma-chinery.		Horses.	Mules and Asses.	Milch Cows.	Working Oxen.	Other Cattle.	Sleep.	Swine.	Value of all live stock.	WHEAT.		Rye.	Indian Corn.	Oats.	Barley.	Buckwheat.	Rice.	Tobacco.
		Wood-land.	Other unim-proved.												Dolls.	Dolls.							
2	3	4	5	6	7	8	9	10	11	12	13	14	15	16	17	18	19	20	21	22	23	24	
1	Jesse Thomas	40	20	1000	75		1	1	1		15	250		150		500	200						
2	James Riley	20	5	500	125		2	1	2		12	300		45		800	100						
3	West Selman	46		2000	100		2	1	2		20	600		45		800	175						
4	Mellen John	40	40	2400	300	45	2	2	1	1	25	700	210	100		500	150						
5	Justice William	25	15	600	200		1	1	1	2	15	300		40		700	40						
6	Randall Andrew	20	10	550	200		2	1			10	250		80		700							
7	Marren Theodore	30	20	900	150		2	1	2		20	300		20		400	45						
8	Starr Amos	20	10	600	175		2	2	3		30	400		40		500	80						
9	Marren Greenberg	15	10	500	100		1	1			10	200		20		350	40						
10	Marland John	25	15	700	200		2	2	3		5	350		20		350	25						
11	Lenard Elizabeth	30	20	1000	50		1	1	4		12	175		25		400	65						
12	Justice Mrs G	20	15	600	26		2	1	1		8	200				250						20	
13	Stallap William	25	10	750	100		1	1	1	1	10	250				500	45						
14	Rickman Saml	35	20	1200	200		2	1	1		15	300		25		400	40						
15	Watches James	30	10	700	100		2	1			5	175		40		700							
16	Samuel Edward	35	5	600	75		2	1	1		12	250		25		650	60						
17	Samuel James	20	15	700	50		2	2	2		18	275				200	25						
18	Graves John	30	20	1000	80		1	1	1	1	7	240		10		600	40						
19	Sejant Maialo	37	40	1000	200		4	2	5	28	45	650		80		525	120					40	
20	Bocher John	60	80	2000	250	120	3	1	4	10	19	350		180		1000	200						
21	Wensley Charles	40	20	1100	150		2	1	2		15	250		40		250	50	100					
22	King Charles	30	50	1200	175		2	2		4	23	200		60		400	100						
23	McFarach AB	30	40	800	100		4	3	6		24	250				500	120						
24	Williams J W	200	200	7000	500	300	7	2	5	6	19	70	40	2000	500	2000	500						
25	Wenford John	15	20	850	30		2	1				150		40		500	40						
26	Marion Masfeld	179	100	8000	400	175	8	1	2	2	9	10	30	1000	300	1500	120	120				2000	
27	McMahon Zach	30	30	700	200	45	4	2	2		19	400	100	150		500	100						
28	Conrad William	60	100	3000	175	100	5	3	3	6	32	34	1350		40	1000	150						
29	Head James W	25	20	600	100		2	1	2		9	275		40		320	25						
30	Justice Mrs Sew	30	15	800	200	45	1	1	2	3	15	350		25		700	120						
31	Pringle Annemtha	40	40	1000	250	70	1	1	2	8	25	20	350		150	750	100						
32	Matilda	30	50	1200	175	50	2	2		10	30	25	400		75	500	100						
33	Harlan James L	40		600	25		1	1				10	150			125							
34	Barnett John	20	10	500	50		2	1				12	250			75							
35	Thompson Jesse W	100	60	3000	250	150	5	6	4	2	9	30	30	1000	75	180	1100	120	300				
36	Griffen Andrew	50	30	1000	200	45	2	1	2	5	10	21	400		200	750							
37	Thorp Zachariah	80	40	2000	275	150	3	2	4	2	6	20	40	800	850	1000	200						
38	Wiesleatharino	60	90	2500	200	150	4	3	9	15	35	600		150		1100	200						
39	Wragg Benjamin	90	182	3000	250	150	3	4	14		59	550		400		1000	300						
40	Woodhurst Alfred	90	70	2500	300	150	2	2	2	4	8	24	650	1450		1200	40	100					

1842 1547 60650 6160 1745 99 27 42 12 148 292 798 17890 195 4100 26095 3935 620 2060

State of Missouri, enumerated by me on the _____ day of _____, 1870.

Ch. J. J. Sigurd, Ass't Marshal.

YEAR ENDING JUNE 1, 1870.

Cotton. Bales (450 lbs.)	Wool. Lbs.	Peas and Beans. Bush.	POTATOES.		Orchard products. Dolls.	Wine. Gallons.	Produce of Market Gardens. Dolls.	DAIRY PRODUCTS.			Hay. Tons.	SEED.		Hops. Lbs.	Hemp. Tons.	Flax. Lbs.	Flax-seed. Bush.	Silk cocoons. Lbs.	SUGAR.		Molasses. Gallons.	BEES.		Forest products. Dolls.	Value of Home Manufactures. Dolls.	Value of animals slaughtered or sold for slaughter. Dolls.	TOTAL VALUE. Dolls.	
			Irish. Bush.	Sweet. Bush.				Butter. Lbs.	Cheese.* Lbs.	Milk sold. Gallons.		Clover. Bush.	Grass. Bush.						Maple. Lbs.	Cane. Hhds. (1,000 lbs.)		Wax. Lbs.	Honey. Lbs.					
25	26	27	28	29	30	31	32	33	34	35	36	37	38	39	40	41	42	43	44	45	46	47	48	49	50	51	52	
	60		100	30	50			60			4										40					800	1000	
	40		50		75			40			2															250	800	
	80		30					100			6															400	900	
			60					50			5															500	1200	
	40		75	40				50			8															800	850	
			90	25				40			2															200	1000	
			40					50			1										60					400	800	
	80		50					100			1															600	1200	
			80					50			3													50		200	600	
	30		120					100																		150	500	
	40		125					50																		240	600	
	70		100					50													40					150	700	
	50		40					40																		200	600	
	60		60					50			7															300	800	
			75					50			4															125	700	
	80		60	35	75			50			5													30		250	900	
			50	20				80																		350	750	
			40	30				40																		150	800	
	115		90	25	100			80			6										100					800	1300	
	40		140	40	150			50			10															400	1500	
			100					50																			300	600
	15		80					90																			500	900
			65					180																			450	1000
	280		300		300			240			20																800	3000
			75					40																			200	600
	40		200	50	250			80			18																600	2800
			60	20				80																			400	1000
	130		50	25				120			8																650	1700
			60	15				40																			180	600
			40					80																			300	900
	100		50					80																			400	1000
	120		75					80																			500	1000
			80					50													80						200	500
			75					50													40						250	500
	120		200	50	200			240			15																600	2000
	40		160	60	175			80			8																400	1200
	80		175		150			180			6																800	2300
	60		150		225			120			10																700	1800
			180		300			160			9																1200	2500
	30		300	40	100			80			12																500	1700
	1800		3950	505	2150			3300			170															16215	45100	

* This will include only such cheese as is made upon the farm. Milk sent to cheese factories will be regarded as milk sold off the farm.



SCHEDULE 3.—Productions of Agriculture in Gallatin Township, in the County of Clay, in the

Post Office: Liberty, Mo.

Name of Agent, Owner, or Manager.	ACRES OF LAND.			PRESENT CASH VALUE.			LIVE STOCK, JUNE 1, 1870.														PRODUCE DURING THE					
	UNIMPROVED.			Of farm.	Of farming implements and machinery.	Total amount of wages paid during the year, including value of board.	Horses.	Mules and Asses.	Milch Cows.	Working Oxen.	Other Cattle.	Sheep.	Swine.	Value of All Live Stock.	WHEAT.			Indian Corn.	Oats.	Barley.	Buckwheat.	Rice.	Tobacco.			
	Improved.	Wood-land.	Other unimproved.												Spring.	Winter.	Rye.									
No.	No.	No.	Dolls.	Dolls.	Dolls.	No.	No.	No.	No.	No.	No.	No.	Dolls.	Bush.	Bush.	Bush.	Bush.	Bush.	Bush.	Bush.	Lbs.	Lbs.				
1	2	3	4	5	6	7	8	9	10	11	12	13	14	15	16	17	18	19	20	21	22	23	24			
Fritzer Jonas	20			400	35		3				6		6	275				500								
Macon Henry	35	5		700	100	25	4		2		6	16	16	400		100		600	40							
O'Connell Timothy	60	40		2500	85	150	4			2			8	400		80		1000	160							
Coleman James	40	20		1800	120		2	2	2		2	20	16	600				1000								
Murphy John	25	15		1200	100		2	1	1		5		12	325		175		400	150							
Crawford Charles	60			1800	120		4		1		10		11	390		100		1100	150							
Casper Henry	40	40		1600	65	19	2		2		14		5	390				800	100							
Leese James	40	20		1200	40	50	4		2		4	15	6	425				500	150							
Bellard Henry	15			350	70		2				8		8	220				200	70							
Sylvan George	35	10		900	15				2	2	8		10	150				750								
Cotta James	40	40		1800	50	50	3		1		1		15	200	125			500	125				100			
Nelson Charles	25	10		750	60		4	1	2				5	400				400								
Murphy James	30			900	150		5		1		1		10	450				800								
Ducher James	80			2000	80	100	6		3		6		20	500				2000								
Shaffler Fred	40	40		1600	70	120	5				11		6	400				900	50							
Tagwell Peter	45	105		4500	100	250	2			2	6	20	20	375		225		500	45							
Lonnabue William	85			1700	50		4		2		6	19	9	400		300		900	100							
Casey James	60			1500	120		4	2	1		3	16	6	450		120		1000	150							
Martin John	40	100		2800	80		2	1	4		8	50	6	550				700	100							
Faulken Victor	50			1500	60		3		1		1	10	11	325				1500								
Jeffries Alexander	25			700	40		2		3		6	20	20	400				500	40							
Morgan Horace	100	60		2500	100	175	6		2		10		20	560	150			2000	150							
Anderson Abraham	20			600	30		3		1		2	18	8	350				500								
Brooks William	20			600	25				1		1		16	400		125		150	160				200			
Philips Charles	45			900	60		3				10		16	400		115		700	40							
Chandler George	35	100		2500	65	120	4	1	3		9	17	29	700		160		700								
Boque Louis	10			200	65	150		1	1		5		4	180				100								
Weare James	40			1200	40		2	1	2		6		14	450				800								
Baker Fred	70			1500	85		3	1	3		7	26	30	700				1100	165							
Blass Theodor	49			1000	60		3		2		3	15	15	350				600	100							
Baldwin Charles	45			1100	110	100	3	2	1	2	1	10	30	570		45		750	110							
Smith Philine	25			750	40				3	3		15	20	500				500	50							
" Patrick	40			1200	60		1	2			12		10	400				1000								
Hideon Joseph	20			800	45	15	1	1	1		6		6	300				250								
Wise James	15	100		2500	100	150	2		12		30		10	1050				300	200							
Robinson John	10			400	110	50	2		2		2		12	300				150								
Simpson David	20			600	10		1		1		4		5	200				500								
Lewis Jesse	15			300	60		2				3		6	250				100					50			
Hiscoon Henry	40			1600	45			2	1		1		16	400	25			800	100							
Emmar Bauer	60			1800	15	120	4		2		6		21	650		100		1000								
	1569	405		54250	2135	1644	107	21	68	8	245	212	514	16135	300	1645	28550	2505						350		

State of Missouri, enumerated by me on the _____ day of _____, 1870.

Ch. J. J. Loyald, Ass't Marshal.

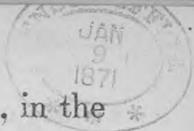
YEAR ENDING JUNE 1, 1870.

Cotton. Bales (450 lbs.)	Wool. Lbs.	Peanut Bush.	POTATOES.		Orchard products. Dolls.	Wine. Gallons.	Produce of Market Gardens. Dolls.	DAIRY PRODUCTS.			SEED.			Hops. Lbs.	Hemp. Tons.	Flax. Lbs.	Flaxseed. Bush.	Silk cocoons. Lbs.	SUGAR.		Molasses. Gallons.	BEES.		Forest products. Dolls.	Value of Home Manufactures. Dolls.	Value of animals slaughtered or sold for slaughter. Dolls.	TOTAL VALUE. Dolls.		
			Fish. Bush.	Sweet. Bush.				Butter. Lbs.	Cheese.* Lbs.	Milk sold. Gallons.	Hay. Tons.	Clover. Bush.	Grass. Bush.						Maple. Lbs.	Cane. Hhds. (1,000 lbs.)		Wax. Lbs.	Honey. Lbs.						
25	26	27	28	29	30	31	32	33	34	35	36	37	38	39	40	41	42	43	44	45	46	47	48	49	50	51	52		
											3															100	700	1	
	65							120			2															300	800	2	
											6										40					150	900	3	
	80							100			4															330	1100	4	
								60			10															250	600	5	
								70			7															225	1200	6	
								90			3															100	700	7	
	60				150			120			5															120	500	8	
					125																					160	600	9	
								110			8															200	700	10	
					200			60														75				300	900	11	
					150			120														100				100	700	12	
								75																		200	700	13	
								180			10															400	1600	14	
																										500	1200	15	
	80																									400	1000	16	
	75							120			7															200	1300	17	
	60							80			6															150	900	18	
	200							220																		300	1000	19	
	40							70			10															250	1300	20	
	75							180																		400	800	21	
								120			9															500	1700	22	
	70							50																		200	600	23	
					150			60																			330	700	24
								180																			400	1100	25
	60							180																		600	1600	26	
					300		250	50																		150	600	27	
								110																			325	800	28
	100							180			11															600	1300	29	
	60							100																			350	1000	30
	40							50																			600	1200	31
								140																			400	700	32
																											250	900	33
					150		75	50																			225	500	34
								600		3000																	200	600	35
					300			100																			250	500	36
								75																			200	600	37
					100		550																				150	500	38
								65																			350	900	39
								120			10																450	1400	40
1065					1625		875	4005		3000	111									215					11805	36400			

* This will include only such cheese made upon the farm. Milk sent to cheese factories will be regarded as milk sold off the farm.

SCHEDULE 3.—Productions of Agriculture in Gallatin Township, in the County of Clay, in the

Post Office: Liberty, Mo.



Name of Agent, Owner, or Manager.	ACRES OF LAND.			PRESENT CASH VALUE.		Total amount of wages paid during the year, including value of board.	LIVE STOCK, JUNE 1, 1870.								PRODUCE DURING THE YEAR.									
	UNIMPROVED.			Of farm.	Of farming implements and machinery.		Horses.	Mules and Asses.	Milk Cows.	Working Oxen.	Other Cattle.	Sheep.	Swine.	Value of ALL live stock.	WHEAT.		Rye.	Indian Corn.	Oats.	Barley.	Buckwheat.	Rice.	Tobacco.	
	Improved.	Woodland.	Other unimproved.												Spring.	Winter.								Bush.
No.	No.	No.	Dolls.	Dolls.	Dolls.	No.	No.	No.	No.	No.	No.	No.	Dolls.	Bush.	Bush.	Bush.	Bush.	Bush.	Bush.	Bush.	lbs.	lbs.		
1	2	3	4	5	6	7	8	9	10	11	12	13	14	15	16	17	18	19	20	21	22	23	24	
1 <u>Bird Green</u>	<u>25</u>			<u>700</u>	<u>15</u>				<u>2</u>	<u>2</u>	<u>6</u>			<u>15</u>	<u>400</u>	<u>120</u>	<u>120</u>		<u>500</u>					
2 <u>Thornton Mat</u>	<u>45</u>			<u>1125</u>	<u>19</u>	<u>40</u>	<u>2</u>		<u>1</u>		<u>6</u>			<u>20</u>	<u>300</u>		<u>70</u>		<u>500</u>	<u>225</u>				
3 <u>Johnson Zachary</u>	<u>30</u>			<u>600</u>	<u>60</u>		<u>1</u>	<u>2</u>	<u>2</u>		<u>4</u>			<u>10</u>	<u>350</u>		<u>90</u>		<u>500</u>					
4 <u>Fitzhugh Basile</u>	<u>60</u>	<u>100</u>		<u>1500</u>	<u>85</u>	<u>200</u>	<u>4</u>		<u>3</u>		<u>15</u>	<u>29</u>		<u>30</u>	<u>600</u>		<u>130</u>		<u>1000</u>					
5 <u>Morris Jerry</u>	<u>25</u>			<u>800</u>	<u>10</u>		<u>3</u>		<u>2</u>		<u>6</u>			<u>19</u>	<u>400</u>				<u>600</u>					
6 <u>Montgomery Ch.</u>	<u>20</u>			<u>400</u>	<u>25</u>		<u>2</u>	<u>2</u>			<u>12</u>			<u>5</u>	<u>250</u>				<u>900</u>					
7 <u>Snubayer Dan</u>	<u>50</u>	<u>100</u>		<u>3000</u>	<u>200</u>	<u>250</u>	<u>6</u>	<u>2</u>	<u>4</u>		<u>10</u>			<u>15</u>	<u>750</u>		<u>75</u>		<u>400</u>					
8 <u>English George</u>	<u>35</u>			<u>700</u>	<u>45</u>		<u>3</u>		<u>1</u>	<u>2</u>				<u>20</u>	<u>425</u>				<u>700</u>					
9 <u>Murray Grandy</u>	<u>35</u>			<u>700</u>	<u>80</u>		<u>2</u>	<u>1</u>	<u>3</u>		<u>14</u>			<u>4</u>	<u>700</u>				<u>600</u>	<u>100</u>				
10 <u>Easter John</u>	<u>80</u>	<u>80</u>		<u>3500</u>	<u>100</u>	<u>125</u>	<u>5</u>		<u>2</u>		<u>6</u>			<u>18</u>	<u>600</u>		<u>140</u>		<u>1200</u>	<u>300</u>				
11 <u>Ogleby Daniel</u>	<u>20</u>			<u>400</u>	<u>15</u>		<u>3</u>		<u>3</u>		<u>11</u>			<u>19</u>	<u>600</u>				<u>400</u>					
12																								
13																								
14																								
15																								
16																								
17																								
18																								
19																								
20																								
21																								
22																								
23																								
24																								
25																								
26																								
27																								
28																								
29																								
30																								
31																								
32																								
33																								
34																								
35																								
36																								
37																								
38																								
39																								
40																								

425 250 13425 654 615 31 7 23 2 92 29 175 6375 120 625 7300 625

State of Missouri, enumerated by me on the _____ day of _____, 1870.

Ch. J. P. Leonard, Ass't Marshal.

YEAR ENDING JUNE 1, 1870.																									TOTAL VALUE.					
Cotton.	Wool.	Pens and Beans.	POTATOES.		Orchard products.	Wine.	Produce of Market Gardens.	DAIRY PRODUCTS.			Hay.	SEED.		Hops.	Hemp.	Flax.	Flax-seed.	Silk cocoons.	SUGAR.		BEES.		Forest products.	Value of Home Manufactures.	Value of animals slaughtered or sold for slaughter.	Estimated value of stock, including bet-terments and addi-tions to stock.				
			Irish.	Sweet.				Butter.	Cheese.*	Milk sold.		Clover.	Grass.						Maple.	Cane.	Molasses.	Wax.					Honey.	Dolls.	Dolls.	
Bales (50 lbs.)	Lbs.	Bush.	Bush.	Bush.	Dolls.	Gallons.	Dolls.	Lbs.	Lbs.	Gallons.	Tons.	Bush.	Bush.	Lbs.	Tons.	Lbs.	Bush.	Lbs.	Lbs.	Hhds. (1,000 lbs.)	Gallons.	Lbs.	Lbs.	Dolls.	Dolls.	Dolls.	Dolls.			
25	26	27	28	29	30	31	32	33	34	35	36	37	38	39	40	41	42	43	44	45	46	47	48	49	50	51	52			
								120													30				300	900	1			
								60																		400	800	2		
								100														15				250	600	3		
	130							180			8															600	1300	4		
								125																			400	800	5	
																											300	900	6	
								200			10																350	700	7	
								75														25					400	1000	8	
								150																			80	500	9	
								120			12																400	1400	10	
								180																				450	1000	11
																														12
																														13
																														14
																														15
																														16
																														17
																														18
																														19
																														20
																														21
																														22
																														23
																														24
																														25
																														26
																														27
																														28
																														29
																														30
																														31
																														32
																														33
																														34
																														35
																														36
																														37
																														38
																														39
																														40
	130							1300			30															3950	9900			

* This will include only such cheese as is made upon the farm. Milk sent to cheese factories will be regarded as milk sold off the farm.

SCHEDULE 3.—Productions of Agriculture in Liberty Township, in the County of Way

Post Office: Liberty - W



1	ACRES OF LAND.			PRESENT CASH VALUE.		7	LIVE STOCK, JUNE 1, 1870.								PRODUCE DURING THE									
	2	UNIMPROVED.		5	6		8	9	10	11	12	13	14	15	WHEAT.									
		3	4												16	17	18	19	20	21	22	23	24	
Name of Agent, Owner, or Manager.	Improved.	Wood-land.	Other unimproved.	Of farm.	Of farming implements and machinery.	Total amount of wages paid during the year, including value of board.	Horses.	Mules and Asses.	Milk Cows.	Working Oxen.	Other Cattle.	Sleep.	Swine.	Value of all live stock.	Spring.	Winter.	Rye.	Indian Corn.	Oats.	Barley.	Buckwheat.	Wheat.	Tobacco.	
	No.	No.	No.	Dolls.	Dolls.	Dolls.	No.	No.	No.	No.	No.	No.	No.	Dolls.	Bush.	Bush.	Bush.	Bush.	Bush.	Bush.	Bush.	Lbs.	Lbs.	
1	Wilford Lewis Co	60	60		4000	50		6	1	2		1	28	25	800		100		750	100				
2	Denny John A	40	40		3000	50	100	2		2		4		10	300				250	50				
3	Adkins Dennis J	1230	400		45000	600	4000	8	8	10	2	40		100	3500		800		2500	100				
4	Leahman Key J	300			12000	200	900	10	5	4	2	25	110	50	3000		350		500	100				
5	Estes Inoch	160	160		6000	200	900	2	1	1	8				1000		200		1500	500				
6	James James W	250	150		2000	300	2000	9		8		20	5	50	1500				3000	100				
7	Rickards Joseph	420	345		18000	250	300	7	6		20	100		20	8000		1000		1000	200				
8	Levy James	100	150		14000	200	1200	4		8		8	40	40	800				750					
9	Gault Wm	300	200		10000	300	1000	2	12	1		100		40	2000		6000		2500					
10	Moore John	0			2500	200		8							300				1500	300				
11	McCully James	50			2500	200		2							200				1500	300				
12	Ryan Michael	20			2000	200		2	1	3				20	300				1500					
13	Beale Jefferson	15			1500	200		3		2				12	300				800					
14	Leach Leach Mary Ann	120			2500	150		4	1	2		3	20	12	800		100		300					
15	Vassar Levi	115			3000	300		2		4		7		20	300		100		300	100				
16	Leahman Robert	80			3000	200		2						7	250				800	600				
17	Leahman Geo J	105		2	2500	200		4	1			1		4	300				300	200				
18	Moore John W	40			1200	300		5		20				6	600		170		750					
19	Beaufield Harrison	60	140		6000	300	200	3		4	4	6		10	600		400		100					
20	Beaufield Josiah	30	60		2700	300		2	3	2		2		10	800				800					
21	Poyor Geo W	200	200		10000	200		10	2	2		12	15	50	2000		200		1200	150				
22	Burke James M	40			1600	100		2		2		2		20	300		100		1500					
23	Leahman James	10			300	100		3		1				9	300				200					
24	Thomson Wm	157			6500	1500	150	5	3	6	2	8		30	1200		150		1000					
25	McGowan Hugh	40	40		1000	250		5		3			4	12	300		70		800					
26	Poague Jonathan	175			6000	300	300	17	3	7		6	37	30	2000		140		750	20				
27	Leahman James	70			2000	100		8	3	3		6	6	30	1200		100		700					
28	Adkins Lemuel	115			5000	1000		2	2		2	8	10	300		200		800	300					
29	Robinson Saul	60	100		2700	200		5	4	5		20	28	40	1200		250		800	100				
30	Brooks Abel B	40			1600	40		4						4	500		100		900					
31	Webb Henry	80			2000	100		20		4		8	16	40	1000		170		375	75				
32	Smith John	70			2500	100		2		2		10		20	500				375	30				
33	Bailey Ezekiel	160			3000	100		4		2		2		18	300		100		100	90				
34	Moore Leavin	18			300	200		1	1	2				2	200				250	25				
35	Garvin Wm	477	70		2500	100		5		3		13	7	25	700		130		800	25				
36	Moore James W	60	60		2500	100		6		3	2	10	13	20	900		50		500	50				
37	Harrison Ransom	75			2500	100		2			2	1			200				450					
38	Berkey Edward	100	160		2200	100	300	5		5		10		8	1000		100		1200	300				
39	Conrydolph John	75			3750	100		4		2				2	400				2000					
40	Gurry Mrs S	340			17000	500	350	15	7	10		15	35	60	3500		1000		2000					
		5482	2341	2	24800	985	12200	189	64	112	46	444	352	873	42400		10570		38330	3315				

State of Nev, enumerated by me on the 11th day of July, 1870.
Jas Huntington, Ass't Marshal.

YEAR ENDING JUNE 1, 1870.

	Cotton. Bales (450 lbs.)	Wool. Lbs.	Peas and Beans. Bush.	POTATOES.		Orchard products. Dolls.	Wine. Gallons.	Produce of Market Gardens. Dolls.	DAIRY PRODUCTS.			Hay. Tons.	SEED.		Hops. Lbs.	Hemp. Tons.	Flax. Lbs.	Flaxseed. Bush.	Silk cocoons. Lbs.	SUGAR.			Molasses. Gallons.	BEES.		Forest products. Dolls.	Value of Home Manufactures. Dolls.	Value of animals slaughtered or sold for slaughter. Dolls.	TOTAL VALUE. Dolls.	
				Irish. Bush.	Sweet. Bush.				Butter. Lbs.	Cheese.* Lbs.	Milk sold. Gallons.		Clover. Bush.	Grass. Bush.						Maple. Lbs.	Cane. Hhds. (1,000 lbs.)	Wax. Lbs.		Honey. Lbs.						
	25	26	27	28	29	30	31	32	33	34	35	36	37	38	39	40	41	42	43	44	45	46	47	48	49	50	51	52		
1				40		75			10			5															100	700	1	
2				10	5	20																					100	700	2	
3						100						50															1500	3500	3	
4		400	10	100		50			80			20															500	2500	4	
5						100			100																		200	1000	5	
6				50	10	1000	200					100															800	3500	6	
7												80															3000	1000	7	
8		100	5	1000	100			20				10															400	1700	8	
9												60															1000	2000	9	
10			20	100																								1000	1000	10
11			20	100																								1000	1000	11
12				150		500						20																3000	3000	12
13				40																								500	500	13
14		100	100			500																						1000	1000	14
15			5	20																								500	500	15
16				75		200																						1000	1000	16
17						100						20															100	1000	17	
18				75								1															400	700	18	
19						300			250																		500	1000	19	
20																											700	800	20	
21		80	5	20		2000						8															800	2500	21	
22				20					100																			80	700	22
23						15						1															80	500	23	
24				100		300			800			50															100	1000	24	
25		80				200			50			1															125	700	25	
26		90		85					250			15															500	2000	26	
27				10		20			250			7															250	900	27	
28				20		200						1															500	1000	28	
29		60		60																							700	1700	29	
30																											400	500	30	
31		40	1	75		100			200			1															200	1000	31	
32				15					100																			400	600	32
33				20		100																						400	500	33
34																												200	500	34
35		20		75					250			5																340	400	35
36		80		70		200			300			7																700	1200	36
37			5	20			50		400																			30	500	37
38				80		700			200																			240	1800	38
39			5	20		500			100																			240	700	39
40		180		100		200			500			20																300	3000	40
	110	46		2486	115	300	200	70	3610			443															17155	53200		

* This will include only such cheese as is made upon the farm. Milk sent to cheese factories will be regarded as milk sold off the farm.

JAN 19 1871

SCHEDULE 3.—Productions of Agriculture in *Liberty Township*, in the County of *Delaware*

Post Office: *Liberty Mo*

Name of Agent, Owner, or Manager.	ACRES OF LAND.			PRESENT CASH VALUE.		Total amount of wages paid during the year, including value of board.	LIVE STOCK, JUNE 1, 1870.								PRODUCE DURING THE YEAR.									
	Improved.	UNIMPROVED.		Of farm.	Of farming implements and machinery.		Horses.	Mules and Asses.	Milch Cows.	Working Oxen.	Other Cattle.	Sheep.	Swine.	Value of All Live Stock.	WHEAT.		Rye.	Indian Corn.	Oats.	Barley.	Buckwheat.	Ties.	Tobacco.	
		Wood-land.	Other unimproved.												Dolls.	Dolls.								No.
1	2	3	4	5	6	7	8	9	10	11	12	13	14	15	16	17	18	19	20	21	22	23	24	
<i>Proyer Joseph D</i>	160			8000	250	360	6	4				15	25	600		210		800						
<i>Woods Franklin</i>	60	160		10000	200		12	2						12	300		1000	150						
<i>Franklin Lawrence</i>	30			600	50		2	1						8	200		200							
<i>Keyler Jacob</i>	30			700	100		4	1	2		2	4	18	500		50		200						
<i>Amber A B</i>	200			10000	2000	600	2		4		6		8	400		100		1400	100					
<i>Kornau Timothy</i>	40			1600	100		3		3		3	10	12	400		100		500						
<i>Smith Peter B</i>	60			2000	100		11	1	1					1000		100		1200						
<i>Caffery James</i>	20			600	100		8		2		4		5	400				1000						
<i>Bennett John D</i>	300			15000	200		5	3	1				8	600		200		2000	100					
<i>Winters Abijah</i>	300	260		25000	3000	3600	3	15	10		40		50	500		400		5000	5000	400				
<i>Winters Wm W</i>	100	140		8000	300	400		3	2				12	300		200		1900	300					
<i>Walter Lealib</i>	180			4000	100		3		2		8		8	400				1000	200					
<i>Walter Jacob</i>	35	45		2400	100	100	3		2		8		8	300				1500	60					
<i>Wright Ralph</i>	20			800	100		2		1				6	200				700	20					
<i>Howard John</i>	20			800	100		2		1				3	200				600	70					
<i>Cooper James</i>	20			800	100		1		1				5	150				800	30					
<i>Wiley Daniel</i>	40			1600	100		1	2	2				10	300		200		700	100					
<i>Winters Jack</i>	80			3000	200		2		2				15	200		200		1500	200					
<i>Winters Andrew</i>	80			3000	250		3	1	3				20	350		180		1400	150					
<i>Thomas George</i>	50			2500	200		2		2				20	250		120		1400	100					
<i>Wright Wm</i>	10			400	100		1						2	100				80	100					
<i>Wright Wm</i>	80			3000	150		4		2				10	400		100		1200	100					
<i>Wright Wm P</i>	30			1200	150		2		2				10	300				1500						
<i>Wright Wm</i>	50			2000	100		2		2	2	2		7	400				800						
<i>Sharon Christian</i>	30	160		8000	200				1	4			15	400				1500						
<i>Wright Robert H</i>	40			800	100		2		1	2			4	200				500						
<i>Wright Maria</i>	60	17		1000	100		1	1	2	2	3	11	17	500		200		500	30					
<i>McLearney James</i>	80			2000	100		5		1		8	30	25	1000		120		400				50		
<i>Wright John S</i>	170			3000	250		6	6	4		12	20	20	2000		385		750	335					
<i>Wright Wm</i>	170			4000	200		2		2		10		20	600		200		500	200					
<i>Griffith Jacob A</i>	140			3600	300		15	1	5			9	15	2500		200		1000	80					
<i>Wright David</i>	30			1000	100		2		8		1		4	500		60		150	90					
<i>Wright Benj R</i>	200			10000	300		9	2	8		11	12	25	1800		141		1000	180					
<i>Wright Jas W</i>	120			6000	150		4		8	2	4	20	20	1000		60		500						
<i>Wright Wm W</i>	240	40		14000	600		4	1	6		5		60	1500		500		500						
<i>Wright Levi</i>	170			8500	200		14		3		8	6	9	2000		60		200	80					
<i>Wright Jacob</i>	18	100		6000	200		2		2		2		14	500				380	100					
<i>Wright Nathaniel J</i>	80			9000	300		2		3		5		8	800				400						
<i>Wright James</i>	120			6000	200		10		2		8		10	1500		75		1200	100					
<i>Wright John S</i>	40			1000	600		3	2	1		3	4	4	700		100		2000	100					
				192900	12050	5060	150	29	94	12	133	141	552	26600		427		3965	3323				50	

State of Missouri, enumerated by me on the Thirtieth day of July, 1870.

James Huntington, Ass't Marshal.

YEAR ENDING JUNE 1, 1870.

Cotton.	Wool.	Peas and Beans.	POTATOES.		Orchard products.	Wine.	Produce of Market Gardens.	DAIRY PRODUCTS.				SEED.		Hops.	Hemp.	Flax.	Flax-seed.	Silk cocoons.	SUGAR.		BEES.		Forest products.	Value of Home Manufactures.	Value of animals slaughtered or sold for slaughter.	TOTAL VALUE.		
			Irish.	Sweet.				Butter.	Cheese.*	Milk sold.	Hay.	Clover.	Grass.						Maple.	Cane.	Wax.	Honey.					Dolls.	Dolls.
25	26	27	28	29	30	31	32	33	34	35	36	37	38	39	40	41	42	43	44	45	46	47	48	49	50	51	52	
	100		20		30			20		25																	330	1500
			20							5																	200	800
			10		400			100																			100	700
			10		50			100																			150	500
	25		40		10			500		10																		1000
	25		40		20			300																			300	1000
			20					100																			300	600
			20					300																			100	300
			30					100																			300	400
								700		50				2													1500	7000
			40		20			200		10																	500	1000
			20					200																			240	800
								250																			240	1000
			10																								100	500
			20					20																			150	700
					20			100																			140	750
			60					200						2													100	700
			25					200						4													200	1500
			60					150						10													300	1500
			20					100																			100	800
			20					80																			100	500
			15					100																			200	700
			25					150																			170	600
		5																									180	500
			50					100																			200	600
			20																								100	500
	40		40		20			50																			175	700
	50		40		20			100						5													200	800
	150		30		100			300						6													1500	3000
					100																						200	400
	80		15		30									2													200	1400
	120		20		500			100						10													300	400
	60		40		200			40																			500	1200
			30		400			150						15													200	1000
	20		5		400			100						2													50	1200
			50		300			200						8													400	1200
					200			200						12													300	1200
			20		200			250																			300	1000
			5		30			100						5													200	1200
			20		300			100						12													200	1000
	610		15		935			3810		450				5910													10975	46550

* This will include only such cheese as is made upon the farm. Milk sent to cheese factories will be regarded as milk sold off the farm.

SCHEDULE 3.—Productions of Agriculture in Liberty Township, in the County of Delaware

Post Office: Liberty, Mo



Name of Agent, Owner, or Manager.	ACRES OF LAND.			PRESENT CASH VALUE.		Total amount of wages paid during the year, including value of board.	LIVE STOCK, JUNE 1, 1870.								PRODUCE DURING THE YEAR.									
	Improved.	UNIMPROVED.		Of farm.	Of farming implements and machinery.		Horses.	Mules and Asses.	Milk Cows.	Working Oxen.	Other Cattle.	Sheep.	Swine.	Value of all live stock.	WHEAT.									
		Wood-land.	Other unimproved.												Dolls.	Dolls.	No.	No.	No.	No.	No.	No.	No.	Dolls.
No.	No.	No.												Bush.	Bush.	Bush.	Bush.	Bush.	Bush.	Bush.	Lbs.	Lbs.		
1	2	3	4	5	6	7	8	9	10	11	12	13	14	15	16	17	18	19	20	21	22	23	24	
Summers J. W. H.	320			1700	300	600	7	7		16	80	35	2500		200		750	100						
Thompson Olin P.	152			7000	200		2	4		0	48	27	800		225		750	185						
Waller's Saml F.	100			3000	100		2	1	3	0	10	12	700		100		800	100						
Brown Leavins W.	84			4400	120		4	3		3	5		600				400							
Patterson B. A.	120			6000	200		5	2					14	900		125		1500	350					
Lewis's Leabail B.	160			8000	300		3	3	2	8			25	1000		180		700	200					
Thomasson W. D. F.	35			2500	150		1	3					30	600				1200						
Baker Leabail W.	300			15000	200		5	6		6	25	20	1300		100		1200							
Amberdale Geo	200			10000	300		10	3	2	9			60	2000		600		800	200					
Rice J. W.	120			6000	100		1	2	3				35	300		20		200	200					
James David W.	60			3000	100		2	1	3				10	400				750	200					
Shewing James	200			12000	200		5	2		3			30	600		200		700	200					
Reynolds James	43			2000	100		3	3		2	5	13	300		40		250	200						
Pickel Edward	316			18000	700		9	4		7	35	40	1800		100		1500	300						
Went Edward	87			4000	300		4	3		10	10	30	700		100		300	100						
Walt Christophel W.	133			6000	100		1	1	2		3	13	500		25		100	50						
Peters Ira	400			16000	400		7	7	4		8	25	300	2000		300		800	400					
Boston Benj.	100			4000	150			2	2		2		10	300		100		500	100					
Summers J. W.	200			10000	150		3	3		5	18	14	1000		500		200	50						
Griffin Jas. H.	204			10000	200		7	2	2		5	10	18	1200		300		200						
Johnson Ab. C.	211			10000	150		6	2		1		18	1000				1600	350						
Shackelford Richard	320			10000	150		8	4	4	2	3	50	100	2500		400		3500	320					
Dykes James	110			5000	100		2	1		3		10	400		100		1500	50						
Harrison Jacob J.	160			7000	100		10	1	2		4	40	150	2000		200		2000	200					
Bush Leabail	120			6000	100		3	3		2	40	150	2000		100		1700	75						
Riley Wm.	120			6000	100		2	1	2				10	600				1200						
Riley Lewis	200			10000	100		4	4	2		20	20	20	1800		150		1500						
Phelps Anthony	60			3000	100		5	2	2				8	300				2000	100					
Wheeler Andrew	40			1600	100		3	2		2	11	16	1200		50		600	300						
Riley Wm. J.	120			6000	100		4	2	2		2	35	16	1600		200		1000	100					
Barley Joseph	260			13000	200		9	2		4			25	1100		200		2000	100					
Morris James W.	80			4000	100		4	2		3	8	19	1000		70		750	100						
Riley Alfred W.	300 340			3000	300	500	12	3	8	2	25	120	70	3500		200		3000	100					
Wickham Geo W.	375			15000	200		14	6	8		20	50	50	4000		175		3500	100					
W. G. James James B.	160			8000	200		9	2	3		5	50	19	2000		250		1200						
Hammur Geo W.	100			3000	100		4	1		1	6	8	600		150		1000							
Rouse Egbert	260			12000	100		9	1	6		9	23	40	2000		250		1000	200					
Walt Geo B.	20			1000	50		2	2		2			20	400		150		750						
Bridges Franklin	160			7000	100		5	4		2	20	60	300		275		3500	200						
Major Mary L.	240			1400	200		7	2	8		69	30	40	2500		300		2000	200					
		6764	340	298500	1100	1100	196	46	120	8	242	1052	1050	45200		6135		45250	3230					

State of Mo, enumerated by me on the 19 day of July, 1870.

Wm. H. Hanning, Ass't Marshal.

YEAR ENDING JUNE 1, 1870.

1	25	26	27	POTATOES.		30	31	32	DAIRY PRODUCTS.			36	SEED.		39	40	41	42	43	SUGAR.		46	BEES.		49	50	51	52											
				Irish.	Sweet.				Orchard products.	Wine.	Produce of Market Gardens.		Butter.	Cheese.*						Milk sold.	Hay.		Clover.	Grass.					Flax.	Flax-seed.	Silk cocoons.	Maple.	Cane.	Molasses.	Wax.	Honey.	Forest products.	Value of Home Manufactures.	Value of animals slaughtered or sold for slaughter.
1		300		50		600					400		12															1100	2000	1									
2		120	5-	20		500					300		5-															600	1500	2									
3				60		300					100		20															200	1400	3									
4				40		300					200																	200	1800	4									
5				80		300					200		5-															400	2400	5									
6				20												2												200	3000	6									
7		100		40		300					300		5-															200	2900	7									
8				40		300					300		3															500	1700	8									
9				200		40					350		4															700	2200	9									
10				30		150					200		5-															500	1800	10									
11				20		100					200		4															300	1700	11									
12				30		200					100		5-															400	1800	12									
13		12		15							150																	200	1200	13									
14		150		40	15	700					300		30			3												400	1500	14									
15		50		40	10	40					200		2															250	1200	15									
16		30		40							200		4															200	1400	16									
17		150		70		30					300		5															400	1800	17									
18				40							300		6															200	400	18									
19		70				40					300		1															300	700	19									
20				20		300					300																	400	800	20									
21				30		400					250																	675	1700	21									
22		200		60		100					300		10															500	2500	22									
23				40							100																	150	700	23									
24		300		60		100					200																	180	1200	24									
25		200		50							200																	200	1200	25									
26											200		10															200	2000	26									
27		75	5-	20							300		30															250	1000	27									
28				20							100																	150	1000	28									
29		35		50							300		10															200	700	29									
30		100		60		100					200		6															200	900	30									
31		150		70		100					200		3															300	1200	31									
32		200		40		100					200		6															200	1700	32									
33		200		60		120					400		12															300	500	33									
34		200		50		200					700		20															250	3500	34									
35		250		50							300		15															300	1800	35									
36		100		25		100					100		5															100	700	36									
37		100		40		60					300		4															300	1500	37									
38				20		25					200																	100	700	38									
39		200		15							200		15																175	1500	39								
40		200		100		20					300		10															1500	2500	40									
		3350	10	1945	25	5345					9950		280			5												15300	61100										

* This will include only such cheese as is made upon the farm. Milk sent to cheese factories will be regarded as milk sold off the farm.



SCHEDULE 3.—Productions of Agriculture in Liberty Township, in the County of Lucas

Post Office: Liberty Mo

1	ACRES OF LAND.			PRESENT CASH VALUE.		7	LIVE STOCK, JUNE 1, 1870.								PRODUCE DURING THE											
	2	UNIMPROVED.		5	6		8	9	10	11	12	13	14	15	WHEAT.		18	19	20	21	22	23	24			
		3	4												16	17										
1	80			1000	100		6	2	3		3	1	5	1500		50		1200	50							
2	80			1000	75		2	2	1				25	600		50		1000	200							
3	200			800	200	200	7		5		17	38	30	200				3000	100							
4	114			600	200	200	3		4		8		30	1400		70		1000								
5	200			800	100		4	1	4		7	20	80	1500		50		2000	250							
6	110			600	100	200	4		4		7	9	40	1400				2500	150							
7	141			700	200		10	7	5		20		12	2500				1200	80							
8	200			1000	200		1	2	4		6	6	60	1500		200		1500	80							
9	80			400	100		5	6	2		20	6	70	300		200		1600	100							
10	245			1000	100	200	10		4		14	28	40	300		200		1500	100							
11	20			1000	20		1		1					150				300								
12	460			2200	200	400	10	3	4		75	46	40	5800		200		2500	200							
13	225			1100	200		4	5	6		25	20	12	2000		600		2000	60							
14	200			1000	100		9	1	5		13	10	5	1800				3000	150							
15	200			1000	100		4		2		20	8	20	1700		180		800								
16	227			1000	100		12	18	4		4	20	100	4500		150		3800	300							
17	60			300	100		2	1	2		2	9	35	800		150		2000	100							
18	40			200	100		3	1					10	400		20		500	100							
19	100			500	600		3		2		3	5	7	800				700								
20	87			200	100		5		2		2		24	1100		70		600	200							
21	131			500	100		2		3		18	30	25	1300		60		1400	150							
22	200			1000	1000		12		2		5	12	40	2000		300		1500	200	100						
23	106			500	100		6		3		1	12	35	1400		200		2000	50							
24	24			1200	100		1		2		4		8	400		60		300								
25	40			200	100		5		1		1	35	6	700				1000	40	60						
26	100			800	200	200	8	1	4	4	12	25	30	2200		200		200								
27	40			200	100		2		2		2	10	15	600		100		1000	100							
28	1000			500	300		10		4		20	40	75	3000		300	1000	200	500	300						
29	140			800	200		4		3		10		20	1200		400		200								
30	160			800	200		8	3	4		9		80	2500		250		1000	200							
31	1000			3000	300		8	10	10		30		100	1400		500		2000	1000							
32	247			1200	200		7		12		19		50	2000		100		1500	200							
33																										
34																										
35																										
36																										
37																										
38																										
39																										
40																										

6295 281800 6295 1900 178 63 116 4 397 386 1119 65800 5055 100 608 4960 460


State of Mo, enumerated by me on the 17 day of August, 1870.

Jas J. Huntington, Ass't Marshal.

YEAR ENDING JUNE 1, 1870.

Cotton.	Wool.	Peas and Beans.	POTATOES.		Orchard products.	Wine.	Produce of Market Gardens.	DAIRY PRODUCTS.			Hay.	SEED.		Hops.	Hemp.	Flax.	Flaxseed.	Silk cocoons.	SUGAR.		Molasses.	BEES.		Forest products.	Value of Home Manufactures.	Value of animals slaughtered or sold for slaughter.	TOTAL VALUE.					
			Irish.	Sweet.				Butter.	Cheese.*	Milk sold.		Clover.	Grass.						Maple.	Cane.		Wax.	Honey.					Dolls.	Dolls.			
Bales (50 lbs.)	Lbs.	Bush.	Bush.	Bush.	Dolls.	Gallons.	Dolls.	Lbs.	Lbs.	Gallons.	Tons.	Bush.	Bush.	Lbs.	Tons.	Lbs.	Bush.	Lbs.	Hds. (1,000 lbs.)	Gallons.	Lbs.	Lbs.	Dolls.	Dolls.	Dolls.	Dolls.						
25	26	27	28	29	30	31	32	33	34	35	36	37	38	39	40	41	42	43	44	45	46	47	48	49	50	51	52					
	750		50		100			300			10															400	1200	1				
			20					100			5																150	600	2			
	150		40	25	200			500			15																300	1500	3			
	300		80		500			200			5																800	2500	4			
	100		40		100			200			20																500	3000	5			
	40		40					200			8																300	2000	6			
			00		600			200			2																200	1000	7			
	30		40		600			400			7																300	1800	8			
	100		40		100			600			5																400	2000	9			
			20		10			80																			500	3000	10			
	200		40	20	200			400			20																1000	3000	11			
											12																700	2000	12			
											12																	800		13		
											10																	2500		14		
											8																	2500		15		
	100		40	20	300			400			4																2000		16			
																												2000		17		
																												1500		18		
																												600		19		
																												600		20		
																												900		21		
																												3000		22		
																												900		23		
																												700		24		
																												800		25		
																												1200		26		
																												500		27		
																												3000		28		
																												900		29		
																												1200		30		
																												6000		31		
																												3000		32		
																														33		
																														34		
																														35		
																														36		
																														37		
																														38		
																														39		
																														40		
	1000		400	60	2900			3190			143																				5550	64100

* This will include only such cheese as is made upon the farm. Milk sent to cheese factories will be regarded as milk sold off the farm.



SCHEDULE 3.—Productions of Agriculture in Liberly Township, in the County of Delaware, in the

Post Office: Liberly Md

Name of Agent, Owner, or Manager.	ACRES OF LAND.			PRESENT CASH VALUE.		Total amount of wages paid during the year including value of board.	LIVE STOCK, JUNE 1, 1870.								PRODUCE DURING THE YEAR.									
	Improved.	UNIMPROVED.		Of farm.	Of farming implements and machinery.		Horses.	Mules and Asses.	Milch Cows.	Working Oxen.	Other Cattle.	Sheep.	Swine.	Value of all live stock.	WHEAT.		Rye.	Indian Corn.	Oats.	Barley.	Buckwheat.	Rice.	Tobacco.	
		No.	Wood-land.												Other unimproved.	Dolls.								Dolls.
1	2	3	4	5	6	7	8	9	10	11	12	13	14	15	16	17	18	19	20	21	22	23	24	
Hill Henry	160			8000	200		2	3	3		10		45	1200		100		2000	100					
Craws Adams	10			2000	150		1	2	2			10	12	500				1000	100					
Morris David W	10			2000	150		3	4	1				3	400				1000	100					
Drake Charles	230			11500	150		3	7	2		5	4	18	1000		50		500						
Kidd John	480			24000	300	1000	14	4	5		36	200	30	7000		500		2500	1000					
Lamb Arlindo	40			2000	100			2	1		1		4	250		100		1000	100					
Kings Burtis P	160			8000	150		5	1	5		12		14	1000		200		1500	300					
Petty Mackinon	120			6000	150		2	2						400		150		1200	100					
Robertson Andrew	680			27200	300		18	11	10		42	25	50	5000		500		2000	200					
Sullivan Arthur G	120			4800	150		5	1	2		1		4	400	50			1200	400					
Robertson Robt G	120			4800	100		4	2	3		11		20	500		100		1200	100					
Lambert Isaac	80			3200	50		2		1		1		19	300				1000	100					
Morris Warren	120			6000	150		8		3		4		50	1500		400		1400	300					
Bulow Elisha	140			7000	150		2	6	4		5		50	2000		200		1500	100					
Mads Pleasant	70	13		4000	200		8		2		3	30	40	1500				1500	300					
Martin John R	215			8600	200	500	9	1	4		4	12	40	1600		150		1600	300					
Mads William	90	40		6500	200		5	3	9		3	30	18	1500		200		2000	400					
Stevens Edward	80			2500	100		7	9	5	2				1500				1000	100					
Bradford John C	357			16850	300		7	9	5		4	8	50	2500		200		1500	100					
Mads Jordan	20			1400	50		3							300		100		500	100					
Bayer Victor	20			1200	100				2		2		4	100				300	100					
Hoppe Christopher	120			9000	100		3		4	2	2	14	20	1200		100		1000	150					
Ellis Wiley	120			8500	150		4	1	5		8		10	800		100		1000	100					
Walt David	20			2000	100		1		1					300				700						
Mads Lemuel R	320	320		25200	300		13	1	4		8	40	40	2500		300		1500	100					
Raney David	90			2000	100		3	1	2		2	5	7	1000				300						
Lyon Andrew F	83			4000	200		4	1	3		18	8	7	1100				750	100					
McConnell Scott	42			2000	50		4	2	1		4	7	14	1500		50		750						
Davis Patrick	38			1500	100		2		2		2		12	700		40		1000	100					
Zales James	20			1000	100		2		2		1	12	1	800		100		1000						
Martin John R	100			6000	100		2	1	2		2	6	10	750		100		1000	100					
Hyke Eliza	86			4500	200		2		2		1	30	15	600		140		300	160					
Hartman W E	120			8000	200		7		4		3	35	25	2000		200		600	300					
Stearns Sarah	80			4000	150		7		3		17	20	22	1500		200		1200	200					
Stearns Pittsburg	40			2000	100		4	3	3		6	20	20	2000		150		1400	100					
Wright Sidney H	160			6000	100		2		4	2	6	20	40	1600		150		1500	150					
Fightmaster Nest H	20			800	50		2						1	200		50		1000						
Frederick	20			500	50		2				2			200		75		1400	100					
Thomson Marshall				10000	150		6	1	2		12		35	2000		50		1200						
Bulow Elisha	200			10000	200		6	4	4		7	25	30	1500		40		1500						

5181 373 26072 6305 1500 192 69 11 6 240 552 211 5200 50 4795 45320 54100 4795 50


State of Mo, enumerated by me on the 26th day of July, 1870.

Jas Huntington, Ass't Marshal.

YEAR ENDING JUNE 1, 1870.

	Cotton. Bales (450 lbs.)	Wool. Lbs.	Peanut Beans. Bush.	POTATOES.		Orchard products. Dolls.	Wine. Gallons.	Produce of Market Gardens. Dolls.	DAIRY PRODUCTS.			Hay. Tons.	SEED.		Hops. Lbs.	Tannin. Tons.	Flax. Lbs.	Flax seed. Bush.	Silk cocoons. Lbs.	SUGAR.		Molasses. Gallons.	BEES.		Forest products. Dolls.	Value of Home Manufactures. Dolls.	Value of animals slaughtered or sold for slaughter. Dolls.	TOTAL VALUE.		
				Fresh. Bush.	Sweet. Bush.				Butter. Lbs.	Cheese.* Lbs.	Milk sold. Gallons.		Clover. Bush.	Grass. Bush.						Maple. Lbs.	Cane. Hhds. (1,000 lbs.)		Wax. Lbs.	Honey. Lbs.				Dolls.	Dolls.	
	25	26	27	28	29	30	31	32	33	34	35	36	37	38	39	40	41	42	43	44	45	46	47	48	49	50	51	52		
1				40		150			200			5-															500	2000	1	
2		35-		75-		100		200	100			2															300	700	2	
3				20				200	100			5-															200	600	3	
4		20		40		60			200			6															300	1000	4	
5		1000		100	25-	200			600			25-															1000	3000	5	
6				20					100			2															100	600	6	
7				50		100			300			10															300	1800	7	
8				25-								5-															180	600	8	
9		120		100		1000			1000			20															1500	3800	9	
10				80		50			150			20															150	800	10	
11				20		100			150			10															150	1000	11	
12			5	25-					100			5-															100	600	12	
13			4	50		100			200			15-															300	1800	13	
14				25-		100			300			6															300	1200	14	
15		100		30					300			5-															200	1900	15	
16		20		25-		600			300			10															300	2500	16	
17		100		80		100			400																		200	1500	17	
18		50		50		100																					150	800	18	
19		50		80		500			200			18-															1500	2500	19	
20				300																							50	500	20	
21			20	25-	20	50		20	200																		50	600	21	
22				100		200			300			5-															300	1500	22	
23				50		100			200			6															300	1500	23	
24				25-		100			100																		200	800	24	
25		200		50		500			300			50													200		1000	6000	25	
26		20		25-					150																		100	900	26	
27		25-		15-		20			200			2															150	1000	27	
28		25-		20		50			180																		100	1500	28	
29				30		10			150			0															100	500	29	
30		30		25-					100																		100	1200	30	
31		40		85-					100																		75	900	31	
32		60		40		400			200																	30	150	1200	32	
33		160		40		40			300			50															200	1800	33	
34		100		25-		100			300			20															200	1700	34	
35		100		30		100			300																		300	1500	35	
36		100		40		100			300			5-															150	1200	36	
37				20																								75	700	37
38				20																								100	900	38
39		50	5-	30		200			300			5-															200	1200	39	
40		100	5-	40		150			500			5-															300	1400	40	
	2575	39	1800	45	5350			4200	8150			914													230		1200	53400		

* This will include only such cheese as is made upon the farm. Milk sent to cheese factories will be regarded as milk sold off the farm.



SCHEDULE 3. Productions of Agriculture in Liberty Township, in the County of Selma

Post Office: Liberty Mo

Table with columns: Name of Agent, Owner, or Manager; ACRES OF LAND (Improved, Wood-land, Other unimproved); PRESENT CASH VALUE (Of farm, Of farming implements and machinery); LIVE STOCK, JUNE 1, 1870 (Horses, Mules and Asses, Milch Cows, Working Oxen, Other Cattle, Sheep, Swine, Value of All Live Stock); and PRODUCE DURING THE YEAR (Wheat, Spring, Winter, Rye, Indian Corn, Oats, Barley, Buckwheat, Rice, Tobacco).

Summary row at the bottom of the table with handwritten totals for various categories.

State of Mo, enumerated by me on the 27 day of July, 1870.

James Huntington, Ass't Marshal.

YEAR ENDING JUNE 1, 1870.

	Cotton. Bales (50 lbs.)	Wool. Lbs.	Peanut Beans. Bush.	POTATOES.		Orchard products. Dolls.	Wine. Gallons.	Produce of Market Gardens. Dolls.	DAIRY PRODUCTS.			Hay. Tons.	SEED.		Hops. Lbs.	Hemp. Tons.	Flax. Lbs.	Flax seed. Bush.	Silk cocoons. Lbs.	SUGAR.		Molasses. Gallons.	BEES.		Forest products. Dolls.	Value of Home Manufactures. Dolls.	Value of animals slaughtered or sold for slaughter. Dolls.	TOTAL VALUE. Dolls.				
				Irish. Bush.	Sweet. Bush.				Butter. Lbs.	Cheese.* Lbs.	Milk sold. Gallons.		Clover. Bush.	Grass. Bush.						Maple. Lbs.	Cane. Hhls. (1,000 lbs.)		Wax. Lbs.	Honey. Lbs.								
	25	26	27	28	29	30	31	32	33	34	35	36	37	38	39	40	41	42	43	44	45	46	47	48	49	50	51	52				
1				25					300			4			2												200	1000	1			
2			5	30		30			600			8															300	1000	2			
3									200																		100	700	3			
4						100			200			10															200	800	4			
5		40		40		200			400			4															400	1800	5			
6		100		40		100			400																		400	2000	6			
7		100		40		100			1000			10															1000	2300	7			
8		20		40		100			200			5															1500	700	8			
9		200		60		500			300			30															400	2500	9			
10		200		40	10	100			300			10															375	1800	10			
11				20		50			100																		150	600	11			
12				100		200			1000			25															1500	4000	12			
13		100		80		50			200			10															700	1400	13			
14		100		20		100			200			5															600	1000	14			
15				35		1000			300			6															500	2000	15			
16		60		30					250			6															300	1000	16			
17		200		80					200			4															200	800	17			
18				20					200																			150	600	18		
19		200		40		100			200			2															200	800	19			
20				80					300																			200	800	20		
21				100					200																			300	800	21		
22			5	80					200																			200	600	22		
23		200	7	40		40			400			10															300	7000	23			
24		15	20	20		20			200																		100	700	24			
25		30	10	10					300																		150	700	25			
26		16	5	80					200																		100	650	26			
27		35	2	50					200			15															200	900	27			
28		20		20					100																		100	700	28			
29		10		25					100																		100	800	29			
30		100		25					400			10															300	1500	30			
31		30		30					200			5															300	1500	31			
32																														32		
33																														33		
34																														34		
35																														35		
36																														36		
37																														37		
38																														38		
39																														39		
40																														40		
	1766	54		1240	11	2400			9250			178																			11525	37350

* This will include only such cheese as is made upon the farm. Milk sent to cheese factories will be regarded as milk sold off the farm.



SCHEDULE 3.—Productions of Agriculture in Liberty Township, in the County of Delaware, in the Post Office: Liberty Mills

Name of Agent, Owner, or Manager.	ACRES OF LAND.			PRESENT CASH VALUE.		Total amount of wages paid during the year, including value of board.	LIVE STOCK, JUNE 1, 1870.								PRODUCE DURING THE YEAR.								
	Improved.	UNIMPROVED.		Of farm.	Of farming implements and machinery.		Horses.	Males and Asses.	Milk Cows.	Working Oxen.	Other Cattle.	Sheep.	Swine.	Value of all live stock.	WHEAT.		Rye.	Indian Corn.	Oats.	Barley.	Buckwheat.	Rice.	Tobacco.
		No.	Wood-land.												Other unimproved.	Dolls.							
1	2	3	4	5	6	7	8	9	10	11	12	13	14	15	16	17	18	19	20	21	22	23	24
Duncan James	80	40		2500	250		2		2	8	20	25	500		175		750	100					
Waters Martin	20	20		700	50		1		1				7	100		75		200					
Smith Abner	45	35		2000	275		11	2	3		6	30	28	700		125		750					
Muller Hideo	46	90		3000	200		21	1	3	2	8	25	30	600		300		500	140				
Siggeer William	160	9		6000	100	50	4		6	2	6	18	40	1500				700	500				
Wright Henry	15	62	60	2500	150		6	2	1		6	1	15	1000		52		500	50				
Lee Daniel	30			600	40		1	1	1		1		10	300		60		300	120				
Siggeer Emanuel	90	70	40	5000	300	100	5	6	5	2	15	50	58	2500		300		1200	260				
Robertson Nancy	25	20		800	15		1		1				5	100		75		400	100				
Bransford Alfred	80	25	48	3500	400		4	4	3	2	13	28	30	1500		175		1000	125				
William	120	100	140	5000	325		4	6	2		7		20	1000		225		1250	200				
Michal Elijah	400	387		16000	600	500	6	8	10	8	86	40	150	3000		800		8500	600				
Heardrick Saml.	113			6000	250	200	3		5		11		30	300				600	100				
Stranahan John	70	32		4500	250		3	1	3		8	62	28	800		125		1000	100				
Stennens Halsey	40	20		1000	140		21	21	3	21	17	38	41	650				900	275				
Stapp William	35	15		900	160		1	1	2		6	25	28	250		100		700	160				
McConnell Nancy	35	30		1200	200		21		1		5	20	20	500				500					
Walker John	140	160	60	7000	350		9	7	6	4	43		63	4000		450		2100	500				
Stark Henry	120	180		5000	275		5	4	4	3	31		80	2000		375		2400	360				
Wright Oliver P	53	30		5000	400	175	4		2		4		30	1000				700	100				
Steele Leiza	160	144	96	7500	250		7		6	2	29	34	60	2000		430		1500	450				
Chase Albert	80	40	80	6000	175		21	1	2				30	700		300		1200					
Younger John	60	30		2500	150		4	2	3		9	28	39	800		125		1000	200				
West Bartley	120	60		10000	200		3	21	4		18	40	35	800		180		1500	240				
Boeing William	25	10		1000	100		4	2	1		3	28	29	750		100		800	150				
Leid Elizabeth	40	20		1200	25		21		1		5	15	18	350		68		500					
Webb William	120	120		8000	500		8	4	6	2	10	40	60	2000		368		800	100	180			
Holland Gaddo	15	25		700	30		2		2			20	20	400		75		500	100				
Talbot Madeline	70	90		4500	150	175	4		3		15	30	35	600		275		750	75				
William George	144	16		3000	75	125	5		2	4	18	12	46	700		400		550					
Parsons A C	235	760		14000	140	300	11	8	6		74		90	3500		400		1200	350				
Phillips Gette	120	15		6000			1	4	1	2	10	15	10	950		460		1400	350				
Praden Emanuel	25	20		1000	75		1		1		4	8	10	250		250		400	75				
Rees Garah	160			8500	300		8	2	4		13	40	60	2500		250		3200	275				
Heat George	100	140		9000	75	250	4	1	2				30	1000				1500	100				
Leid Benjamin	80	40		5000	200		5	2	2		6		20	800		400		1000	250				
Collins Simon	240			8000	300	275	7	5	4		22	33	57	1700		400		3000	500				
Arnold Henry	50	40		1200	75		2		2		3	10	13	500		180		600	60				
Sharp Joseph	200	160		7500	500	300	6	8	3	2	10	40	30	300	100	380		2800	290				
David	40	30		1400	300		2		3		5		16	500	60	125		550	180				

2681 2045 554 184200 8350 2450 159 88 124 35 533 450 435 44450 160 8578 49700 7435 180

State of Missouri, enumerated by me on the _____ day of _____, 1870.
Ch. J. J. Loyal, Ass't Marshal.


YEAR ENDING JUNE 1, 1870.

Cotton.	Wool.	Peas and Beans.		POTATOES.		Orchard products.	Wine.	Produce of Market Gardens.	DAIRY PRODUCTS.			Hay.	SEED.			Flax seed.	Silk cocoons.	SUGAR.		Molasses.	BEES.		Forest products.	Value of Home Manufactures.	Value of animals slaughtered or sold for slaughter.	TOTAL VALUE.				
		Bales (150 lbs.)	Lbs.	Bush.	Dush.				Dush.	Dolls.	Dolls.		Dolls.	Lbs.	Lbs.			Gallons.	Tons.		Bush.	Bush.					Lbs.	Tons.	Lbs.	Hds. (1,000 lbs.)
25	26	27	28	29	30	31	32	33	34	35	36	37	38	39	40	41	42	43	44	45	46	47	48	49	50	51	52			
	180		150		150					200											40		100			500	1000			
			60							120																	140	750		
	120		120		100					300											60						400	1300		
	100		140		80					300																	600	1200		
	75		200		250					600																	800	1600		
	60		30							100														60			300	1000		
	40		70							100																	250	700		
	200		130		125					500																	1100	2500		
	40		100							100																	100	600		
	110		220		200					300											100						600	1200		
			160		300					200																	400	1100		
	160		320							1000																	140	3900	10000	
			80		200					500																	75	600	1200	
	250		100		150					300																	550	1500		
	140		75							300																	800	2000		
	100		60							200																	30	500	1200	
	180		80							100																		400	800	
			150		175					600																	125	1600	4000	
			200		200					400																		2400	5000	
			150							200																		600	1200	
	130		225		250					600																	80	2000	3500	
			90							200																		600	1800	
	140		120		300					300																		800	2000	
	160		200							400																		120	700	2400
	115		50							100																		600	1300	
	60		75							100																		400	1500	
	160		225		200					600																		1200	1800	
	80		50							200																		400	1400	
	120		80		275					300																	50	900	1700	
	50		225		100					400																		1500	3000	
			140		235					600																		2000	4500	
	75		250							100																		400	2000	
	30		60							100																		400	1100	
	160		90		350					400																		150	1200	4000
			150		150					200																		700	2000	
			100							200																		500	1800	
	130		300		450					400																		175	1500	4500
	40		60		150					300																		300	1000	
	160		50		250					300																		600	3000	
			100							300																		400	1000	

3311 5235 4630 12100 324 350 495 35640 85650

* This will include only such cheese as is made upon the farm. Milk sent to cheese factories will be regarded as milk sold off the farm.

SCHEDULE 3.—Productions of Agriculture in Liberty Township, in the County of Delaware, in the Post Office: _____



1	ACRES OF LAND.			PRESENT CASH VALUE.		7	LIVE STOCK, JUNE 1, 1870.								PRODUCE DURING THE									
	2	UNIMPROVED.		5	6		8	9	10	11	12	13	14	15	WHEAT.									
		3	4												16	17	18	19	20	21	22	23	24	
Name of Agent, Owner, or Manager.	Improved.	Wood-land.	Other unimproved.	Of farm.	Of farming implements and machinery.	Total amount of wages paid during the year, including value of board.	Horses.	Mules and Asses.	Milk Cows.	Working Oxen.	Other Cattle.	Sheep.	Swine.	Value of ALL live stock.	Spring.	Winter.	Rye.	Indian Corn.	Oats.	Barley.	Buckwheat.	Rice.	Tobacco.	
	No.	No.	No.	Dolls.	Dolls.	Dolls.	No.	No.	No.	No.	No.	No.	No.	Dolls.	Bush.	Bush.	Bush.	Bush.	Bush.	Bush.	Bush.	Lbs.	Lbs.	
1	Grand Amos	120	180		6000	275	4	1	3	2	15	25	40	900		400		2100	250					
2	Boeing Leharted	25	15		600	140	2		2		4	15	25	550		100		500	100					
3	Bush Isaac	75	80		3000	200	4	2	3	2	11	20	30	2000		150		1000	225					
4	" Taylor	60	45		2500	150	2		1		3		15	500		140		750	125					
5	Keens John	50	30		2000	250	4		3			25	45	700		125		700	150					
6	Mobley Thomas	30	20		900	125	2		2		8		25	400		150		650	200					
7	Bush Pleasant	35	25		1200	175	3		2		6	10	20	450		165		800	180					
8	Stapp August	40	30		1400	225	4	2	2				28	700		115		900	225					
9	W. M. Williams	200	100	80	8000	400	400	4	2	4	2	40	28	50	300		275		1700	380				
10	Mans Samuel	80	40		2500	150		2	1	2		8	20	30	600		150		1300	400				
11	Stephens Robert	70	90		3000	250	300	7		3		12	28	35	900		180		1000	250				
12	Blair Elijah	25	30		800	125		2		2		4		15	500		210		500	150				
13	Musely Henry	50	60		5000	150		3		2		4		20	500		175		800					
14	Mandley Henry	50	50		4000	150	20	6		2				28	900				700	150				
15	George Williams	30	30		1000	200		1		1		10	10	250		140		300	100					
16	Lightburne John	90	150		7200	100	450	10	1	3		5	32	26	1500		196		1000					
17	Peter Henry	25	15		800	15		1	1	1		2	10	10	325		120		300	80				
18	Brasler Al	25	45		1000	25		1	1	1		1	15	15	475		80		375	120				
19	Langham John	31			640	75		2		1		2		5	340		100		700	120				
20	Hamm Charles	25			500	40		2		2		2	18	14	400				400	175				
21	Jepson Andrew	35	15		1000	60		1	1	1		3	12	10	400		125		350					
22	Landes Leonard	25	35		1200	100		2		1		2		14	225		120		500	100				
23	Maley John	35	15		1100	50		2		4	8	4	10	15	890		175		250	100				
24	Dinaker Patrick	41			850	75		1	1	2		2	15	10	350		120		600	100				
25	Bradley Margaret	30	20		940	100		1	1	1		1	20	12	425				700	120				
26	Collins Esther	40			1125	80		2		1		2		12	310		200		900					
27	Deer Harriet	30	20		1000	60		2		1		1	5	8	270		75		800	100				
28	Casey Thomas	46	34		1625	40		3		2		2	8	11	410		120		1200	200				
29	Carter William	20	15		800	25		2		1		1	15	10	315		80		500					
30	Armstrong James	30	10		900	60		1	1	2		2	20	12	410		100		800					
31	Martin William	31	19		850	50		2		1		2	10	12	410		125		700	150				
32	Brathwaite John	25	20		1000	40		1	1	1		1		10	415		110		500					
33	Arnall Dan	30	10		600	30		1	1	1		1	15	13	475		130		850	80				
34	Hucker August	20	20		800	100		2		2		3		10	200		60		450					
35	Mung Christian	60	20		1600	120		3	1	1		5	20	25	615		150		1000					
36	Quincy Josephine	40	30		1400	75		2		1		1	15	20	525		135		800	140				
37	Leamon Mariah	25	15		700	40		2		1		2	20	15	375				600	80				
38	Tammam Dick	30	30		900	80		1		1		2		4	100				900	120				
39	Sharp William	40	30		1400	175		2		1		4		15	300		220		900	280				
40	Penney Austin	80	112		2500	120		2		3		9	15	26	500		130		700	300				

1844 1383 192 44330 4100 1170 101 18 71 14 182 456 151 21360 5146 30475 4100 560

State of Missouri, enumerated by me on the _____ day of _____, 1870.
Ch. J. J. Lippel, Ass't Marshal.

YEAR ENDING JUNE 1, 1870.

Cotton. (450 lbs.)	Wool. Lbs.	Peas and Beans. Bush.	POTATOES.		Orchard products. Dolls.	Wine. Gallons.	Produce of Market Gardens. Dolls.	DAIRY PRODUCTS.			Hay. Tons.	SEED.		Hops. Lbs.	Hemp. Tons.	Flax. Lbs.	Flax-seed. Bush.	Silk cocoons. Lbs.	SUGAR.		Molasses. Gallons.	BEES.		Forest products. Dolls.	Value of Horse Manure. Dolls.	Value of animals slaughtered or sold for slaughter. Dolls.	Estimated value of all farm production, including herds, flocks, and additions to stock. Dolls.			
			Irish. Bush.	Sweet. Bush.				Butter. Lbs.	Cheese.* Lbs.	Milk sold. Gallons.		Clover. Bush.	Grass. Bush.						Maple. Lbs.	Cane. Hds. (1,000 lbs.)		Wax. Lbs.	Honey. Lbs.							
																												25	26	27
	100										10																800	2500	1	
	60										3																500	1000	2	
	80										7																600	1500	3	
											8																300	1100	4	
	100										4																800	1600	5	
											5																500	1400	6	
	40										3																400	1200	7	
											8																600	1300	8	
	120				150						16																1000	2700	9	
	90										9																600	2000	10	
	115				100						11																650	1900	11	
											4																300	1000	12	
											6																400	900	13	
											7																550	1200	14	
	45				140						3											80				200	800	15		
	140				200						10															400	1600	16		
											2											100				225	700	17		
											1															300	600	18		
											2															100	600	19		
					100						3											60	100			250	700	20		
											4															80	175	550	21	
											5															225	800	22		
											200															40	40	300	900	23
											125																150	700	24	
											50															30	60	180	800	25
											60																200	1000	26	
	20										40																160	700	27	
											90																60	250	1100	28
											50																200	600	29	
											100																180	1000	30	
											50																225	900	31	
											50																190	700	32	
											100																220	1000	33	
											100																40	180	600	34
											50																	400	1300	35
											50																	300	1000	36
											50																	200	900	37
											50																	80	700	38
											60																	225	1400	39
	50										150																	520	1600	40
970				1065				3780		180										440		280				14195		44500		

* This will include only such cheese as is made upon the farm. Milk sent to cheese factories will be regarded as milk sold off the farm.



SCHEDULE 3.—Productions of Agriculture in Liberty Township, in the County of Selma, in the Post Office: Liberty Missouri

Table with columns: Name of Agent, Owner, or Manager; ACRES OF LAND (Improved, Wood-land, Other unimproved); PRESENT CASH VALUE (Of farm, Of farming implements and machinery); LIVE STOCK, JUNE 1, 1870 (Horses, Mules and Asses, Milch Cows, Working Oxen, Other Cattle, Sheep, Swine, Value of live stock); PRODUCE DURING THE YEAR (WHEAT: Spring, Winter, Rye, Indian Corn, Oats, Barley, Buckwheat, Rice, Tobacco).

Handwritten summary totals at the bottom of the table, including values like 3642, 3284, 205, 155640, 8185, 6475, 127, 46, 407, 513, 1469, 36400, 8810, 57160, 10685, 330.

SCHEDULE 3.—Productions of Agriculture in Liberty Township, in the County of Delaware, in the

Post Office: Liberty Md.



Name of Agent, Owner, or Manager.	ACRES OF LAND.			PRESENT CASH VALUE.		Total amount of wages paid during the year including value of board.	LIVE STOCK, JUNE 1, 1870.								PRODUCE DURING THE YEAR.										
	Improved.	UNIMPROVED.		Of farm.	Of farming implements and machinery.		Horses.	Mules and Asses.	Milk Cows.	Working Oxen.	Other Cattle.	Sheep.	Swine.	Value of All live stock.	WHEAT.		Rye.	Indian Corn.	Ons.	Barley.	Buckwheat.	Rice.	Tobacco.		
		Wood-land.	Other unimproved.												Spring.	Winter.									
	No.	No.	No.	Dolls.	Dolls.		Dolls.	No.	No.	No.	No.	No.	No.	No.	Dolls.	Bush.	Bush.	Bush.	Bush.	Bush.	Bush.	Bush.	Lbs.	Lbs.	
1 Corum Thomas	50	30		1500	140	1200	2	1	2	6	18	20	300		150		700	180							
2 Williams	30			500	130	500	2						150		100		300	140							
3 Suddarth Ira	30	50		1600	200		5		2	4	24	17	600		150		500								
4 Reddish Philip	160	80		8000	500	150	6	4	4	8	16	36	800		375		1500	400							
5 Olesby Daniel	28			560			2		1	2	13	8	300				800								
6 Lehman Nathan	70	90		5600	300	75	1	3	2		30	40	400		250		700	300							
7 Haverly Peter	50	150		9000	100	150	14	1	6	7	35	20	1200	100			500								
8 Keint John W	78	10		3500	150	160	2	1	1	12	25	30	600	110	100		250								
9 Long Jesse L	50	75		6000	140	200	2	2	3			50	1000		475		1000	100					300		
10 Foley John	45	75		2400	500	250	7	25	3	10		80	5000		300		2000								
11 Telling Albert	60	100		6500	100		6		4	4	35	25	500	30			400	60							
12 Arnold David	16			320	125		2						150				500								
13 Brown Joseph	100	180		14000	200	300	6	3	5	25		125	1000				1500	700							
14 Major Walter	60	20		1600			2		1	16	15	30	500				300	200							
15 Deering Matthew	160	70		8000	300	150	3		2	2		25	500				1000	400							
16 Griffith Ambrose	10			1500			2	1	1				600												
17 Casper Benjamin	30	10		800			1		1	2		20	350				500	200							
18 Thomas	30	10		800			1		1			5	100				150	100							
19 Wilson Andrew J	160	70		8000	175	400	8	2	5	8	21	80	2000		195		1000	200							
20 Courtney J B	80	80		10000	125	175	9	1	6	7		25	1000				2000								
21 Satchwell W	55	12		1200	10		2		2	2	17	18	300				100						100		
22 Jenkins Joseph	50			1500	150		1	2	2	2	30	40	700				300								
23 Butler Thomas	80			2000	200	160	3	1	4	13		50	1200				350	70							
24 Sauer Henry J	200	200		10000	120	200	3	2	6	3		20	500		400		2000	300							
25 Mackey Sam	17			350	175		2		2	4		10	300				400								
26 McKinley John	130	54		5020	350	300	7		2	16	70	40	2000		180		600	400							
27 Buckley Henry	35			700	180		2		2	8	40	30	500		60		500	80							
28 Keith Sidney	30			750	125		2		2	6		15	350		120		700	120							
29 Warren Isaac	20			400	25		1	1	1				175				500	100							
30 Hynes James	80	160		12000	300	300	6	6	3	2	11	35	12000		300		750	150							
31 Lambert Will J	90	170		8000	400	150	7	2	5	6	15	40	3000		150		800	160							
32 Wilson Jacob	110	120		8000	350	200	4	3	3	7	20	25	800		180		1800	340							
33 Mott Jack	25			500	140	175	2		1	4	15	15	350				250	120							
34 Jones James	70	130		3500	225	200	3		3	2		25	300		200		700	300							
35 Davis John	120	160		8000	450	175	3	2	4			18	4000		300		1600	500							
36 Ward David	15			375	100		4	1	2			30	35	600			400	175							
37 Bush Mercedes J	110	90		4000	120	250	3	4	3			28	2400		240		1000	250							
38 Raymond J	90	160		3000	300	125	3		5	2	7	36	4000		320		1750	400							
39 Samuel	40	15		1000	200	150			2			10	25	500		90		250	100						
40 Haverbaugh Patrick	50	80		1000	140	100			2			10	20	150		75		600	200						

2714 2401 4695 16147 6945 4695 141 68 107 12 211 656 1213 34225 240 4410 3050 6715 400

State of Missouri, enumerated by me on the _____ day of _____, 1870.

Ch. J. J. Reynolds, Ass't Marshal.

YEAR ENDING JUNE 1, 1870.

Cotton.	Wool.	Pens and Deans.	POTATOES.		Orchard products.	Wine.	Produce of Market Gardens.	DAIRY PRODUCTS.			SEED.			Hops.	Hemp.	Flax.	Flax-seed.	Silk cocoons.	SUGAR.		Molasses.	BEES.		Forest products.	Value of Home Manufactures.	Value of animals slaughtered or sold for slaughter.	TOTAL VALUE.	
			Irish.	Sweet.				Butter.	Cheese.*	Milk sold.	Hay.	Clover.	Grass.						Maple.	Cane.		Wax.	Honey.				Dolls.	
Bales (50 lbs.)	Lbs.	Bush.	Dush.	Dush.	Dolls.	Gallons.	Dolls.	Lbs.	Lbs.	Gallons.	Tons.	Bush.	Dush.	Lbs.	Tons.	Lbs.	Bush.	Lbs.	Lbs.	Hbds. (1,000 lbs.)	Gallons.	Lbs.	Lbs.	Dolls.	Dolls.	Dolls.	Dolls.	
25	26	27	28	29	30	31	32	33	34	35	36	37	38	39	40	41	42	43	44	45	46	47	48	49	50	51	52	
1	60	60	25	100			150				4										25				200	1520	1	
2																											600	2
3	90	80	15					100																		180	1300	3
4	50	50	75	120				200			2															400	1650	4
5	40	40	25					50			1										15				50	450	5	
6	90	90	15					75			3										25				450	1700	6	
7	100	100	50	125				300																		200	900	7
8	75	75	15					50																		300	375	8
9			50	100				150			5															400	1800	9
10			40					150			4															250	2400	10
11	100	100	25					200																		200	600	11
12																										400	1000	12
13			150	150				250			10															1200	2500	13
14	45	45	25					50													25	100	2000		450	600	14	
15			20	100				100			2										15				200	500	15	
16								50																		800	1200	16
17			50					50			2															200	1000	17
18								50																		200	400	18
19	80	80	20					250													40				800	2500	19	
20			50					300			4															500	1800	20
21	50	50		75				100																		200	500	21
22	100	100		100				100			2															480	800	22
23			15					200														20				400	1200	23
24			25					300			1															300	1500	24
25				125				100																		180	500	25
26	250	250		100				100			2										25				400	1400	26	
27	120	120	25	150				100																		300	1000	27
28				75				100																		500	600	28
29			10					50																		225	700	29
30	120	120	15	50				150			12										40				240	1300	30	
31	125	125	20	100				250			10			5							40				260	1800	31	
32	60	60	30	100				150			2														225	2000	32	
33	45	45	25					50													20				240	550	33	
34	75	75	20	120				150			1			10												260	2150	34
35	150	150	25					100																		200	2000	35
36	90	90	40	150				150			2															300	900	36
37	85	85	15	75				250			2										30				225	1400	37	
38	120	120	25	125				100			15											40				325	2200	38
39	80	80	20					100																		240	600	39
40	80	80	75	100				100			3															200	1000	40
	2170		1035	2140				5225			89			15						360	1000	2000			13090	48445		

* This will include only such cheese as is made upon the farm. Milk sent to cheese factories will be regarded as milk sold off the farm.

State of Nb, enumerated by me on the 22nd day of July, 1870.

Jas Huntington, Ass't Marshal.

YEAR ENDING JUNE 1, 1870.

	Cotton. Bales (450 lbs.)	Wool. Lbs.	Peas and Beans. Bush.	POTATOES.		Orchard products. Dolls.	Wine. Gallons.	Produce of Market Gardens. Dolls.	DAIRY PRODUCTS.				SEED.			SUGAR.			BEES.		Forest products. Dolls.	Value of Home Manufactures. Dolls.	Value of animals slaughtered or sold for slaughter. Dolls.	TOTAL VALUE. Dolls.				
				Irish. Bush.	Sweet. Bush.				Butter. Lbs.	Cheese.* Lbs.	Milk sold. Gallons.	Hay. Tons.	Clover. Bush.	Grass. Bush.	Hops. Lbs.	Hemp. Tons.	Flax. Lbs.	Flax-seed. Bush.	Silk cocoons. Lbs.	Maple. Lbs.					Grape. Hbds. (1,000 lbs.)	Molasses. Gallons.	Wax. Lbs.	Honey. Lbs.
	25	26	27	28	29	30	31	32	33	34	35	36	37	38	39	40	41	42	43	44	45	46	47	48	49	50	51	52
1		200	10	50		300			200			10															500	2000
2		90		20		500			400			6															1000	2000
3		60		30		500			500			20															1200	2800
4		50		100		200			300			2															1000	2000
5		50		75		100			250			5															1000	2200
6		40		20		300			400			45															1500	3700
7		250		100		500			1000			50															4000	10000
8				50		50			100			20															200	800
9				40		60			200			5															1500	800
10				60		70			200			5															200	300
11				50		50			250			7															250	1000
12		20		20					200			5															300	700
13		25		10					100			2															200	800
14				25		200			200																		400	900
15		150		60		30			500			10															1000	3000
16				20					300			10															1500	2500
17		300		40		300			400			25															2000	5500
18		70		20					500																		500	800
19				25		400			400			10															700	2000
20				20		100			100																		200	1000
21				25		100			200																		300	1200
22				20		50			100			5															300	1400
23									100																		200	1000
24				40		20			200																		300	1800
25		20		70																							200	1200
26		30		40		60			200																		250	1000
27		40		20		500			100			8															200	1200
28		100		25		500			200																		300	1500
29				20					200																		200	800
30		100		25		30			200			8															200	900
31		100		50		100			300																		300	1200
32		200		75		200			300			40															500	1500
33		72		100					300			2															300	800
34				50					2			3															100	500
35		100		60		200			250			10															200	1000
36		30		30					200																		250	1200
37		20		40		200			300			8															300	1200
38				30		100			150			5															200	1000
39		20		40					100																		200	1500
40				30					200																		200	400
	2137	10		2005		5700			10000			312															2310	4640

* This will include only such cheese as is made upon the farm. Milk sent to cheese factories will be regarded as milk sold off the farm.

State of Mo, enumerated by me on the 30th day of Aug, 1870.

Jas Huntington, Ass't Marshal.

YEAR ENDING JUNE 1, 1870.

Cotton. Bales (450 lbs.)	Wool. Lbs.	Figs and Beans. Bush.	POTATOES.		Orchard products. Dolls.	Wine. Gallons.	Produce of Market Gardens. Dolls.	DAIRY PRODUCTS.			SEED.				SUGAR.			BEES.		Forest products. Dolls.	Value of Home Manufactures. Dolls.	Value of animals slaughtered or sold for slaughter. Dolls.	TOTAL VALUE. Dolls.						
			Irish. Bush.	Sweet. Bush.				Butter. Lbs.	Cheese.* Lbs.	Milk sold. Gallons.	Hay. Tons.	Clover. Bush.	Grass. Bush.	Hops. Lbs.	Hemp. Tons.	Flax. Lbs.	Flax-seed. Bush.	Silk cocoons. Lbs.	Maple. Lbs.					Cane. Hds. (1,000 lbs.)	Molasses. Gallons.	Wax. Lbs.	Honey. Lbs.		
25	26	27	28	29	30	31	32	33	34	35	36	37	38	39	40	41	42	43	44	45	46	47	48	49	50	51	52		
			100		800			400																		300	10000	1	
	140		100		200			200																		300	2000	2	
			20					200																		300	1800	3	
	400		100		300			300																		600	15000	4	
			100		500			200			5															300	1800	5	
																													6
																													7
																													8
																													9
																													10
																													11
																													12
																													13
																													14
																													15
																													16
																													17
																													18
																													19
																													20
																													21
																													22
																													23
																													24
																													25
																													26
																													27
																													28
																													29
																													30
																													31
																													32
																													33
																													34
																													35
																													36
																													37
																													38
																													39
																													40
	500		450		2300			1500			5															1200	30600		

* This will include only such cheese as is made upon the farm. Milk sent to cheese factories will be regarded as milk sold off the farm.

SCHEDULE 3.—Productions of Agriculture in Platte Township, in the County of Clay, in the Post Office: Liberty, Mo.



Name of Agent, Owner, or Manager.	ACRES OF LAND.			PRESENT CASH VALUE.		Total amount of wages paid during the year, including value of board.	LIVE STOCK, JUNE 1, 1870.								PRODUCE DURING THE YEAR.								
	Improved.	UNIMPROVED.		Of farm.	Of farming implements and machinery.		Horses.	Mules and Asses.	Milch Cows.	Working Oxen.	Other Cattle.	Sheep.	Swine.	Value of all live stock.	WHEAT.		Rye.	Indian Corn.	Oats.	Barley.	Buckwheat.	Rice.	Tobacco.
		Wood-land.	Other unimproved.												Dolls.	Dolls.							
1	2	3	4	5	6	7	8	9	10	11	12	13	14	15	16	17	18	19	20	21	22	23	24
1 ✓ Walker James	86	100		3500	400	250	3	6	4	10	25	20	900		2000		750	400					
2 ✓ Vigar David	30	35		800	40		2	2		2	15	10	340		75		400						
3 ✓ Sparks Thomas	35	40		900	80	35	2	3		4		15	300		100		475	100					
4 ✓ Summers David	25	20		700	50		1	1		2		5	400				500	200					
5 ✓ Purkes John	25	35		900	100	40	2	3	2	4	15	10	550		200		550						
6 ✓ Maddox John	20	30		750	20		2	2		3		12	375		45		300	50					
7 ✓ Duncan Abram	30	10		700	30		2	2		2	10	15	380		75		450						
8 ✓ Dougherty Isaac	25	40		800	120	75	3	4	2	6	15	20	700		125		600	100					
9 ✓ Walker James	20	40		900	25		2	2	2	3	15	20	375		100		550	50					
10 ✓ Miller Bowman	35	20		750	100		1	2		2	10	15	350		40		400	40					
11 ✓ Dickson Presley	30	30		900	75		1	1		4		15	350				500						
12 ✓ Shaw Lewis	60	70		2500	150	175	3	3		4	20	25	500		75		1000	50					
13 ✓ Whitaker John	40	40		2000	100	45	2	3	2	4	15	20	300		150		500	75					
14 ✓ Pilling Suddard	87	200		5000	150	150	5	4	2	6	20	25	1000		200	100	1200	150					
15 ✓ Smith John	25	35		800	20		1	1		2		5	100		50		200	75					
16 ✓ Peltch Joseph	15	25		600	15		2	1		3		10	250				400	100					
17 ✓ Marten James	20	15		500	25		1	2		1		5	100		60		400	150					
18 ✓ Siggers William	40	40		1000	120		1	1		3		8	160		100		600	200					
19 ✓ Harris John	30	60		1200	90		1	1		1		2	50		75		550	150					
20 ✓ " Lewis	20	30		800	30		1	1		1		5	75				500	100					
21 ✓ Shackelford Rob	25	15		600	40		1	1		1		15	100		80		600	150					
22 ✓ Baird Melissa	30	20		750	140		2	1		1		15	150		100		400	200					
23 ✓ Berryman Thomas	20	30		850	25		1	1		1		2	50		70		450	125					
24 ✓ Parky Wm	40	60		3000	150	150	2	3		2	20	25	700		100		1200	200					
25 ✓ Leroux John	15	10		500	20		1	1		1	20	15	100				200	50					
26 ✓ Leherd James	40			600	80		2	1	1	2	10	6	250		45		500	40					
27 ✓ Taylor John	20	10		500	60		1	1		1	10	10	200		50		400	60					
28 ✓ West Nancy	40	30		1000	75		1	1		1	4	2	25		200		600	150					
29 ✓ Yates James Wd	30			500	75		3	1	1	10		15	375		100		700	20					
30 ✓ Williams J D	80	120		3700	175	100	4	4	2	6	45	30	750		175		2000	150					
31 ✓ Truman Saml	25	30		800	25		2	2		5	15	10	350		150		500	80					
32 ✓ Warren John	30	15		750	50		2	1		1		15	250		125		500	100					
33 ✓ Curran Susan	40	20		900	125		1	1		1		3	75		175		700	150					
34 ✓ Wood Lewis	80	100		3000	150	200	4	5	2	7		16	700		200		1000	120					
35 ✓ Shafes John	10	15		500	15		1	1		1		5	200				250	50					
36 ✓ Weston Columbus	12	17		500	10		1	1		1		5	225				200	60					
37 ✓ Meek John	18	15		600	60		2	2	2	3		15	300				450	75					
38 ✓ Russell Robert	20	10		500	70		2	2		3		25	400		75		400	50					
39 ✓ Duncan Jeremiah	15	15		500	25		1	1		2		15	165				350						
40 ✓ Colberg Elijah	30	50		1000	100		2	4		3	10	10	350		100		500	100					

1318 1495 47100 3260 1220 74 77 22 120 294 522 12970 3416 100 22725 3926

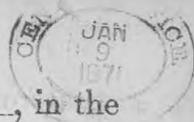
4707 - 5298

State of Missouri, enumerated by me on the _____ day of _____, 1870.

Chas. J. Raymond, Ass't Marshal.

YEAS ENDING JUNE 1, 1870.																									TOTAL VALUE.				
Cotton.	Wool.	Peas and Beans.	POTATOES.		Orchard products.	Wine.	Produce of Market Gardens.	DAIRY PRODUCTS.			Hay.	SEED.			Flax.	Flax-seed.	Silk cocoons.	SUGAR.		Molasses.	BEER.		Forest products.	Value of Home Manufactures.	Value of animals slaughtered or sold for slaughter.	Estimated value of all property, including but not limited to improvements and additions to stock.			
			Bales (50 lbs.)	Lbs.				Bush.	Bush.	Bush.		Dolla.	Gallons.	Dolla.				Lbs.	Lbs.		Gallons.	Tons.					Bush.	Bush.	Lbs.
25	26	27	28	29	30	31	32	33	34	35	36	37	38	39	40	41	42	43	44	45	46	47	48	49	50	51	52		
	100		125	25	125			600			6									40					300	1600	1		
	60		200		75			200			4															150	600	2	
			100	80	60			300																		200	850	3	
			75					100																			175	650	4
	60		80	15	50			300			3															75	800	5	
			125					200			2															80	500	6	
	40		60	30				200			5															200	700	7	
	60		75	10				400			4															250	1000	8	
	60		50	20				200																		80	1200	9	
	40		80	30				200																		225	600	10	
			30					100																		250	700	11	
	80		120	25	100			300			8															350	1350	12	
	60		225	40				800																		250	1100	13	
	80		90	30	175			400			12															200	2500	14	
			50	15	50			100													60					75	600	15	
			40					100			4															125	550	16	
			60					200			3															60	500	17	
			70	20				100																		90	800	18	
			30					100			7															25	600	19	
			40					100			3															60	700	20	
			80	10				100			2															200	900	21	
			100					100			4															180	800	22	
			75					100			5															25	750	23	
	80		200	25	100			300			6															300	2000	24	
	80		180	20				100																		175	700	25	
	40		125	15	125			100			3															75	800	26	
	46		60	10				100																		150	600	27	
	20		75					100			8															25	900	28	
			100					100			4															200	1100	29	
	180		140	40	200			400																		350	2800	30	
	60		150	30				200																		125	1000	31	
			80					100																		200	900	32	
			50					100																		40	1000	33	
			250		150			500			5															200	1500	34	
			25					100																		75	500	35	
			30					100																		75	500	36	
			50					200																		200	700	37	
			60					200																		300	800	38	
			80					100																		200	600	39	
	40		100	20	80			100			4															150	700	40	
	1186		3756	465	1290			6400			4															6135	37550		

* This will include only such cheese as is made upon the farm. Milk sent to cheese factories will be regarded as milk sold off the farm.



SCHEDULE 3.—Productions of Agriculture in Platte Township, in the County of Clay, in the

Post Office: Libaty, Mo

Name of Agent, Owner, or Manager.	ACRES OF LAND.			PRESENT CASH VALUE.		Total amount of wages paid to hands including value of board.	LIVE STOCK, JUNE 1, 1870.								PRODUCE DURING THE YEAR.									
	Improved.	UNIMPROVED.		Of farm.	Of farming implements and machinery.		Horses.	Mules and Asses.	Milch Cows.	Working Oxen.	Other Cattle.	Sheep.	Swine.	Value of ALL live stock.	WHEAT.		Rye.	Indian Corn.	Oats.	Barley.	Buckwheat.	Rice.	Tobacco.	
		No.	Wood-land.												Other unimproved.	Dolls.								Dolls.
1	2	3	4	5	6	7	8	9	10	11	12	13	14	15	16	17	18	19	20	21	22	23	24	
✓ 1 Deberry Jesse	20	30		1000	20		1	1	2	10	6	175					400	80						1
✓ 2 Parnell Andrew	20	10		500	25		2	1	1	15	8	175			60		350	120						2
✓ 3 Paris Jasper	25	15		600	80		2	1	1	12	25	300			75		375	100						3
✓ 4 Thomas Albert	15	10		500	30		1	1	1	15	5	175					300	75						4
✓ 5 Long Jacob	20	15		600	25		1	1	1	8	3	125			75		425	60						5
✓ 6 Lancaster Rob	25	10		600	20		1	1	1	7	5	150			100		400	80						6
✓ 7 Wraschaw Wm	50	90		2500	200	150	2	3	4	15	20	600			250		700	200						7
✓ 8 Pauline Nancy	20	20		600	25	100	2	2	2	20	15	600			60		500	100						8
✓ 9 Parley James	40			800	75		2	2	2	15	16	600			40		500	150						9
✓ 10 Stuart Wm J	90	150		6000	250	200	5	5	6	32	40	1000			400		1500	400						10
✓ 11 Asat Samuel	35	80		3000	100		2	4	6	15	20	400			150		500	75						11
✓ 12 Knight Thurston	50	40		2000	75	150	2	3	3	15	20	700			300		600	200						12
✓ 13 Dalghady Lewis W	200	800	200	30000	400	500	4	7	12	25	30	1500			600		2500	1000						13
✓ 14 Jeffery Thomas	30	20		800	50		2	2	2		15	350			75		400	75						14
✓ 15 Koenig John	60	100		4000	40	50	11	6	5	27	30	1100			150		1000	150						15
✓ 16 Lindberg J W	30	50		2000	120	50	2	3	3	15	20	600			100		600	120						16
✓ 17 Wedrick Jeremiah	30			500	25		2	2	2	20	20	350			40		500	100						17
✓ 18 Albert Christian	40	80		2500	50	75	3	4	4	20	40	500			150		650	75						18
✓ 19 Rees John D	40	40		1600	40	20	2	3	3		25	700			150		600	150						19
✓ 20 Michels Albert	40	50		1400	75		3	2	2	20	15	500			140		700	120						20
✓ 21 Rupp Joseph	100	170		5000	75	100	8	7	7	25	50	1000			300		1200	500						21
✓ 22 Beech William	40	37		2000	25	75	3	5	12	25	60	900			40		650	125						22
✓ 23 Bartel Jacob	50	80		2000	150		3	5	5	20	20	700			300		1000	150						23
✓ 24 Hachen John	120	240		6400	150	150	9	8	35		30	2000			300		2000	350						24
✓ 25 Hicks Henry	120	180		7000	250		5	9	20		80	2000			400		2300	150						25
✓ 26 Leuchner J W	25	15		600	100		2	1	2	10	10	350			100		500							26
✓ 27 Harrison David	20	20		700	50		1	1	2		12	300					600							27
✓ 28 Gray Thomas W	40			800	60		2	1	1		10	300			80		900	140						28
✓ 29 Lewis	60	30		1400	120		2	1	2		5	400			200		1200							29
✓ 30 Wenzel William	75	50		2000	90		3	2	6	25	15	700			250		1100	300						30
✓ 31 Schram Mrs	180	60		5000	140	250	2	11	6	4	10	50	60	2000		380		3000	500					31
✓ 32 Cairns Thomas	60	40		1500	75		2	2	4	20	25	800			130		1000	200						32
✓ 33 Sumner Mary	90	70		2500	100		1	1	1	2		5	200		175		900	150						33
✓ 34 Cairns William	40	50		1400	75		2	2	3		10	300			125		1000	250						34
✓ 35 Bernard Wm	160	180		6000	225	300	7	3	4	2	10	10	13	1400		300		2500	275					35
✓ 36 Mc Fall Elijah	60	20		1100	80		2	1	2		6	250			150		1200	200						36
✓ 37 Leonard Samuel	30			600	25		2	1	2		5	300					900	100						37
✓ 38 Reed George	25	30		800	40		1	1	2		3	10	400		80		500							38
✓ 39 Butler Andrew J	20	30		750	35		2	1	4	15	5	350			60		400							39
✓ 40 Wade Perter	60	90		3000	125	150	3	2	3	2	6	20	25	900		200		1100	150					40

2265 3002 200 11050 3715 2320 114 20 119 8 20 527 824 26150 6085 37400 6970

State of Missouri, enumerated by me on the _____ day of _____, 1870.

Ch. J. J. Leonard, Ass't Marshal.

YEAR ENDING JUNE 1, 1870.																									TOTAL VALUE.			
Cotton.	Wool.	Peas and Beans.	POTATOES.		Orchard products.	Wine.	Produce of Market Gardens.	DAIRY PRODUCTS.			SEED.			SUGAR.				BEES.		Forest products.	Value of House Manufactures.	Value of animals slaughtered or sold for slaughter.	Estimated value of stock, including buttermilk, terms and additions to stock.					
			Irish.	Sweet.				Butter.	Cheese.*	Milk sold.	Hay.	Clover.	Grass.	Hops.	Hemp.	Flax.	Flax-seed.	Silk cocoons.	Maple.					Cane.	Molasses.	Wax.	Honey.	
Bales (450 lbs.)	Lbs.	Bush.	Bush.	Bush.	Dolls.	Gallons.	Dolls.	Lbs.	Lbs.	Gallons.	Tons.	Bush.	Bush.	Lbs.	Tons.	Lbs.	Bush.	Lbs.	Lbs.	Hhds. (1,000 lbs.)	Gallons.	Lbs.	Lbs.	Dolls.	Dolls.	Dolls.	Dolls.	
25	26	27	28	29	30	31	32	33	34	35	36	37	38	39	40	41	42	43	44	45	46	47	48	49	50	51	52	
1	40		150	20	50			100			2															75	500	1
2	60		125	15				100			3										40					125	600	2
3	50		140	30				100			3															400	800	3
4	70		75	15				100																		100	500	4
5	35		300	20				100			2															50	600	5
6	30		150	40				100													30					75	550	6
7	65		200		125			300			1															250	850	7
8	90		140					200			4															200	1200	8
9	75		350	15				200																		225	800	9
10	120		400	25	100			500			3															700	1400	10
11	65		300	10				400			6										45					375	900	11
12	65		350	15	75			300			4															400	1500	12
13	110		175	35	200			700			17															600	4000	13
14			80	20				200			3															300	750	14
15	115		250	40	175			600			5															650	2000	15
16	75		100	10				300													20					275	1200	16
17	80		75	15				200																		275	850	17
18	80		80					400			4															600	1100	18
19			50					300			5															400	1000	19
20	80		100	30				200																		300	1200	20
21	100		90		150			700			15															1000	2500	21
22	700		300	25				500			5															1200	2200	22
23	90		150	20				500			8															375	1500	23
24			200	50	200			800			12															1500	3500	24
25			175	15	175			900			18										35					2000	3700	25
26			100					90			6															400	800	26
27			90					140			9															250	600	27
28			120					80																		350	1000	28
29			130	25				180			10															150	1200	29
30			60					190			13															300	1500	30
31			75		200			300			7															700	3000	31
32			130					140			6															400	1200	32
33			150	30				75			4										60					150	1000	33
34			90					150																		200	900	34
35			75		150			190																		250	2000	35
36			80					75			9															150	1200	36
37			100					80			5															125	700	37
38			125	25				160			3															200	600	38
39			95					90			8															100	700	39
40			160		180			300			10															500	1800	40

1395
5985
545
1180
10940
210
16675
53400

* This will include only such cheese as is made upon the farm. Milk sent to cheese factories will be regarded as milk sold off the farm.

SCHEDULE 3.—Productions of Agriculture in Platte Township, in the County of Clay, in the Post Office: Liberty, Mo.

JAN 9 1871

Name of Agent, Owner, or Manager.	ACRES OF LAND.			PRESENT CASH VALUE.		Total amount of wages paid during the year, including value of board.	LIVE STOCK, JUNE 1, 1870.								PRODUCE DURING THE YEAR.								
	Improved.	UNIMPROVED.		Of farm.	Of farming implements and machinery.		Horses.	Mules and Asses.	Milch Cows.	Working Oxen.	Other Cattle.	Sheep.	Swine.	Value of all live stock.	WHEAT.		Rye.	Indian Corn.	Oats.	Barley.	Buckwheat.	Rice.	Tobacco.
		No.	Wood-land.												Other unimproved.	Dolls.							
1	2	3	4	5	6	7	8	9	10	11	12	13	14	15	16	17	18	19	20	21	22	23	24
Anderson G.	45			1850	75		3		3	6	35	30	525		150		750	75					
Barum Herman	45			1000	15		2		1			15	235		50		600	45					
Baldsch John	60			1800	80		2	2	2	2	20	21	420				1050	300					
Breckridge W.	25			750	10		2		1			5	90				700						
Gasney J.	35			700	5		1		2			15	95				600	40					
Willhoite John	40	20		1200	100		4		1	7	2	20	300		120		800	25					
Gentry William	15	10		500	10				1	2	3	15	14	240			350						
Bayley Susan	48			1300	15		3		2			20	385		75		800	90					
Matthews Thom.	29	21		1000	25		2		2	3		25	275				500	80					
McCully Peter	80	40		2500	100		4		2	9	30	30	600		120		1000	150					
Greely John G.	60	20		2000	80		6	2	2			10	600		120		1000	160					
Gran James	30			600	25		2					5	11	200			500	100					
Harris Mary	80	80		2600	100	250	4	1	4	19	40	25	1000		120		1500	250					
Handman C.	40	20		1200	35	45	2		1			5	16	170			700	140					
James John	50	10		1300	45		3		1	1		16	175		45		550	100					
Heerde John	40			1200	110	35	4		2	7	30	27	600				800	120					
Duval Isaac	40	30		1500	45		6		2			60	15	650			800	160					
Wills John D.	60			1800	120	45	4	2	3	2	10		40	1150		110		1000	100				800
Beeble Arthur	35			1000	120		2	2	2			8	10	540			675	75					
McCannel J.	40	40		1600	35	80	2		2			5	16	205		140		650	70				
Honkley John	50			1200	70		7	2	2			10	600		150		800	70					
Wills Neal S.	60	45		3000	60	160	7	3	2	3	14	20	700		225		900	200					
Schaefer Albert	40			1200	120		4	1	2			10	10	450		75		750	60				50
Freight Lewis	80	120		4000	200	150	6		4	10	40	45	1000		300		1100		150				
Leary Philip	100	100	80	6000	120	175	3		4	11	35	40	700		350	40	1000	200	170				
Drua J. W.	80	80	50	3000	175	200	3		2	2		30	500		125		1500	125	160				
Roberts Lina	50	30		2000			1						40				1100						
Drua Wash.	120	100	113	8000	250	250	1		2			30	290		320		2000	100	180				
Ellington E. M.	40	20		1200	25	50	2	2		2	2	8	13	350			750	140					
Smith Vanna	40	40		1000	75	60	4	4	4	2	10	8	40	800			700	200					
Cervin Lewis	20	20		800	45	25	1		1	1			100				500						
Williams C. D.	25			750	100		2	1	1	1			220				500	75					
Care James	80	24	100	4000	25	70	12		2	3	30	20	750		125		1500	100					
Care George W.	60	60		2500	125	175	3	3	6	2	17	50	80	1400		175		1300	200				
Harrington James	20			400	10		2	1				5	250				400						
Hughes Gabriel S.	60	60		3000	150	150	5	1	2	8		20	600		140		700	220					
Bird Abba	60			1800	80		4		2	6	20	10	500		80		1000	100					
Bernard Ben	40			1200	100		5		2	5	25	9	625		100		700						
Smith Ephraim	100	100	67	5000	100	200	7	1	2	2	5	25	29	1050	70	80	2000	140					
Greely John W.	25			750	80		4		3	7	25	6	550				500	75					

2047 1099 410 77.50 3060 2120 141 28 80 12 15 52 14 9 8 90 32 95 40 35 40 85 660 850

JAN 9 1871

SCHEDULE 3.—Productions of Agriculture in Platte Township, in the County of Clay, in the

Post Office: Liberty, Mo.

1	Name of Agent, Owner, or Manager.	ACRES OF LAND.			PRESENT CASH VALUE.			LIVE STOCK, JUNE 1, 1870.								PRODUCE DURING THE YEAR.									
		UNIMPROVED.			Of farm.	Of farming implements and machinery.	Total amount of wages paid during the year, including value of board.	Horses.	Mules and Asses.	Milch Cows.	Working Oxen.	Other Cattle.	Sheep.	Swine.	Value of ALL live stock.	WHEAT.				Indian Corn.	Oats.	Barley.	Buckwheat.	Rice.	Tobacco.
		Improved.	Wood-land.	Other unimproved.												Spring.	Winter.	Eye.							
		No.	No.	No.	Dolls.	Dolls.	Dolls.	No.	No.	No.	No.	No.	No.	No.	Dolls.	Bush.	Bush.	Bush.	Bush.	Bush.	Bush.	Bush.	Lbs.	Lbs.	
2	3	4	5	6	7	8	9	10	11	12	13	14	15	16	17	18	19	20	21	22	23	24			
1	McCormick M	40			1200	100		2	1	1		3	15	19	350			20	650	150					
2	Brode John	100	198		6000	120	200	5	1	2	2	2	35	50	900		300	1000	140	100					
3	Carr Aaron	20			600	85		4					25	6	280			500							
4	Russel John	100			3000	200	250	6	3	4	2	6	35	75	1040		300	1500	275						
5	Parlier John	40	22		1200			2		1		1	6	15	500			750	160						
6	Eaton Asa	60	20		1600	120	100	5		2		2	30	28	500		75	1000	120						
7	Fry James	40	20		1200	50	20	1						2	75		25	600	125						
8	Jenkins Elisa	80	80		3000	80	125	3	1	3		8	25	55	900		200	1000							
9	Ballock Clayton	35			700	60		1			2				165			500	40				40		
10	Lay William	40	40		1600	65		4				10		8	400			700	75						
11	Wood Isaac	80	101		5000	150	300	3		3		8	15	22	600	50	200	1500	150						
12	Duncan Alexander	180	180		8000	200	300	4	2	4		8	72	29	800	100	200	2000	200						
13	Duncan George	30	40		1500	80		2		1		3	15	15	250			600	150						
14	Wheeler Martin	40			1000	50		1	1	2		4		10	250			700	50						
15	Galy Samuel	25	20		1100	25		2		1		1		8	250			600							
16	Wallin Isaac	35			800	30		1	1	2		3	10	12	300			650	100						
17	Burke Ch. W.	60	15	5	1600	100	40	4	1	2		10	29	40	700		80	700	100						
18	Lapham Benjamin	40			1000	25		2		1		1	20	15	300		30	900							
19	Simonds Michael	25	20		900	75		3		2		4		10	400		75	400							
20	Sebeck William	30	40		1400	100		2		2		5		20	350		50	500	70						
21	Angle Permelia	25	15		800	50		1		1	2	1	18	10	250		60	400	40						
22	Bedwith Sam	50	50		2000	50	70	1		4	4	13		18	700			600	50						
23	Cobb Hiram	25			600	80		2		1		2	10	20	500			700							
24	Scadan William	35	30		1200	100		3	1	2		6	15	15	600			550	150					200	
25	Judd William	80			2000	150	200	3	2	4		10	25	40	1000		300	1000	200						
26	Priest William	40	10		1000	75	150	2	1	3		5	15	20	500		75	500	150						
27	Spencer Thomas	25	45		1000			2		1		1		10	250			700							
28	Ellis R. P.	30			600	60		2		1		4	15	12	250			500	100						
29	Haynes Amelia	40			900	50		3		2		6	20	20	600		125	500	150						
30	Thompson Joseph	25			700	15		1		1		1		8	200			500							
31	Blackwood Will	100	100	198	8000	200	300	5		3		8	25	50	820	150	150	1200	150						
32	Kimble George	50	30		1600	150	300	3	2	4		9		45	700		100	900	250						
33	Bridges Frank	50	110		3500	50	75	3		3		3	16	40	420	100	100	600	100						
34	Dagley John	30	10		800	40	100	2	1	3		7	20	15	500			500	210						
35	Willis Cyrus	40			800	80		2		2		3		20	400	75		600	40						
36	Barber Seabell	50			1000	70	80	3		3				30	300		100	650	45					25	
37	Hughes Phily	80	10		2000	120	100	4		4		4	29	10	700		200	1500	150						
38	McClanney Nath	15	25		800	120		2	2			18	18	5	750			400							
39	Davis Henry B	60			2000	100		5	1	2		2		10	600			1200	100						
40	Hyder John B	30	30		1500	150		4						14	400			750							

2080 1261 203 76200 3425 2110 110 21 77 1282 558 851 19850 475 2245 20 31000 3190 100 1265

SCHEDULE 3.—Productions of Agriculture in Platte Township, in the County of Delaware, in the
Post Office: Liberty Mo.



Name of Agent, Owner, or Manager.	ACRES OF LAND.			PRESENT CASH VALUE.		Total amount of wages paid during the year, including value of board.	LIVE STOCK, JUNE 1, 1870.								PRODUCE DURING THE YEAR.									
	Improved.	UNIMPROVED.		Of farm.	Of farming implements and machinery.		Horses.	Males and Assees.	Milk Cows.	Working Oxen.	Other Cattle.	Sheep.	Swine.	Value of Agr. live stock.	WHEAT.		Rye.	Indian Corn.	Oats.	Barley.	Buckwheat.	Rice.	Tobacco.	
		No.	Wood-land.												Other unimproved.	Dolls.								Dolls.
1	2	3	4	5	6	7	8	9	10	11	12	13	14	15	16	17	18	19	20	21	22	23	24	
Douglass George	40	20		1800	100	125	1		1	2		20	200					1100						
West Madison	20			600	25		2		1			14	225					200	75					
Hulse Richardson	100	60		4000	150	150	6	2	4	2	15	25	40	1050	75	200		1300	175					
Garner Conway	200	200		9000	300	250	9		6		20	39	59	1250		500		2000	500					
Mc Gee Charles	40			800	75	25	2	1	2		4		14	425		75		750						
King Samuel	25			1000	25		2		1		1		12	175				400						
Nightman Rob.	15			600	15		1	1	1		1		5	85				300						
Moore Samuel	50	25		3000	100	150	4	1	3		10	50	35	1100		200		750	200					
Mc Adams Hugh	40			500	75	75	3	2	2		4		25	425		100		750	80				100	
Mass Thomas	80			1600	80	100	4		3		9	40	30	520		150		1000	180					
Stewart Sam.	40			1200	80		2		3		3		10	225				700	100					
Elliot Mary	20			800	125	150	3		2		3		10	575				500	40					
Anderson Elias	50	10		1000	75	70	4		1		4		28	325		120		900	25					
Thomas Wright	50	10		1500	80		2		2				10	220		150		1000	50					
Painter James	60	20		3500	120	150	7		4	2	14	30	30	1380		150		1100	150					
Duncan William	60	10		950	100	75	4		2		2		15	300		200		800	250					
Keithman Martin	50			2000	75		3	1	2		2		32	325				800	150					
Mc Gee John	40			1600	100		4		1		6	14	14	400				750	125					
Mass Andi	10			400	15		2						5	85		125		250						
Wirt Peter	80			2500	75		4		2		2	25	30	425		300		1300	225					
Lasley James	80			2500	100	100	2		3	2	10	25	20	500				1300	200	150				
Martin Jesse	35			1200			2		1		3		30	300		70		800						
Wade John W.	25	15		1000	50	75	3	2	2		4	20	15	450		75		500						
Wade John	60			1200	45	60	6		3		9	19	25	655		150		800	100					
Wade Pleasant	40			400	75	50	3		1		8	20	30	425		75		450						
Wade James	40			400	20	20	2		2		6	25	25	380				500	80					
Evans Mary	25			450		25			1				6	80				500						
Chavez Ben	30			500	45		2		2				8	255		25		500	45					
Cover Lucas	40			600	70		2		1				14	220		40		450	100					
Carr James	80	40		4000	100	200	8	4	4		14		39	1100		400		1500	150					
Mc Adams John	25	15		600	75	80	4		2		8	40	15	525				500	60					
Mansy William	45	15		1200	150	140	3	2	3		5		25	650		150		500	150					
Newman Peyton	60	25		2400	35		2		2		8		10	265		150		750	40					
Stevens William	60	20		1500	100	100	4		2		2	31	25	400		100		1000	100					
Limore Dick	10	10		400	10		2		2	2			15	190		100		250						
Hammon Davis	50			1800	40		2		2				14	260		75		700	50					
Thorp John	55			1800	45		3		2		2		20	355				900	100					
Gertig David	50	30		1400	100	150	4		4		18	25	15	500		35		1000	75					
Hammon William	40			1600	15		4		4		11	30	20	485				1100	25					
Richards John	40			1600	50		2		2				10	200		50		750	15					

1960 525 629 2915 2320 129 16 25 6 21 45 8 19 19 15 75 3965 3140 3625 1500 1100 2000



SCHEDULE 3.—Productions of Agriculture in Platte Township, in the County of Clay, in the

Post Office: Liberty, Mo.

Name of Agent, Owner, or Manager.	ACRES OF LAND.			PRESENT CASH VALUE.		Total amount of wages paid during the year, including value of board.	LIVE STOCK, JUNE 1, 1870.								PRODUCE DURING THE YEAR.								
	Improved.	UNIMPROVED.		Of farm.	Of farming implements and machinery.		Horses.	Mules and Asses.	Milch Cows.	Working Oxen.	Other Cattle.	Sheep.	Swine.	Value of all live stock.	WHEAT.		Rye.	Indian Corn.	Oats.	Barley.	Buckwheat.	Rice.	Tobacco.
		Woodland.	Other unimproved.												Dolls.	Dolls.							
	No.	No.	No.	Dolls.	Dolls.		Dolls.	No.	No.	No.	No.	No.	No.	Dolls.	Bush.	Bush.	Bush.	Bush.	Bush.	Bush.	Lbs.	Lbs.	
1	2	3	4	5	6	7	8	9	10	11	12	13	14	15	16	17	18	19	20	21	22	23	24
Gragg John	70	90		4000	300	200	11	4	3	2	11	27	30	900	300		1000	400					
Reddish Abner	71	60		3000	350	300		2	3	4	8	18	18	450	350		1200	260					
Evans Perry	35			700	40		1		1				10	200			400	175					
Tipton John	30	50		1800	200		5		2		6		35	400	120		600	200					
Lincoln Robert	60	30		2500	300		2	2	2		4		10	450	60		750	170					
Naramore Niles	25	15		800	80		2		1				12	200	90		800	225					
Helbert John	90	110		3500	300	250	1	2	2		8	16	22	400	300		1200	400					
Liggon Robert	35	25		1200	200		2		1		2		15	200	125		700	240					
Higby Elisha	100	105		4000	350	250	5	3	2		5	18	20	700	275		1500	450					
Smith William	20	20		600	75		1		2		1		10	12	175		300	150					
Speaks John	30	50		1200	325		5		2				10	350	60		500	250					
Smith Nath	50	70		2000	250		5		2		10	8	60	700	90		800	300					
Wilds John M	40	80		2500	200		3						20	300	100		500	275					
Frazee Robert	35	45		1200	150		2	1	2		3	8	24	400	75		600	200					
Adams Archibald	80			1600	120		1		1		1		8	150	200		400	150					
Hornor David	70	83		3000	250	150	3	2	2		4		15	450	300		1100	350					
Onar William	160	40	80	6000	350	175	6	4	4	4	10	35	50	1200	220		1800	240					
Morris David	125	75	97	8000	300	200	4		4	2	25		40	1100	150		2000	300					
Harsell Anthony	500	300		15000	300	400	9	1	8	4	37	50	60	1500	275		3500	250					
Waguer Thomas	240	40		4000	150		2	2	3	2	8	30	20	600	200		2500	325					
Patten William	80	60		3000	175	200	2	1	2		1		20	500	150		1000						
Herr William	120	40		4000	350		3	2	3	2	11	28	30	800	100		750						
Eaton John	530	160		15000	700	500	10	12	8	8	40	36	60	2500	350		4000	600					
William	80	20		1500	300		2	2	3		10		20	800	150		700	200					
Leach Daniel	90	70		4500	400		4	2	3		8		35	1000	135		800						
Marsh Benjamin	300	60		8000	500	300	5		6	2	15	49	50	1200	200		1000	300					
Eaton Edilia	160	80		4500	200	200	4	4	5		8		25	900	110		1000	90					
Waguer Philip	125	65		4000	250	250	2	2	4		6		20	500	165		1200	240					
Ingraham Lewis	25	15		800	140		6		2		3	8	10	1000	75		500						
Burgess Charity	160	80	180	9000	450	350	11		3	2	14		30	1500	280		2000	360					
Watkins James	250	140	160	11000	500	400	14	6	6	8	42	36	60	5000	300		1500	400					
Powers Newton	30			700	125		2		2		2		10	450			700	180					
Baggs John	140	100		4000	325	250	5	2	5	2	12	20	30	1200	175		1000	350					
Boel John	90	130		5000	275	300	2	2	4		8		25	800	200		1200	400					
Gentry William	60	40		2000	150		2		3		5	15	25	600	147		1000	250					50

4,146 2,173 692 14,360 9,480 4,775 144 58 106 42 32 412 941 29575 150 5577 40500 8680 50

State of Missouri, enumerated by me on the _____ day of _____, 1870.

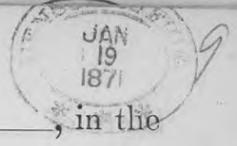
Ch. J. J. Leopold, Ass't Marshal.

YEAR ENDING JUNE 1, 1870.

Cotton. (Bales 450 lbs.)	Wool. Lbs.	Peas and Beans. Bush.	POTATOES.		Orchard products. Dolls.	Wine. Gallons.	Produce of Market Gardens. Dolls.	DAIRY PRODUCTS.			SEED.			SUGAR.					BEES.		Forest products. Dolls.	Value of Home Manufactures. Dolls.	Value of animals slaughtered or sold for slaughter. Dolls.	TOTAL VALUE. Estimated value of all farm produc- tion, including bet- terments and addi- tions to stock. Dolls.			
			Irish. Bush.	Sweet. Bush.				Butter. Lbs.	Cheese.* Lbs.	Milk sold. Gallons.	Hay. Tons.	Clover. Bush.	Grass. Bush.	Hops. Lbs.	Hemp. Tons.	Flax. Lbs.	Flax-seed. Bush.	Silk cocoons. Lbs.	Maple. Lbs.	Cane. Hhds. (1,000 lbs.)					Molasses. Gallons.	Wax. Lbs.	Honey. Lbs.
1	115		125	25	150			200			18							50						600	1700	1	
2	75		180					175			10													360	1500	2	
3			60		75			60																200	600	3	
4			40					120																700	1300	4	
5			80	20				100			3													180	800	5	
6			20					50																240	1000	6	
7	60		150		150			90			12													600	2000	7	
8			90					75										20						300	1100	8	
9	80		175		200			125			6													400	1700	9	
10	40		40					80																250	500	10	
11			30		150			95																200	600	11	
12	35		50					100																1200	2000	12	
13			75																					400	800	13	
14	30		60					120																500	1000	14	
15			100					50																150	600	15	
16			120		100			85										30						300	1500	16	
17	130		80	30	125			220			16													1200	3000	17	
18			75					200			12													800	2300	18	
19	200		200		250			320			20							60						1000	3500	19	
20	120		180					150			8													400	2500	20	
21			100					90																330	1200	21	
22	130		125					180			9													800	1400	22	
23	140		200	40				400			15													1600	5000	23	
24			40					140																700	1300	24	
25			80					150																900	1500	25	
26	190		175	35	300			230			11							40						1500	2400	26	
27			50					200																600	1400	27	
28			120					160																500	1500	28	
29	30		25					90																300	800	29	
30			130					175			14													800	2500	30	
31	150		160	50	200			275			15													2000	3400	31	
32			40					120										25						300	800	32	
33	80		100	20				200			8													700	1500	33	
34			70					160			6													600	1700	34	
35	60		50	15	125			140			7													550	1600	35	
36																											36
37																											37
38																											38
39																											39
40																											40

1665 3365 235 1825 5115 180 225 22180 58200

* This will include only such cheese as is made upon the farm. Milk sent to cheese factories will be regarded as milk sold off the farm.



SCHEDULE 3.—Productions of Agriculture in Washington Township, in the County of Delaware, in the

Post Office: Liberty, Md

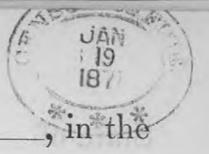
1	ACRES OF LAND.			PRESENT CASH VALUE.			7	LIVE STOCK, JUNE 1, 1870.							PRODUCE DURING THE											
	2	UNIMPROVED.		5	6	Dolls.		Dolls.	8	9	10	11	12	13	14	15	WHEAT.		19	20	21	22	23	24		
		No.	Woodland.														Other unimproved.	Of farm.							Of farming implements and machinery.	Total amount of wages paid during the year, including value of board.
No.	No.	No.	Dolls.	Dolls.	Dolls.	No.	No.	No.	No.	No.	No.	No.	No.	Dolls.	Bush.	Bush.	Bush.	Bush.	Bush.	Bush.	Bush.	Lbs.	Lbs.			
Martin Louis	40			2000	1000			2	5	2		10	600					750								
Estes Joel B	40			2000	100			2	2	2		6	400					1000								
Rabun John	40			2000	100			2	2	2		8	500					800								
Lehman Edmund	40			2000	100			2	2	2		14	600					900								
Levan Thomas W	40			2000	100			2	1	1		20	600					1000								
Levan David	40			2000	100			2	1	1		10	500					1000								
West Joseph	72			3500	200			2	2	2	2	10	10	800		30		800	100							
Hall John	20			1000	100	100		2	1	1		1	250					700								
Levan John	40			2000	100			4	2			8	600					700	35							
Amos Shallow	72			2500	100			2	2	1	2	5	600		150		750	100								
Stuff Geo M	10			500	50			2				3	200		50		500									
Stuff David	114			5000	300			7	1			135	20	1200		71		1200	20							
Levan Thomas W	1200			6000	1000			6	1	4	9	180	35	2500		400		5000								
Levan David J	60			3000	100			2	2	5		9	1000		100		700	100								
Levan Geo	20			1000	100			2	2	2		11	600				1000									
Brown West	40			2000	100			2	2	5	20	20	700		100		750	100								
Keller Peter M	15			500	100			2	1	1		12	200		50		600	100								
Levan Buckner	40			2000	100			5	1	3	3	12	12	800				500	30					100		
Arnold West	70			3500	100			2	2	2		12	400		50		500	50								
Haynes Mary	20			1000	100			4	2	3	23	7	600		50		500	60								
Manly Ben R	20			1000	100			2	2	4		10	400				700	80								
Hall Jesse	40			2000	100			2	1	1		4	200				300									
M & Annand Lewis	40			2000	100			4	1	3	3	20	800				800									
Levan James	40			2000	100				2	2		4	280				800									
Pallock Zephaniah	30			1500	100			2	1	1	1	12	9	300				1000	100					200		
Latta Leab	40			2000	100			2	2	5	10	15	400		100		500	800	100					200		
Levan John	140	60		10000	200			14	2	7	20	20	30	3000				1500	200							
Levan Thompson B	40			2000	100			8	1	2				600				2000								
Levan Salow W	40			2000	100			5	1	1	1	12	500				2000									
Hulsey Alexander	35			1800	100			4	1	1	1	20	600				1500	200								
Anderson Elizabeth	160	12		8500	200			17	13	29	30	20	8000		500		2000	500								
Levan Joseph	320			15000	300	300		5	1	4	5	12	15	900		100		800	100							
Levan James	130			6500	200			4	2	6		20	800		50		700									
Levan Joseph	120			6000	100			3	1	2		15	600		100		800									
Arnold Geo J	120			6000	500			4	10	5	10	20	18	2000		200		1000								
Peters W	40			2000	100			2	2			10	10	400				800								
Robert James	40			2000	140			4	1			15	450		50		1500									
Levan W	130			6000	100			3	1	5		20	20	600		60		1000	100							
Arnold M	80			4000	100			3	1	2	3	25	600		200		700	150								
Anderson Jas B	80			4000	100			5	2			10	700		700		750	40								
		8 1/2	1 1/2	15650	6891	600		142	21	95		135	534	536	32150		2981		4800	2765					500	

State of NW, enumerated by me on the 1st day of Aug, 1870.
W. S. Huntington, Ass't Marshal.

YEAR ENDING JUNE 1, 1870.

Cotton. Bales (150 lbs.)	Wool. Lbs.	Fens and Pens. Bush.	POTATOES.		Orchard products. Dolls.	Wine. Gallons.	Produce of Market Gardens. Dolls.	DAIRY PRODUCTS.			Hay. Tons.	SEED.		Hops. Lbs.	Hemp. Tons.	Flax. Lbs.	Flax-seed. Bush.	Silk cocoons. Lbs.	SUGAR.		Molasses. Gallons.	BEES.		Forest products. Dolls.	Value of Home Manufactures. Dolls.	Value of animals slaughtered or sold for slaughter. Dolls.	TOTAL VALUE. Dolls.		
			Irish. Bush.	Sweet. Bush.				Butter. Lbs.	Cheese.* Lbs.	Milk sold. Gallons.		Clover. Bush.	Grass. Bush.						Maple. Lbs.	Cane. Hhds. (1,000 lbs.)		Wax. Lbs.	Honey. Lbs.						
25	26	27	28	29	30	31	32	33	34	35	36	37	38	39	40	41	42	43	44	45	46	47	48	49	50	51	52		
																											700		
																											800		
																											1000		
																											700		
																											600		
																											300		
	25-	5-	20		70			200																		200	650		
			20		20			100																			100	500	
			20					100																			100	500	
			30		25-			150																			150	750	
			40																								50	800	
	600		100		100			50																			500	1500	
	600		200		100			500			10																5000	10000	
			20		10			100			0																150	800	
		5-	10	10																	20						50	571	
	75-		25		20			200																			100	800	
			20					100																				75	570
	40		25		10			200			1																	150	800
			15-		20			150																				100	800
	20		20					200							1													150	600
			30					175																				75	600
			20					100																				100	500
	60		40					200																				200	800
			60					200																				150	600
	40		20					100																			100	100	700
	30		25-		20			100							1													100	800
	30		30		50			500																				800	1500
		5-	30		50			400																				200	800
			50		20			100																				100	700
			40		100			100																				100	700
	100		50		50			1000			15-				5-													500	2500
	40		50					250			10																	500	1800
			20		50			100			5-																	100	400
			30		40			200			8																	300	1300
	600		20					150			5-																	800	1500
			20		30			100			2																	750	800
			30		20			400			10																	200	1000
	600		25		20			400			5																	400	1000
			25-		20			200			10																	200	900
			20					200			1																	200	800
	2560	15-	1220	10	845			6375			80				1						20					100	1150	42400	

* This will include only such cheese as is made upon the farm. Milk sent to cheese factories will be regarded as milk sold off the farm.



SCHEDULE 3.—Productions of Agriculture in Washington Township, in the County of Delaware, in the

Post Office: Liberty - Mo

Name of Agent, Owner, or Manager.	ACRES OF LAND.			PRESENT CASH VALUE.		Total amount of wages paid during the year, including value of board.	LIVE STOCK, JUNE 1, 1870.								PRODUCE DURING THE YEAR.											
	Improved.	UNIMPROVED.		Of farm.	Of farming implements and machinery.		Dolls.	Dolls.	Horses.	Mules and Asses.	Milch Cows.	Working Oxen.	Other Cattle.	Sheep.	Swine.	Value of all live stock.	WHEAT.		Rye.	Indian Corn.	Oats.	Barley.	Buckwheat.	Rice.	Tobacco.	
		No.	Wood-land.														Other unimproved.	No.								No.
1	2	3	4	5	6	7	8	9	10	11	12	13	14	15	16	17	18	19	20	21	22	23	24			
1 Anderson Alf	160			8000	150		6	4	6	15	25	1200			80			1000	20							
2 McMillen James	240			9000	800		6	2	2	7	24	205	2000			20			5500	160						
3 Miller Moses	280			10000	200		12	1	4	2	12		114	2500			250		1000	150						
4 Fox Maunrod	40			2000	100		6		4		4	10	34	1500			75		750	100						
5 Ashwood Arthur	160			6400	100		17		2		6	20	45	2600			200		1500							
6 Leoy Abram	130			6800	150		6	3	6	2	7	30	50	1800			100		1250							
7 Brad Louis	40			2000	150		3	1	2	2	2	8	12	800					1000							
8 Bullard Tom	80			2500	100		2		2	2				300					1200							
9 Lewis Geo	20			1000	100		2		2		1	10	30	800					1000							
10 Kunkin Tom B	200			10000	100		3	1	1		4	25	40	1000					200	250						
11 Albright David	210			10000	200		4		6		8	13	85	2500			200	100	3000	100						
12 Norris John	80			2500	200		2		2		5	15	10	700			100		8000	200	40					
13 Leback John	25			1500	100		2		2		7	20	12	700			40		700							
14 Wells Joseph P	150			7500	100		2		3		3	12	30	400			150		1200	250						
15 Albright Elizabeth	340			14000	200		4		4		10	30	14	1100			200		1500	150						
16 Arnold Rebecca	120			6000	100		6	1	4		12		12	1200			100									
17 Albright Ellis	60			3000	200		3		3		10		16	1000			100									
18 Yates Peter	25			1200	100		2		2		8		30	700			40									
19 Lufford John	80			4000	100		4	1	8		4		40	1200			800									
20 Smith David	120			6000	100		5		4		6		30	1200												
21 Lewis John	120			6000	200		5	1	4		8		42	1200												
22 Smith John	80			4000	150		3		2		12		28	400												
23 Goss Arthur J	60			2400	150		2	1	8		7	20	17	600			100		750	40						
24 Albright Ellis	40			1600	100		2		2		2	10	12	700												
25 Chapman Leonard	40			2000	100		1		1		2	8	14	500												
26 Duffield Tom	120			6000	100		3	1	1		8	7	14	900												
27 Hallsman James	30			1500	100		2		1		1			400												
28 Lacey James	200			10000	100		2		3		1	10	10	700												
29 Mc Lew Sam	200			10000	100	300	5		3		6	20	20	1600												
30 Whitely Pleasant	40			2000	100		2		2		4	10	15	800												
31 Kennedy Emanuel	40			2000	100		3		2		6	20	17	900												
32 Lewis Tom	40			2000	100		2	1	2		8	30	14	800												
33 Spillman Robt	40			2000	100		1		4		10	18	23	700												
34 Arnold James	60			3000	100		4		2		5		25	1100												
35 Gray John W	80			4000	100		5		3		7		40	900												
36 Albright Geo M	200			10000	100		5	1	3		4		60	1400	100		200		240							
37 Pelly Tom	10			2000	100		3		2				10	400			50		1000	100						
38 Arnold Andrew	40			2000	100		2		2			10	24	500			60		1200							
39 Park Mary	50			2500	100		1		1		1		8	300			50		1000							
40 Moore James	40			2000	100		2		1		1		8	300			50		500							
	4160			18850	4950	300	150	13	106	10	203	396	1240	39600	100	2915	100	33550	1603							

Handwritten notes and corrections at the bottom of the page, including various symbols and numbers.

JAN 19 1870

SCHEDULE 3.—Productions of Agriculture in Washington Township, in the County of Way, in the

Post Office: Liberty Md

Name of Agent, Owner, or Manager.	ACRES OF LAND.			PRESENT CASH VALUE.		Total amount of wages paid during the year, including value of board.	LIVE STOCK, JUNE 1, 1870.								PRODUCE DURING THE YEAR.									
	Improved.	UNIMPROVED.		Of farm.	Of farming implements and machinery.		Horses.	Mules and Asses.	Milk Cows.	Working Oxen.	Other Cattle.	Sheep.	Swine.	Value of ALL live stock.	WHEAT.		Rye.	Indian Corn.	Oats.	Barley.	Buckwheat.	Rice.	Tobacco.	
		No.	Wood-land.												Other unimproved.	Dolls.								Dolls.
1	2	3	4	5	6	7	8	9	10	11	12	13	14	15	16	17	18	19	20	21	22	23	24	
1	Leavellus George	160			8000 200		2	1	2		2	6	4	700		20		1000	100					
2	Smith Geo	60			3000 200		2	1	1					8	400		40		800	100				
3	Geo Philip B	424			21700 200		5		3		4	11	35	1000		200		2000	400					
4	Thomas George	40			1600 100		7		12		12	25	25	1000		100		700	100					
5	Geo John W	434			21700 300		12	2	6		50	70	100	3000				4000	300					
6	Belley John J	40			1600 75		2	1	1		1			300		40		2000	800					
7	Mitchel David	144 96			5200 200		3		2		1		6	400				1000	100					
8	Ray Benj O	94			4000 200		2		3		3		18	500		40		12000	200					
9	Byrdson Leavelle	27			4000 100		4		3		4	14	26	600		40		1000	200					
10	Bushman Henry	40			1600 100		2		2			10	5	300				1200	500					
11	Simmons John	40			1600 100		2		1				3	200		60		1000	100					
12	Leavelle Benj	80			3000 100		3		3		3	10	12	900		100	40	1200	300					
13	Sealey Rubin	40			3500 100		4		2		7		26	1000				1000	200					
14	Jones John H	80			4000 100		6		2	2	6	14	15	1000		50		1000	200					
15	Paul Shelton A	200			8000 100		14	6	3		26	50	26	400		50		1600	200					
16	Geo John O	320			12000 100		9		5		20		20	2500				1600	200					
17	Hubbard Leonard	220			11000 200		8	1	2		2		35	900		100		1200	200					
18	Roberts Martin W	1550			47500 1000		12		2		280		60	7000		120		5000	800					
19	Hartfield Wm	40			2000 100		2		1		6		20	5000		40		1000						
20	Moody Wm	80			4000 100		3		2		2		6	500		100		1000	100					
21	Roberts Simon	120			6000 100		6		2		2		14	1000		70		1200	350					
22	Roberts Pleasant W	120			6000 100		2	2	2		5		26	700				1100	300					
23	Nathan Walter S	3450			112000 1000	2000	14	7	8	6	80	40	80	5000				5000	2000					
24	Wynn Charles	40			1600 100		2						30	500				2000						
25	Shepherd Jas W	400			16000 100		24	8	7		12	45	60	4400				8000	1600					
26	James Abner	160			2000 100		4		1		1		12	600				2500	500					
27	May Richard	160			4000 100		9		4	2	10	40	26	2000		100		1200	100					
28	May Elisha	400			2000 200		10		12	4	8	15	80	2700		200		1600	200					
29	Jaylor Wm	40			2000 100		3		3		5	20	18	700		100		700	100					
30	Hughes James D	40			2000 100		3	1	1		2	12	17	200		50		800	200					
31	Vermillion Benj J	20			1000 100			2	1				3	300				1000	100					
32	Moberly Allen B	40			2000 100		3		1					300		20		800	120					
33	Paw John W	20			800 80		2		2		2		2	400		50		600	50					
34	Millican Ellis	40			2000 100		2		4		10	20	20	700				800	100					
35	Prison David	40			2000 100		3		3		3		6	600		600		7500						
36	Tracy Geo B	240			8800 200		12		8		6	20	20	2500		150		1200	200					
37	Duncan Geo	187			6000 150		9		11		39	28	2000		195		2000	200						
38	Leaman Jas W	97			4500 100		3		1		1	11	27	1000		94		10000	200					
39	Roberson Cyrus W	80			4000 100		1	2	1		2		20	700		48		900	40					
40	Roberson Zachariah	100			5000 100		2	2	2		2		20	700		25		1000						

10029 96 399100 7525 2000 216 36 134 14 350 472 912 55500 2802 40 91000 11610

State of Md, enumerated by me on the 20th day of August, 1870.

Jas Huntington, Ass't Marshal.

YEAR ENDING JUNE 1, 1870.

Cotton.	Wool.	Pens and Beams.		POTATOES.		Orchard products.	Wine.	Produce of Market Gardens.	DAIRY PRODUCTS.			SEED.		Hops.	Hemp.	Flax.	Flax-seed.	Silk cocoons.	SUGAR.		BEES.		Forest products.	Value of Home Manufactures.	Value of animals slaughtered and additions to stock.	TOTAL VALUE.			
		Butter.	Cheese.*	Milk sold.	Hay.				Clover.	Grass.	Maple.	Cane.	Molasses.						Wax.	Honey.	Dolls.	Dolls.							
(450 lbs.)	Lbs.	Bush.	Bush.	Bush.	Dolls.	Gallons.	Dolls.	Lbs.	Lbs.	Gallons.	Tons.	Bush.	Bush.	Lbs.	Tons.	Lbs.	Bush.	Lbs.	Hds. (1,000 lbs.)	Gallons.	Lbs.	Lbs.	Dolls.	Dolls.	Dolls.	Dolls.			
25	26	27	28	29	30	31	32	33	34	35	36	37	38	39	40	41	42	43	44	45	46	47	48	49	50	51	52		
			25		20			100																		100	700	1	
			30		40			200																			150	200	2
			20		60			300																			200	800	3
			40		30			200																			100	1200	4
			20		50			400																			400	1200	5
	20		15					100																			100	600	6
			10					100																			100	500	7
	30		15					100																			100	600	8
			20		20			200			2																200	700	9
	50		20					300																			300	1000	10
			20					100																			100	300	11
	40		20		50			200																			200	800	12
	80		25		50			200																			200	800	13
	50		20		50			200			5			2													400	2000	14
			40					100						4													150	800	15
	80		40					200																			100	600	16
	60		40					200																			100	600	17
			40					100																			50	500	18
			40					200																			100	200	19
	20		40					200														20					100	600	20
	60		40					200			4																800	800	21
			40	80	100			200			6																400	1500	22
			60	15	100			200			8																800	1200	23
	60		40	30	100			200			6																300	1200	24
	20		20		60			200			12																200	1300	25
	20		15		80			300			7																200	1200	26
	20		20	10	100			200			7																400	1500	27
			10		40			100																			400	600	28
			20		100			200																			200	800	29
			20		40			100																			100	600	30
			20	10	50			100			5																100	800	31
			20					100																			100	600	32
	5		20	10				400																			50	300	33
	150		20					100																			20	500	34
			40		80			200			8																20	1100	35
			20					100																			50	200	36
			40					100																			60	700	37
			30					100																			75	500	38
			10					100			2																100	800	39
			20		50			100			4																200	1000	40
	750		1075		95			600			75				6												635	33700	

* This will include only such cheese as is made upon the farm. Milk sent to cheese factories will be regarded as milk sold off the farm.

JAN 19 1871

SCHEDULE 3.—Productions of Agriculture in Muskeyton Township, in the County of Delaware, in the

Post Office: Delaware

Name of Agent, Owner, or Manager.	ACRES OF LAND.			PRESENT CASH VALUE.			LIVE STOCK, JUNE 1, 1870.								PRODUCE DURING THE								
	Improved.	UNIMPROVED.		Of farm.	Of farming implements and machinery.	Total amount of wages paid during the year, including value of board.	Horses.	Mules and Asses.	Milk Cows.	Working Oxen.	Other Cattle.	Sheep.	Swine.	Value of All Live Stock.	WHEAT.		Eye.	Indian Corn.	Oats.	Barley.	Buckwheat.	Rice.	Tobacco.
		No.	Wood-land.												Other unimproved.	Dolls.							
1	2	3	4	5	6	7	8	9	10	11	12	13	14	15	16	17	18	19	20	21	22	23	24
1. <u>Bynum John</u>	40			1600	50		2	2					300		50		800	50					
2. <u>Deary John</u>	40			1600	50		2	1	2			10	300		50		750	60					
3. <u>Herr Arthur</u>	250			12000	200		7	4	20	45		30	500		500		2500	200					
4. <u>Brony Gilbert</u>	40			1600	100		2	2				10	400		40		1000	50					
5. <u>Pipper John J</u>	75			3500	100		6	4	3	12	30	1000					1500	100					
6. <u>Daugherty Wm R</u>	75			3500	100		6	2	4	14	30	1000					1500	100					
7. <u>McKee Thomas</u>	160			8000	100		4	1	2		6	30	30	1700		100		1500	100				
8. <u>Brockman Garrah</u>	49			2000	100		4			1	17	22	800		70		1000						
9. <u>Brockman Wm</u>	160			8000	100		5	2	3		5	50	22	1000		100		1500					
10. <u>Brogan Jacob G</u>	150			8500	100		6	1	2		2	1	50	1000		180		2000					
11. <u>Stumpson John D</u>	80			4000	100		3	2		2		5	600		100		1200	200					
12. <u>Foreman John</u>	10			500	100		1					5	100		15		600						200
13. <u>Morris Sidney W</u>	146			6000	100		3	1	4		8	80	40	1400		150		1800	100				
14. <u>McLaughlin Jacob</u>	320			15000	200		3		2		4		24	700		200		3000	75				
15. <u>Thomas Augustus W</u>	150			7000	100		2	1	2		2		24	700		100		2000	100				
16. <u>Blake Big B</u>	40			2000	100		2		2		2		10	500		100		600					
17. <u>Leurey John</u>	20			1000	50		2		2		2		12	500		75		700					200
18. <u>Pullon Thomas J</u>	50			2500	100		2		1		1	74	14	500				1350					
19. <u>Lucy John Isaac D</u>	40			2000	100		2		1		1		10	300									
20. <u>Porter Thomas</u>	160			8000	100		5	2	3	2	7	12	20	1700									
21. <u>Louy Elles</u>	40			2000	50		2		2		2		5	500									
22. <u>Lucy John Leonard</u>	40			2000	50		2		3		1		4	300									
23. <u>Green Garrah</u>	20			1000	50		1		1		7		8	300									
24. <u>Dyler John B</u>	40			2000	100		1	1					10	200				750					
25. <u>Bynum Wm</u>	160			8000	200		3	2	2		10	14	24	900		200		2000	150				
26. <u>Senior Justh</u>	20			1000	50		1	2	1		2		7	500		100		1000	40				
27. <u>Wardner Robert W</u>	20			1000	50		1	1		1	1		5	400									
28. <u>Whitton Hudson</u>	50			2500	100		5	2	3		2	8	20	1200									
29. <u>Whitson Bradford</u>	50			2500	100		3		2		2	9	20	900									
30. <u>Whitson Thomas</u>	50			2500	100		2		2		4		20	500									
31. <u>Whitson Alexander</u>	50			2500	100		2		1	2		7	20	500									
32. <u>Green Wm</u>	12			600	50		3	1					3	300				600					300
33. <u>Kullius John</u>	12			600	50		2		1		1		5	300									
34. <u>Leuder Big B</u>	80			4000	100		2		1		1		15	400		40		1000	100				
35. <u>Herr Maryann D</u>	100			5000	100		3		1		1	16	13	500		80	100	1200					
36. <u>Nelson John</u>	50			2500	200		20	2	7		40		100	4000		350	300	3000					
37. <u>Nelson Harrison</u>	220			10000	200		7		4		20	40	50	2000		250		3000	200				
38. <u>Nelson Wm P</u>	160			8000	200		1		1		1	12	12	1200		75	100	1200	100				
39. <u>Hicks Morley</u>	50			4000	100		4		3		5	12	20	1200		60		1000	100				
40. <u>Levinsky Charles</u>	40			2000	100		2		1		1		12	500		40		2000	100				
	3869			165500	4100		140	19	49	5	166	415	476	32500		3570	1500	44750	1925				400

State of Mo, enumerated by me on the 23rd day of August, 1870.

R. J. H. ..., Ass't Marshal.

YEAR ENDING JUNE 1, 1870.

Cotton.	Wool.	Peas and Beans.	POTATOES.		Orchard products.	Wine.	Produce of Market Gardens.	DAIRY PRODUCTS.			SEED.			Hops.	Hemp.	Flax.	Flax-seed.	Silk cocoons.	SUGAR.			BEES.		Forest products.	Value of Home Manufactures.	Value of animals slaughtered or sold for slaughter.	Estimated value of all farm production, including bedding, additions to stock.	
			Bales (50 lbs.)	Lbs.				Dash.	Bush.	Bush.	Dolls.	Gallons.	Dolls.						Lbs.	Lbs.	Gallons.	Tons.	Bush.					Bush.
25	26	27	28	29	30	31	32	33	34	35	36	37	38	39	40	41	42	43	44	45	46	47	48	49	50	51	52	
			20					150																		100	500	1
			10	10				100																		100	500	2
	100		20		500			400																		500	3000	3
	20		20					100																		100	500	4
	50		20		100			100																		150	700	5
	60		40		100			100																		150	700	6
	160		30	10	150			200			7														50	200	1400	7
	50		30	20	50			200																	50	100	800	8
	200		40	10	100			300																	60	100	900	9
			20		100			200																		100	1000	10
			30		50			200																		100	700	11
		20	60	20			200																			50	500	12
																											700	13
																											800	14
																											1000	15
																											400	16
																											900	17
	50		30					100			2														100	300	18	
																										500	500	19
																										500	500	20
																										600	600	21
																										800	800	22
																										600	600	23
																										700	700	24
	60		30		500			200																	400	2000	25	
																										700	700	26
																										700	700	27
																										700	700	28
																										800	800	29
																										800	800	30
																										800	800	31
																										900	900	32
			20		30			100			2														200	700	34	
																										900	900	35
																										700	700	36
																										700	700	37
																										1200	1200	38
																										1000	1000	39
																										700	700	40
150	20	420	40	1600			200	2400			11														160	2450	33900	

* This will include only such cheese as is made upon the farm. Milk sent to cheese factories will be regarded as milk sold off the farm.

JAN 19 187

SCHEDULE 3.—Productions of Agriculture in Washington Township, in the County of Way, in the

Post Office: Liberty Mo

Name of Agent, Owner, or Manager.	ACRES OF LAND.			PRESENT CASH VALUE.		Total amount of wages paid to hands, including value of board.	LIVE STOCK, JUNE 1, 1870.								PRODUCE DURING THE YEAR.								
	Improved.	UNIMPROVED.		Of farm.	Of farming implements and machinery.		Horses.	Males and Asses.	Milk Cows.	Working Oxen.	Other Cattle.	Sheep.	Swine.	Value of All Live Stock.	WHEAT.		Rye.	Indian Corn.	Oats.	Barley.	Buckwheat.	Rice.	Tobacco.
		No.	Wood-land.												Other unimproved.	Dolls.							
1	2	3	4	5	6	7	8	9	10	11	12	13	14	15	16	17	18	19	20	21	22	23	24
1. <u>Severy James D</u>	40			2000	100		8	2				5	400				400	100					
2. <u>Rabert James W</u>	152			6000	100		8	4			4	21	20	1800		215		1200	100				
3. <u>Rabert Alex W</u>	40			2000	100		6	2			2	20	20	1600				1000					
4. <u>Rabert Wm W</u>	40			2000	100		8	2			2	20	20	1200				1000					
5. <u>Leck Richard</u>	240			11000	100		3	1					3	400		150		7500					
6. <u>Mulch Jas</u>	200			10000	100		5	1	3	2	6	60	45	2000		140		1000					
7. <u>Wm Edwin Gilbert</u>	400			20000	100	300	10	2	3		6	12	20	4000		500		3000					
8. <u>Stephus Troy</u>	450			22000	100	300	10		6		5	16	20	4000		600		2500					
9. <u>Mary Wm</u>	65			3000	100		3	2			3	50	40	1200		300		2500	100				
10. <u>Lufford Wm B</u>	240			12000	100		9	3			3		28	1000				2000	200				
11. <u>Lufford Richard Jr</u>	40			2000	100		2	2			6		20	700		70		1000					
12. <u>Samuel Gilling</u>	116			5000	100		4	2			3		18	900		150		1000	100				
13. <u>Almon James W</u>	30			1500	100		2						17	300		18		1200	100				
14. <u>Halst John</u>	10			500	50		3	2			2		1	400		20		1000	28				
15. <u>Halst John H</u>	20			1000	75		2	2					10	600		50		750	100				
16. <u>Alton David</u>	220			11000	150	500	5		5		2	30	100	2000		500		1500	500				
17. <u>Moberly Alf</u>	220			10000	100		4		3		5		15	800				3500	200				
18. <u>Shuster Robt</u>	312			15000	200	300	8	4	8		4	25	150	4000		217	100	2500	200				
19. <u>Campbell Missy</u>	20			1000	100		2		2		3			300				1000	80				
20. <u>Godwin Robt</u>	80			4000	100		8	3	2			10	25	1500		140		1200	100				
21. <u>Easton Geo W</u>	200			10000	100		5	1	3		5	30	30	1400		70		2000	100				
22. <u>Leary Jesse</u>	103			5000	100		4	2	4	2	3	30	40	1800		180		1200	200				
23. <u>Campbell Wm</u>	80			4000	100		2		2		3	10	20	500		100		1000	100				
24. <u>Campbell Abah</u>	80			4000	100		2		2			20	20	500		100		1000	100				
25. <u>Shouse Jacob</u>	160			8000	100		4	3	3			40	40	1600		67		1800	100				
26. <u>Severy Margaret</u>	80			4000	100		6		2		5	20	20	1000		80		1000	100				
27. <u>Dayley Joseph D</u>	68			3500	100		9		4		2	20	26	1500		70		1000	60				
28. <u>Dayley James</u>	300			15000	100		7	5	3		4	50	30	2500		100		1000	100				
29. <u>Dayley John</u>	97			5000	100		5	3	2		7		2	1000		50		1000	200				
30. <u>Krasch John</u>	60			3000	100		4	1	4		2	30	15	1000		30		750	100				
31. <u>Dayley Absalom</u>	40			2000	100		7		3		4	7	40	1600				1500	100				
32. <u>Krasch Wm</u>	250			12000	100		2	3	3		4	30	40	1200		448		2000	400				
33. <u>Schreffel John</u>	70			3500	100		4	1	2		5	10	15	700		50		500	100				
34. <u>Levinson David</u>	70			3500	100		1		2		2		10	600		50		500	100				
35. <u>Jackson Geo</u>	47			2500	100		2		2		2			300		500		750	100				
36. <u>Harrow Jas</u>	80			4000	100		2	1	1		2		5	300		500		300	100				
37. <u>Brown Tho</u>	40			2000	100		2		1		2		1	250		100		600	100				
38. <u>Crosby John</u>	500			25000	200		7		3			14	14	1200		150		8000	1000				
39. <u>Archibald Henry H</u>	160			8000	100		3		4		6	27	23	1200		100		900	100				
40. <u>Alton John</u>	150			7000	100		13		2		4	40		1700		18		2000	100				
TOTAL	6312			443100	4195	1400	191	30	105	4	145	628	1328	51450		5648	100	65150	5255				

State of Mo, enumerated by me on the 25th day of August, 1870.

Jos. Huntington, Ass't Marshal.

YEAR ENDING JUNE 1, 1870.

Cotton. Bales (50 lbs.)	Wool. Lbs.	Pens and Beans. Bush.	POTATOES.		Orchard products. Dolls.	Wine. Gallons.	Produce of Market Gardens. Dolls.	DAIRY PRODUCTS.			Hay. Tons.	SEED.		Hops. Lbs.	Hemp. Tons.	Flax. Lbs.	Flax seed. Bush.	Silk cocoons. Lbs.	SUGAR.		Molasses. Gallons.	BEES.		Forest products. Dolls.	Value of Home Manufactures. Dolls.	Value of animals slaughtered or sold for slaughter. Dolls.	TOTAL VALUE.			
			Irish. Bush.	Sweet. Bush.				Butter. Lbs.	Cheese.* Lbs.	Milk sold. Gallons.		Clover. Bush.	Grass. Bush.						Maple. Lbs.	Cane. Hhds. (1,000 lbs.)		Wax. Lbs.	Honey. Lbs.				Dolls.			
25	26	27	28	29	30	31	32	33	34	35	36	37	38	39	40	41	42	43	44	45	46	47	48	49	50	51	52			
																											600	1		
																												4000	2	
																												600	3	
																												600	4	
																												800	5	
																												1000	6	
																												1200	7	
																												800	8	
																												700	9	
																												900	10	
																												1000	11	
																												1200	12	
																												600	13	
																												800	14	
																												800	15	
																												1000	16	
	100		40		100			400																			2000	35000	17	
			40		80			200																			100	1200	18	
																												800	19	
																												900	20	
																												1200	21	
																												700	22	
																												900	23	
																												900	24	
																												1000	25	
																												800	26	
																												800	27	
																												800	28	
																												800	29	
																												1200	30	
																												700	31	
																												1000	32	
																												1800	33	
																												700	34	
																												800	35	
																												900	36	
																												1000	37	
																												1000	38	
																												800	39	
																												700	40	
	100		80		150			600																			2100	2000	59000	78100

* This will include only such cheese as is made upon the farm. Milk sent to cheese factories will be regarded as milk sold off the farm.

9 9 9 d

JAN 19 1870

SCHEDULE 3.—Productions of Agriculture in Washington Township, in the County of Delaw

Post Office: Liberty 7200

Name of Agent, Owner, or Manager.	ACRES OF LAND.			PRESENT CASH VALUE.		Total amount of wages paid during the year, including value of board.	LIVE STOCK, JUNE 1, 1870.								PRODUCE DURING THE YEAR.												
	Improved.	UNIMPROVED.		Of farm.	Of farming implements and machinery.		Horses.	Mules and Asses.	Milch Cows.	Working Oxen.	Other Cattle.	Sheep.	Swine.	Value of ALL live stock.	WHEAT.		Eye.	Indian Corn.	Oats.	Barley.	Buckwheat.	Rice.	Tobacco.				
		No.	Wood-land.												Other unimproved.	Dolls.								Dolls.	No.	No.	No.
1	2	3	4	5	6	7	8	9	10	11	12	13	14	15	16	17	18	19	20	21	22	23	24				
Samuels Ralph	80			4000	100			2	3		3	22	9	300		150		450									
Chambers Harrison	100			3000	100			4	2	2		10	20	20	900		100		1700	100							
Chambers Henry O	100			5000	100			2	1	2		12	30	20	900		100		1400	100							
Spencer John	100			2000	100			5	4	3		6	25	20	1100		100		900	100							
Williams Wm P	200			10000	100			1	10	2		3		12	1400		50		800	125							
Fuller Alfred	40			2000	100				2	3		4	10	35	800		40		900	100							
Sumner Samuel	160			5000	100			3		1		4		13	600		25		1000	100							
Miller Jacob	40			2000	100			6		3				12	1000		70		700	100							
Dayless Andrew	26			1000	100			2		1		1			250		50		500	50							
Samuels Nathan	25			1000	100			2		1		1			250		50		300	50							
Sumner Wm	200			10000	100			4		2				14	400		60		1200	100							
Furrow Henry	40			2000	100			4		2				12	400		40		500	50							
Miller Frederick	160			8000	100			2		1				15	300		50		1200	500							
Preston Franklin	28			1000	100			2		1				6	300		30		1200								
Kear Porter S	25			1200	100			3	3	3		3	40	15	1100		50		1000	200							
Samuels Charles	20			1000	50			2		1		1		5	300		20		300	100							
Baylis Blueford W	40			2000	100			2		3		4	8	14	600		50		700	100							
Dayley Stanley W	40			2000	100			1				1	5	20	300		20		300	50							
Dayley Lewis S	160			8000	100			4	2	2		2	16	40	1400		100		2000								
Sellers John	40			2000	100			2		2		2	20	20	700		100		1000								
Mays Elisha	80			4000	100			2		2		2	40	40	900		200		1400								
Dayley Joseph	40			2000	100			2		2		2	20	40	600		50		1000								
Dayley Wm	40			2000	200			2		2		2	10	30	600		50		1000								
Miller N David	160			8000	100			3	2	5		2		20	1100		50		1500	500							
Harrish John D	220			6000	100			6		2		1	30	20	800		30		1200	300							
Hastaway Alexander B	80			4000	100			3		2				40	700				800	200							
Sumner Henry Co	160			8000	100			6		4		10		12	1000				2500								
Ellsboro Rufus	120			6000	100				2	3		3			400				2500	500							
Wharton Porter	770			35000	200			4	10	5		44		150	5000		64	1000	6500	300							
Higgins Hanson	80			4000	100			6		2		3	7	16	900				1000	400							
Buffalo Walter	64			3000	100			6		1		7		18	800				700								
Turner James	15			750	50			2							200				500	50							
Davis Melbourn	160			8000	100			5		2		2	20	13	900		40		2000	100							
Sumner James	120			6000	700				2	2		4	20	20	800				1200	100							
Harrison John S	400			20000	100			7	5	2		40		55	5500				3000	600							
Ford Wm	80			4000	100			6		3		7	20	6	1200				1500								
Stephens Elijah	80			4000	100			2		2		2	30	8	400				1000	150							
Wagner Jackson	294			15000	200			13	1	3		39	36	40	2500		225	50	1000	500							
Sumner Geo W	80			4000	100			7	3	3		3	8	18	180		70		1200	30							
Sumner John	60			3000	100			7	2	1		2	15	15	1500		20		1200	40							
	4582			22450	4500			140	53	86		250	423	843	37460		2081	1050	5090	5795							

State of Nev, enumerated by me on the 25th day of August, 1870.

Geo. H. Huntington, Ass't Marshal.

YEAR ENDING JUNE 1, 1870.

	YEAR ENDING JUNE 1, 1870.																									TOTAL VALUE. Dolls.					
	Cotton. Bales (50 lbs.)	Wool. Lbs.	Peas and Beans. Bush.	POTATOES. Irish. Sweet.		Orchard products. Dolls.	Wine. Gallons.	Produce of Market Gardens. Dolls.	DAIRY PRODUCTS. Butter. Cheese.* Milk sold.			Hay. Tons.	SEED. Clover. Grass.		Hops. Lbs.	Hemp. Tons.	Flax. Lbs.	Flax seed. Bush.	Silk cocoons. Lbs.	SUGAR. Maple. Cane. Molasses.			BEES. Wax. Honey.		Forest products. Dolls.		Value of Home Manufactures. Dolls.	Value of animals slaughtered or sold for slaughter. Dolls.	Estimated value of all farm produc- tion, including bet- terments and addi- tions to stock. Dolls.		
	25	26	27	28	29	30	31	32	33	34	35	36	37	38	39	40	41	42	43	44	45	46	47	48	49	50	51	52			
1																												800	1		
2																													900	2	
3																													900	3	
4																													900	4	
5												0																	1000	5	
6																													600	6	
7																													700	7	
8																													700	8	
9																													1200	9	
10																													900	10	
11																													700	11	
12																													800	12	
13																													900	13	
14																													700	14	
15																													600	15	
16																													500	16	
17																													600	17	
18																													900	18	
19		20		20		100			200																		50	300	1500	19	
20																													1200	20	
21																													800	21	
22																													6	1400	22
23																													700	23	
24																													3000	24	
25																													500	25	
26																													400	26	
27																													1000	27	
28																													900	28	
29				40		100			300			100															1800	3500	1800	3500	29
30																													1200	30	
31																													800	31	
32																													700	32	
33																													600	33	
34																													800	34	
35																													900	35	
36																													600	36	
37																													800	37	
38												30																	1500	38	
39																													700	39	
40																													600	40	
	20		60			200			500			43																	50	1800	38100

* This will include only such cheese as is made upon the farm. Milk sent to cheese factories will be regarded as milk sold off the farm.

State of Ms, enumerated by me on the 26th day of August, 1870.
Jas. Huntington, Ass't Marshal.

YEAR ENDING JUNE 1, 1870.

Cotton.	Wool.	Peas and Beans.	POTATOES.		Orchard products.	Wine.	Produce of Market Gardens.	DAIRY PRODUCTS.			Hay.	SEED.		Hops.	Hemp.	Flax.	Flax-seed.	Silk cocoons.	SUGAR.			BEES.		Forest products.	Value of Home Manufactures.	Value of animals slaughtered or sold for slaughter.	TOTAL VALUE.			
			Bales (150 lbs.)	Lbs.				Dash.	Bush.	Bush.		Dolls.	Gallons.						Dolls.	Lbs.	Lbs.	Gallons.	Dolls.					Lbs.	Lbs.	Dolls.
25	26	27	28	29	30	31	32	33	34	35	36	37	38	39	40	41	42	43	44	45	46	47	48	49	50	51	52			
	80							200																			1200	1		
	80							300																				2000	2	
	40							300																				2000	3	
	30							100																				1200	4	
	20							100																				1500	5	
								100																				1500	6	
								100																				1000	7	
	80							300																				1800	8	
																												1800	9	
	100							300																				3000	10	
	40							200																				800	11	
								200																				1000	12	
	20							200																				800	13	
	20							200																				1000	14	
	20							200																				1000	15	
								200																				1000	16	
	60							200																				1400	17	
	40							200																				1700	18	
	80							200																				800	19	
	100							200																				1500	20	
																														21
																														22
																														23
																														24
																														25
																														26
																														27
																														28
																														29
																														30
																														31
																														32
																														33
																														34
																														35
																														36
																														37
																														38
																														39
																														40
	800							800																				28500		

* This will include only such cheese as is made upon the farm. Milk sent to cheese factories will be regarded as milk sold off the farm.